





PRESIDENT

Bill Baarini

At the end of a successful 2012 WRFL football season, I am pleased to report that football in the Western Region is in good shape and that the League is well positioned to meet the challenges ahead. With all of the key tasks set in the 2010 Strategic Plan now completed, the League has established a sound administrative base with the capacity to properly service its member clubs and to guide the expansion of club and team numbers in the years ahead.

Perhaps the most significant achievement of the past three years under the current Board was completed this year. A major review of the League's rules and governance culminated in June 2012 with the unanimous adoption of a new Statement of Rules, replacing the former Constitution and Rules. The new rules not only resolved the conflicts and omissions inherent in the previous documents, but most importantly clearly defined the role of an independent Board in the League's governance structure. A thorough review of the League's By-laws is now in progress under the guidance of the Rules Review Sub-Committee, chaired by Mick Psaila. The revised By-laws will be in place in time for the 2013 football season.

My thanks to Mick Psaila and all of those who have served on the Rules Review Sub Committee over the past twelve months, undertaking this important work on behalf of all member clubs.

The Western Region of Melbourne is currently the fastest-growing population base in Australia. The 2010 Strategic Plan recognised the opportunities presented by that growth and articulated strategies to leverage the expanding population to increase football participation across the region. The first signs of success of those strategies are now evident, with two newly-formed clubs admitted to membership of the WRFL for the 2013 season.

AFL Victoria has also recognised the opportunities presented by the growing population of both the western and northern regions of Melbourne. The AFL Victoria Western and North West Region Future Directions Project was instigated during the 2012 season, aimed to "provide recommendations regarding the best structure for football competitions in these regions that will:

- 1. Support sustainable Clubs
- 2. Focus on increasing participation at all levels
- 3. Maximise the future growth potential within the area"

AFL Victoria has appointed a Project Officer as a full-time resource for the review, working with the WRFL and other leagues across the region. The WRFL

Board is cooperating in the review process and we look forward to the project outcomes, particularly those with potential to increase resources to football in our region.

WRFL/Western Jets players again featured prominently in the recent AFL National Draft with Spencer White (Spotswood FC) at pick No. 25 to St Kilda; Lachlan Hunter (Williamstown Jnr FC) at pick No. 49 to Western Bulldogs; and Majak Daw (Wyndhamvale FC) upgraded by North Melbourne from its rookie list. We wish those players every success for their future football careers and will follow their progress with both pride and interest.

Of course, very few of those who start their football journeys at community level will be fortunate enough to forge a career at AFL level. The WRFL provides the opportunity for more than 6,000 junior and senior players to enjoy their own levels of achievement and fulfilment in a team-sport environment. We are equally proud of the achievements of each and every one of the players and umpires, both male and female, who represent our clubs and their League at both junior and senior levels throughout the football season.

In junior ranks, a total of seven representative teams were selected in 2012 to compete in WRFL colours as part of a comprehensive Junior Interleague program. Congratulations to all of those who were selected as interleague representatives, and thank you to all of the coaches, team managers, trainers, assistants and parents who contributed to the success of the program.

The junior football season culminated with a total of fifteen Grand Finals across the age-groups and grades. The post-season junior presentation function was a sell-out at Wyndham Cultural Centre, reflecting the pride and enjoyment experienced by players, club officials, families and friends alike.

At senior level, Altona Football Club won its first ever Division 1 Grand Final, defeating perennial finalists Spotswood in a cliff-hanger by a single point. The game was a fine example of skill, courage and sportsmanship – a fitting testament to the image and standard of WRFL football.

In Division 2, Yarraville-Seddon Eagles held off a brave Parkside to triumph in another high-standard Grand Final. The Eagles will return to Division 1 in 2013, following four years of rebuilding in Division 2.

Congratulations to all teams that competed in the 21 Grand Finals, junior and senior, in season 2012; and particularly to those who enjoyed the ultimate success of winning a premiership cup.



The task of staging the WRFL finals series becomes more complex as our competition expands. This year, a total of 112 finals games were played over a seven week period in August/September at five venues across the region. We are grateful to Wyndham and Hobsons Bay Councils and to Westbourne Grammar School for their assistance and cooperation in providing the venues used for our finals. Unfortunately, there are insufficient event venues across the western region to meet our growing needs. The Board and administration will need to address the venue shortage with local and state government authorities as a matter of urgency.

The Western Region Football League has established strong relationships with a range of organisations across the region. In addition to the five local government Councils (Maribyrnong, Hobsons Bay, Brimbank, Wyndham and Melton), we enjoy the strong and growing support of a wide range of sponsors, including the Western Bulldogs Football Club, Werribee Football Club and the Williamstown Football Club. We have also committed to supporting the work of the EJ Whitten Foundation as our ongoing community partner.

Our valued sponsors are listed and acknowledged elsewhere in this report. I extend our thanks and gratitude to all of the sponsoring partners who have supported the League financially in 2012. We could not exist without the support of those sponsors and I encourage all associated with the WRFL to reciprocate support to those businesses wherever possible.

The links between football bodies in the west are strong across AFL, VFL and community levels. We are grateful for the continuing support of the Western Bulldogs, Werribee and Williamstown Football Clubs, all of whom support the WRFL financially and in the delivery of football programs. We look forward to further strengthening those relationships to underpin the continued growth of football in Melbourne's west.


Our fund-raising support for the EJ Whitten Foundation in 2012 resulted in presentation to the foundation of a cheque for \$10,000 in October. The foundation directs its funding to promotion of important men's health messages and to research into the treatment of testicular cancer. The WRFL is proud to be associated with the EJ Whitten Foundation, particularly given the status of the football legacy of Ted Whitten Snr and his origin in the FDFL/WRFL at Braybrook Football Club. Plans are already afoot to increase our support for the foundation in the years ahead.

Thanks to League's small but able band of staff, led by CEO Bob Tregear, who have worked so hard throughout the past year to deliver the outcomes set by the Board.

Thanks also to my fellow Board members who have all taken seriously their responsibilities to provide sound, responsible and independent governance of the affairs of the League. Treasurer Dominic Drenen and directors Mick Psaila and Terry McGarity have all nominated for re-election at the forthcoming Annual General Meeting and will be declared elected, unopposed. I congratulate them and thank them for their ongoing commitments.

Finally, thank you to all of the club officials, parents and supporters who have contributed to the work and success of the WRFL in season 2012. I wish you all best wishes for the festive season and look forward to working with you again in season 2013.

Bill Baarini President





CHIEF EXECUTIVE OFFICER

Bob Tregear

The 2012 football season was one of significant achievements, despite the many challenges presented in a difficult social and economic environment. The value of a sound strategic planning and management process was vindicated by the achievement of virtually all of the targeted outcomes set out in the League's 2010 three-year Strategic Plan. On the playing field, outstanding finals series at both senior and junior levels; continued growth in junior team numbers; the introduction of Under 12 Girls and Youth Girls competitions; and further advances in umpiring standards and numbers were some of the stand-out results.

The Strategic Plan target of 300 umpires by July 2013 was achieved a full year ahead of schedule, with 307 active umpires on the books at the end of the 2012 season. In just three short years, umpire numbers have grown from a critically low base of 126 in March 2010, driven largely by a successful academy program overseen by Mark Westgarth and Terry O'Donnell.

While nearly 60% of our umpires are under the age of 18 years, umpiring standards have also shown marked improvement under the guidance of Umpires Manger Shane Carland. Shane took-on the role in difficult circumstances at the start of the 2010 football season and has overseen a renaissance in WRFL umpiring. He announced his retirement from the position on the eve of the 2012 finals series, leaving a legacy not only of growth in numbers and improved standards, but also of harmony and goodwill amongst the umpiring group. Thanks to Shane for a job well done – it is hoped that he will be able to maintain some level of involvement in the ongoing development of WRFL umpires.

The challenge of capitalising on the achievements in umpiring and of further improving standards and professionalism will be in the hands of recently appointed Director of Umpiring Mark Westgarth. Mark is a former VFL/AFL senior field umpire and professional teacher who has managed our successful umpiring academy at MacKillop College Werribee over the past four years. While further growth in umpire numbers will be a constant challenge, Mark's primary focus will be on developing the skills and performance levels of umpires.

Another of the key deliverables of the 2010 Strategic Plan was to "develop and implement strategies to minimise operating costs to clubs". Historically, the long-established practice was to increase club affiliation fees each year, at least in line with CPI increases. Affiliation fees were last increased in 2010 (by 5%). In 2011, affiliation fees were not increased and in 2012 were decreased by 10%, representing a combined saving of more than \$22,000 to WRFL clubs. A further saving to clubs of \$24,000 was achieved by reducing the compulsory insurance premiums charged to clubs in 2012.

Affiliation fees are the only costs charged to clubs and retained by the League to subsidise its operating expenses. Success in recent years in increasing non-club revenue sources, particularly from sponsorship and finals, has enabled the reduction in costs to clubs. Despite recording a small operating loss to the League for the 2011-12 financial year, it is intended that further savings will be passed to clubs next year as the League absorbs an increase in insurance premiums of more than \$16,000 without increasing costs to clubs. The League's budget for 2012-13 has been framed with no increase in club affiliation fees.

While disappointing, the 2011-12 operating loss of \$23,190 represented just 1.3% of a total turnover in excess of \$1.74 million. Some of the key reasons for the unbudgeted loss included reduced interest earnings due to low market interest rates; costs associated with administration and payroll systems for the increased umpire numbers; and a small shortfall in the budgeted income from sponsorship. The lack of support by some clubs for merchandise purchase through the League's properties division was also a contributing factor.



Bob Tregear and Michael Fitzgerald with the league's annual donation to the EJ Whitten

Optimum competition structures and a desire for more even competitions, particularly at senior levels, was a continuing focus during the 2012 season.

Senior club presidents and coaches participated in a series of forums throughout 2011 and 2012, aimed to identify the issues affecting competition balance and possible remedies for the differences in competitive standards between teams at the top and bottom of respective grades. While it was agreed by consensus that the cut-off age for the Under 18 competition should be reduced (by 6 months for the 2013 season and possibly a further 6 months commencing in 2014), it was concluded that the only meaningful improvement in competition structure at senior level would be a move to 3 divisions. It will therefore be a key priority moving forward to develop/attract additional senior-grade clubs to facilitate that aim. At least 24 or 25 senior clubs will be required to support a 3 division competition structure. In that context, the decision of Coburg Districts Football Club to transfer to the Essendon Districts Football League for the 2013 season was disappointing.

Coburg Districts Football Club transferred from EDFL to the then FDFL in 1988 when the club was unable to satisfy the junior team membership criteria imposed on EDFL clubs. For the following 24 years, Coburg Districts FC competed in Division 2 of the FDFL/WRFL, for most of that time with senior teams only. The club was an active participant in the affairs of the League and club President Allan Chandler was awarded WRFL life membership in 2006. However, with the prospect of developing a local junior base, the club has determined to return to the EDFL in 2013. While disappointed to lose any club, we wish Coburg Districts FC every success for the future and thank them for their contribution to the WRFL over the past 24 years.

The loss of Coburg Districts FC is more than compensated by the recent admission of two new clubs – Manor Lakes FC and Sanctuary Lakes FC. Initially planning to commence with junior teams only and to eventually grow to senior ranks, both clubs have received overwhelming response for the immediate provision of both junior and senior teams in their 2013 debut year. While yet to stand the test of market forces, it seems likely that both will compete in 2013 at senior level in division 2, possibly with Under 18s as well as Senior and Reserves teams; and with multiple junior teams on Sundays. We welcome both new clubs and wish them well for long and rewarding futures as part of the WRFL family.

The emergence of new clubs in the Wyndham local government area is neither surprising nor unplanned. As the heartland of the fastest-developing population base in Australia, Wyndham City Council has worked with property developers to



The Western Region Football League office team for Season 2012

provide state-of-the-art football facilities in all of its new growth areas. Council staff have worked with residents of the new communities, WRFL and AFL Victoria staff to initiate the development of new football clubs to use those facilities. With further major developments already underway in North and South Tarneit, Truganina and Williams Landing; and the recently announced Werribee East precinct alone planned for a further 17,000 residents, WRFL can plan with confidence for several more new clubs in coming years.

The League's capacity to capitalise on the opportunities presented in new growth areas is another product of the 2010 strategic planning process. The Strategic Plan identified strategies to foster new clubs, as well as to assist existing clubs. The decision by the League in the same year to fund the employment of a full-time Club Development Officer has enabled those development strategies to be implemented as the opportunities have arisen. Football Operations and Club Development Officer Tim Shellcot has worked closely with Wyndham Council staff and local community representatives to establish the new clubs. The assistance of AFL Victoria Project Officer Darryl Collings is also gratefully acknowledged.

Thank you to all of the individuals and organisations who have contributed to the success of the Western Region Football League in season 2012. In particular, sincere thanks and appreciation to the growing list of sponsoring partners who have supported the League financially. Our sponsoring partners in 2012 included:

- · Ace Karts
- · Apparel by XTreme
- · Ascot Vale Sports & Trophies
- · Bendigo Bakery (Gillies Pies)
- Beiersdorf
- · Bridgestone St Albans & Hoppers Crossing
- · Club Warehouse
- · Coca Cola
- · Corsec Services
- · Cyan Press
- · Davies Bakery (Patties Pies)
- · Dons Smallgoods
- KooGa

- · Lion
- · Melbourne Injury Lawyers
- · Physio Health
- · Prestige Group International
- · Ross Faulkner
- SEN 1116
- Sherwood
- The Yarraville Club
- · Tigers' Clubhouse
- · Tracy Group
- Trade Institute Victoria
- · Werribee Football Club
- · Western Bulldogs Football Club
- Williamstown Football Club

Thanks to the staff and councillors of the five local government Councils of the Western Region (Wyndham, Maribyrnong, Hobsons Bay, Brimbank and Melton) who have supported our clubs with provision of facilities and have contributed to the League's strategic planning processes. In particular, thanks to Wyndham City Council and the Werribee Tigers Football Club for their continuing support in the provision of our premier finals venue, Avalon Airport Oval (Chirnside Park).

The Western Region Football League is well served by a small and dedicated staff team; and an independent Board comprising directors with a wide range of community, sporting and business experience.

My personal thanks to the following staff and support personnel who have worked hard to service the needs of our clubs in 2012:

- · David Newton (General Manager Football Operations)
- Tim Shellcot (Football Operations & Club Development Officer)
- · Lyn McLeod (Customer Service & Events Coordinator)
- · Cam Nation (Media & Communications Officer)
- · Kristy Vidovic (Administration Officer)
- Peter Harley (Marketing Consultant)
- · Kim Peak (Rob Peak & Associates, Accountants)
- · Andrew Muscat (Football Operations Assistant)
- · Kevin Hillier (Broadcast Consultant)

Thanks also to WRFL President Bill Baarini and all members of the Board who have devoted their personal time and effort to governance and strategic direction of the League; and particularly for the guidance and support that they have provided to me and the staff team.

Finally, thank you to all of the club officials, WRFL Life Members and club supporters who are the heartbeat and lifeblood of the Western Region Football League. The Western Region Football League has a long and proud history and this is reflected in the quality of the people who make it all happen year after year. I look forward with enthusiasm to working with you as we meet the challenges of growth and strive to make the WRFL even better.

Bob Tregear

Chief Executive Officer



FOOTBALL OPERATIONS

David Newton

When reflecting on the success of a season it is the final day on the football calendar that is often looked upon as the reference point in determining the outcome. In that case it is hard not to get excited about the season that was 2012. A one point margin was all that separated Altona and Spotswood at the final siren on that final day of football, with Altona emerging victorious and securing their first Division One premiership. The significance of a new name being engraved on the Division One premiership cup, is reflective of where the WRFL competition is heading.

The Division One & Division Two competitions remained stable in 2012, with ten & eleven teams competing respectively. Deer Park was promoted to Division One and had it not been for an extremely wet Round 18 fixture, a big winning margin may have seen the Lions sneak into the finals, capping off a great first season in the top flight. Glenorden on the other hand found some firm footing following their relegation to Division Two, winning enough games to make the finals & experiencing some terrific crowd support along the way. Season 2013 will welcome two new additions to Division Two with both Manor Lakes Football Club & Sanctuary Lakes Football Club recently gaining admission to the league.

In the Under-Eighteen competition a total of seventeen teams participated across the two divisions. Again the aim was to have the Division One competition aligned with the senior competition to ensure the home and away balance remained constant on a weekly basis. Sunshine Heights, Port Melbourne Colts and North Footscray (withdrew at Round 8) failed to field teams while Point Cook was the only non Division One club to participate in the competition. The Under 18 competition remains a focal point in the review of our senior competition structure. In 2013, the age group will move from under 18 ½ to under 18. This will be closely monitored throughout the season with the plan to further reduce the age eligibility to under 17½ in Season 2014. The onus is on the WRFL clubs to ensure the viability of this transition competition, as footballers move from junior to senior level.

Following on from the piloted Under-12 Girls competition in 2011, the WRFL introduced a Youth Girls (13-18 Years) competition and an Under-12 Girls (9-12 Years) competition. Both competitions were contested by five teams and based at JJ Holland Park in Kensington. The standard of football was outstanding and the league is excited that this program will continue to grow in future years. A number of clubs have shown interest in fielding new teams in 2013. Along with the junior competition the total number of teams that participated in season 2012 was 246 with PEGS Juniors (affiliated in Dec 2011) fielding its first junior team in the Under- 10 competition.

A number of individuals excelled at a higher level in 2012 with former Spotswood player Callan Ward being named the first captain of the GWS Giants. Callan had an outstanding season and was awarded the inaugural Kevin Sheedy Medal for the best and fairest player at the club. It was great to see Callan supporting the Woodsmen at Werribee on WRFL Grand Final Day. Mitch Wallis (St Bernard's) followed on from a good debut season in 2011 receiving a NAB Rising Star nomination and finishing fifth in the Western Bulldogs' best and fairest. Wallis' former teammate Luke Mitchell made his debut for Carlton late in the season and will look to become a key focal point in attack under new coach Mick Malthouse in 2013. Former North Sunshine player and top ten draft-pick Will Hoskin-Elliott debuted for the GWS Giants

and had a break-out game late in the season kicking five goals against the Gold Coast Suns. Current Williamstown Juniors' player Lachlan Hunter has been pre-selected as a father son pick and will follow in his dad Mark Hunter's footsteps and join the Western Bulldogs. I would also like to wish the 2011 Herb Pascal medallist & Spotswood Premiership player Torin Baker the best of luck with his recent appointment as coach of the Western Jets.

This season our umpiring numbers continued to grow with 307 umpires registering in 2012. The work of Shane Carland and his team over recent years has been fantastic with the ongoing success of the three umpiring academies and new umpiring program at Scovell Reserve. Shane resigned at season's end after three years at the helm. I would like to thank Shane for the hard work and dedication he has shown in his role, which has led to a significant increase in umpiring numbers since his appointment. Mark Westgarth has been appointed as Shane's replacement and will shift the focus from recruitment to development to ensure the expanding list of new umpires is receiving the best possible coaching & education. I will be working closely with Mark to improve the communications, match day paperwork and club compliance with WRFL By-Laws in Season 2013.

The WRFL Finals Series was played over seven weeks and highlighted the best of what the WRFL has to offer. The junior finals were played over the first four weeks at Crofts Reserve, Altona, North Sunshine & Old Westbourne.

Old Westbourne again provided the showpiece of the junior finals series hosting twelve Grand Finals over the final two weeks. In addition the inaugural WRFL Youth Girls finals were played at JJ Holland Park. All venues experienced big crowds who enjoyed professionally run venues by all our host clubs. Like 2011 there was only three junior clubs that didn't have a team participate in the junior finals series. The senior finals series was played at both Crofts Reserve and Avalon Airport Oval in Werribee, where both the Division One & Division Two Grand Finals were played.

It was only percentage that separated ladder leader Altona and Spotswood after the home & away season, with the best defensive team Altona securing the minor premiership over the best attacking team Spotswood. Port Melbourne Colts, Hoppers Crossing and Sunshine rounded out the final five. After the disappointment of their one point loss to Spotswood in the 2011 Preliminary Final, Altona set out to ensure they skipped the Preliminary Final in 2012, defeating Spotswood by eleven points in the Second Semi Final securing the week off and a spot in their first Division One Grand Final. After trailing by 20 points at the final change, Hoppers Crossing over ran Port Melbourne Colts in the First Semi Final to give them a crack at Spotswood the following week. The Preliminary Final saw Hoppers Crossing kick six goals without a minor score in the opening half to keep within arm's length of Spotswood, but the experience of the reigning premiers shone through with a convincing second half allowing Spotswood to win by 48 points. So many factors were pointing to an outstanding Division One Grand Final. It was the sixth successive time Spotswood had been there, while Altona was vying for its first Division One Premiership, and the last two finals the two sides had played against each other were determined by just 11 points & one point. And it definitely didn't disappoint! The match was always in the balance and although Spotswood's 12.18 was enough to beat Albion in the 2011 Grand Final, their identical score line in 2012 wasn't. Leading by six points at the final change, Altona was able



to kick five goals straight to Spotswood's five goals five behinds leaving the narrowest of margins at the final siren. It was enough to ensure Altona's first Division One premiership. Altona defeated Port Melbourne Colts in the Division One Reserves Grand Final giving them the double, while Hoppers Crossing defeated Altona in the Division One Under-18 Grand Final.

For the second year running the Division Two season was dominated by an undefeated Minor Premier, with Yarraville Seddon finishing the home and away season on top. They won convincingly against Parkside in the Second Semi Final, giving them their second week off in three weeks, and a first spot in the Grand Final. Wyndhamvale defeated Coburg Districts in the First Semi Final setting up a showdown with Parkside in the Preliminary Final. The Preliminary Final saw Wyndhamvale kick six unanswered goals and another six behinds in the first quarter giving them a 42 point lead at the first change. Parkside however was able to reduce the margin to only eleven points at the main change with a seven goal second term. Parkside still trailed by nine points at three quarter-time but put the foot down in the last term kicking eight goals to one to run out 38 point winners. The form of Yarraville Seddon throughout the season had most supporters thinking that the Grand Final was going to be a one sided affair. Parkside however, taking plenty of experience from their unexpected Grand Final loss in 2010, had other ideas. They led by fourteen points at the main change and only trailed the firm favourites by two points at the last change. It wasn't until about half way through the last quarter that Yarraville Seddon were able to get on top and although the final margin was 28 points the game was so much closer than the final score indicated. Yarraville Seddon became the second team in as many years to complete an undefeated premiership season. Yarraville Seddon was also successful in the Division Two Reserves, and Hoppers Crossing completed the Under-18 double winning the Division Two Under-18 competition.

Overall the senior finals series was a huge success with great games experienced by record crowds. Thanks to the Yarraville Seddon and Sunshine Heights Football Clubs for hosting the finals as well as the Werribee Football Club and the Wyndham and Hobsons Bay councils for providing fantastic facilities which made the spectator experience a good one.

I would like to thank all clubs who are managed by dedicated and hard working committees and supported each week by a long list of volunteers. It is these people that form the backbone of the WRFL. The Football Operations team is appreciative of the following panels and individuals that ensure our league is continually improving in an ever evolving landscape.

- · Tribunal Chairman Dale Sayner and the panel of Independent Tribunal members.
- Retiring Appeals Chairman John Doherty and the panel of Appeal Board members
- · Chairman Mark McDonald and the Independent Hearings Committee.
- Tribunal Secretary Brian Wilson who continues to provide countless hours in support of the Tribunal.
- · Finals match managers and gatekeepers
- Retiring Umpiring Manager Shane Carland and his team of coaches who have worked hard with the Umpires Association over the last three years to establish a high level of umpiring numbers.

The WRFL administration provides a great resource support to all WRFL clubs and their networks and I thank Bob Tregear, Tim Shellcot, Lyn McLeod, Cam Nation, Kristy Vidovic, Andrew Musctat, Peter Harley and Kim Peak for the great support throughout 2012. I look forward to an even better 2013.

David Newton

Football Operations Manager



CLUB DEVELOPMENT

Tim Shellcot

In Season 2012 the junior competition continued to evolve, with 24 clubs entering 186 teams across 22 divisions, with age groups ranging from Under-9's to Under-16's. While anomalies occurred in the competiveness of some teams, the league continues to work with all clubs to ensure as many junior players as possible are playing at a level appropriate to their ability. Grading of teams is, and will always remain, a challenge given the differing levels of ability, size and development that occur within each age group. However the league continues to modify the team nomination and grading process, aiming to improve the on-field evenness of games in all competitions. For the first time in a number of years the average winning margin across the junior competition decreased, indicating that policies and procedures implemented by the Western Region Football League administration, clubs and the Juniors Board are taking effect. A further indicator of the junior competition's improving evenness is that a significant majority of our clubs who competed in juniors in 2012 had at least one team participate in the finals series, and of the fifteen junior premierships on offer, eleven different clubs achieved the ultimate goal of a grand final victory.

The junior finals series showcased the high quality of underage football in the west, and each finals venue experienced good crowds and exciting football. Our thanks go to the clubs who hosted junior finals (Old Westbourne, Altona Juniors, Sunshine Heights & North Sunshine), with each club's excellent management of their venues ensuring the success of the junior finals series. Following the completion of the playing season the junior competition finished in style at the annual Junior Presentation Night at Wyndham Cultural Centre. Seating close to 500 people, the centre was at capacity for the first time with players, parents and guests acknowledging the premiership teams and best and fairest winners for Season 2012.

In a significant milestone the WRFL welcomed the Youth Girls competition into its ranks, with five teams competing on Saturday mornings at JJ Holland Park in Kensington. In past years the ten team Western Region Youth Girls competition had been managed by AFL Victoria, but as part of the development plan for female football, management is now undertaken by community leagues. With five teams now under the WRFL banner and five under the control of the EDFL, the two leagues joined forces to enter the Western Region Youth Girls interleague team to play in the AFL Victoria Metropolitan Championships. The WRFL's Youth Girls were accompanied by the league's first formal Under-12 Girls competition, again with five teams competing. Participation in female football has increased significantly in the past five years and with Youth Girls and Under-12 Girls competitions now under WRFL management, the aim is to build participation and increase both club & player numbers in 2013 and beyond.

Seven squads represented the WRFL in male junior Interleague matches in 2012. Congratulations go to the Under-13's for successfully defending the



perpetual shield won in 2011 following a round robin competition against the EDFL & RDFL. The Under-13 squad also had the opportunity to play an additional full length game against the EDFL, and despite losing a close match it provided a valuable experience for players in this age group. In conjunction with the Western Jets, a talent identification night to assist in selection of our initial Under-14 interleague training squad for Season 2013 was held immediately following the completion of the junior finals series. This initiative was attended by approximately 100 of our current Under-13 age group players, and was well received by players, parents and clubs.

The Under-14 and Under-15 interleague squads again competed in the annual AFL Victoria Metropolitan Championships. Each squad played competitive football however didn't win enough games to progress through to the finals. Regardless of the results, the interleague experience for the Under-14 & Under-15 age groups is invaluable as they seek to develop their football, and to provide an arena in which each player receives challenges to their ability and



temperament that they may not have received in club football. The league is keen to balance the benefits of providing development opportunities with the desire to win games, and modifications to the Under-14 & Under-15 programs will be made in 2013 with the goal of gaining better outcomes in both these areas.

The interleague program could not function without the time and effort of the coaching staff, in particular the Head Coach of each squad: Cam Atkins (Under-12), Lee Gilmore (Under-13), Tony Wright (Under14 - Division One), Colin Clohesy (Under-14 - Division Two), Gary Brennan (Under-15 - Division One), Vinnie Turcinovich (Under 15 - Division Two), & Daniel Xuereb (Under-16). Each coach also receives assistance from players' parents and friends to perform key roles such as team manager and the WRFL thanks those people for their support of the junior interleague program. A number of WRFL clubs hosted interleague training and/or matches, and thanks go to North Sunshine, Parkside, Sunshine Heights & Western Jets football clubs for making their facilities and volunteers available to assist in the development of the WRFL's best junior talent.

Following the conclusion of the 2012 playing season exciting developments have taken place in the City of Wyndham. The WRFL has a stated goal to increase its number of affiliate clubs in senior ranks, to allow formation of a third division of senior football. Significant steps towards this goal have been taken with the formation of Manor Lakes Football Club and Sanctuary Lakes Football Club, and both clubs will enter senior and junior teams in their inaugural season in 2013. While the WRFL, AFL Victoria and Wyndham Council have had significant input in creating both clubs I congratulate the members of the community who have shown the vision and drive to get involved, and who will now play crucial roles in ensuring the viability and sustainability of each club. The formation of these clubs has also been a great learning tool for WRFL administration, and the knowledge and experience gained will be invaluable as the league seeks to meet the demands for football driven by the rapidly increasing population in the outer west.

It is important to acknowledge that the issues our volunteers face in developing and maintaining their clubs can be very diverse, with the large population growth in the outer western area of the league creating different needs to those clubs in the inner west. Addressing these needs remains an ongoing challenge, and research undertaken during 2012 by both the WRFL and AFL Victoria will provide the base on which strategies aimed at providing more individualised support can be developed.

The Juniors Board, chaired by Keith Brown, continued to provide vital strategic advice to both WRFL administration and the Executive Board on the format, structure and functioning of the junior football competition. Board input was welcomed on a range of important issues, in particular the structure of the



competition prior to commencement of the 2012 season and on changes made to team placements following round four of the home and away competition, and the Board in now considering items of strategic importance to the competition in 2013 and beyond.

Finally, thanks to WRFL staff Bob Tregear, David Newton, Lyn McLeod, Cam Nation, Peter Harley, Kim Peak, Andrew Muscat and Kristy Vidovic, and to AFL Victoria's Darryl Collings for their advice and assistance throughout 2012, and to the many club volunteers who continue to be the lifeblood of the WRFL. We all look forward to a successful 2013 season.

Tim Shellcot

Football Operations & Club Development Officer

The crowd enjoy the final break during the Division One Grand Final





UMPIRES Shane Carland

Umpiring in the Western Region Football League has had an exceptional year, with membership figures reaching an all time high of 307. This year saw all Saturday games filled with Field, Boundary & Goal appointments, with 95% of junior games also officiated by league umpires.

The league would like to thank Terry O'Donnell and the recruiting panel Mark Westgarth, Henry McFerran, Anthea Walshe & Peter Daglish, who all undertook the tireless task of visiting schools and promoting umpiring. It is this hard work which is the premier reason for the massive growth in umpiring numbers in the WRFL, with involvement increasing almost threefold over a three year period.

Next year bigger challenges await, particularly in the recruitment & retention of umpires. A high standard has been set and things should not be taken for granted as the umpiring fraternity needs to continue to facilitate further growth. It is also imperative that there is continued work to attract former players into umpiring. We can also improve the retention of umpires, primarily through the education of supporters, coaches and players, on showing respect to all umpires at all times.

This year we saw a growth in female umpiring, with numbers reaching an all-time high of thirty. A special thanks to the Michetti sisters, Rosie and Bianca, along with Anthea Walshe. With their friendliness and performances on the track and in games, they have encouraged a whole new wave of females to join and officiate within our league.

The Umpiring Academies continue to grow in numbers, and keep producing talented junior umpires. I would like to thank our team of Mark Westgarth, Anthea Walshe, Peter Robertson (Mackillop College) Phil Henderson, Bianca Michetti (Caroline Springs) Peter Daglish, Luke Wilke, Paul Battaglia, Rene Van Kuyk (Maribyrnong College) and Mark Mather (Scovell Reserve), for their tireless work in this field.

Another strength of the Umpiring Department this season was the invaluable contribution of our coaching staff who continue to play a key role in maintaining the high standard of umpiring in the league, in particular Graeme Hodgart, Leo Keating & John Manikis (Goals), Richard Watt & Alan Pascoe (Boundaries), Ross Walker & Mark Mather (Field), and Dean Portelli (Fitness). In addition we thank the specialist coaches Adrian O'Donnell, Paul DiMartino, Brett Carter & Jarrod Walker. The efforts of these coaches should not be underestimated as they continue to work hard to recruit & retain umpires whilst developing their skills and fostering a positive working environment.

With the continued development of junior umpires, the gap between junior & senior officiating is gradually closing, with many juniors officiating senior football for the first time in 2012. This is a great credit to our staff & mentors. The junior umpiring department was led by Rene Van Kuyk & Mark Mather, who did a magnificent job organising such a large base of junior umpires. They were supported by mentors, whose help and support of the younger umpires plays a key role in their development.



Western Region Football League umpires Luke Wilke, Tom Hill, Bianca Michetti & Rosie Michetti join AFL umpire Troy Pannell for a Richmond Football Club intraclub match at Whitten Oval

Throughout the year we had a number of highlights including:

- Goal umpires attend training with several AFL umpires, learning what is required to officiate at an elite level
- · Field umpires getting the opportunity to work with AFL umpires, enhancing their skills and giving them an opportunity to explore a career in umpiring
- Young goal umpires given the opportunity to work with senior umpires on a Sunday during their junior games
- The Westgarth family making history with father Mark, and two sons Matthew & Michael officiating a Senior Division One fixture
- · John Sutton, his son, and grandson, umpiring a final together
- · Guest speaker Phoebe Stanley speaking at Senior Appointment Night, detailing the highs & lows of her Olympic career
- · AFL Umpire Robert Findlay attending the Junior Umpires Presentation Night
- · The continued exchange with the Tasmanian Football League Umpires
- WRFL boundary umpires officiating with AFL field umpires in a Richmond FC pre-season match
- Young WRFL umpires enjoying an Inner Sanctum NAB Cup experience that allowed them to shadow AFL umpires through pre and post match warm up and coaching sessions

The working relationship between the Western Region Football League and the umpiring fraternity is very strong and I would like to thank Kristy Vidovic & WRFL administration staff and the Umpires Association of their support of all umpires. It is terrific to see our umpires being recognised at Grand Final functions and the Senior Presentation Night.

The Umpiring Department would also like to recognise those who have also assisted in the 2012 Season, in particular Maree Wilke for her administrative support, the Trainers Association for assisting at umpire training, and also the families of each umpire for doing all those unnoticed things to ensure the best possible participation of our base of umpires. Your support is very much appreciated and without you the WRFL would not be as strong. I would also like to thank the many Club Officials who I associated with throughout the season for their support and the positive way they approached any umpiring issues.

I would like to thank all umpires on their performances and contribution throughout the year in ensuring the WRFL Umpiring ranks are equal to any in the country. In particular we congratulate Geoff Williams, Vaughan Garner (Field), Luke Wilke, Patrick Galea, Michael Wilson (Boundary), and Jason Nichols (Goal) for being nominated to trial with the AFL. We wish them all the best knowing they will represent our league proudly. We also sincerely thank all umpires for their contribution to a very successful year, and look forward to your continual involvement for many years to come.

Finally as this is my last year as Director of Umpiring, I would like to wish all those associated with the WRFL the best for the future. I know the League is in good hands under the guidance of the Executive Board & key staff members, and would like to thank the WRFL for giving me the opportunity to undertake this role. I thank Henry McFerran and the Umpires Association for their continued support and personally I would like to thank Bob Tregear, Terry O'Donnell & Mark Mather for their friendship and wonderful support over the three years. A special thanks to my wife and family for being supportive and I know the umpires are in the good hands of Mark Westgarth, who now takes over in the role of Director of Umpiring.

Shane Carland Umpires Manager



TRIBUNAL

Dale Sayner

This season saw a fourteen percent reduction in cases at the Tribunal, with 68 hearings (down from 77 last season). While this is a positive for the league, there is still room for improvement, particularly in regards to offences by club officials.

Club officials are matchday leaders within the league, and therefore should uphold the core values of both their club and the Western Region Football League. Unfortunately this season there was an increase in reportable incidents involving club officials, with eight cases being heard. In all eight cases the officials were handed a guilty verdict, with a maximum penalty of five years. The Tribunal deems these offences as extremely serious especially given these individuals should be the ones setting the example at their clubs, and subsequently the penalties handed out by the Tribunal this season reflects the severity of these incidents.

On a positive note there were only eight umpire related charges in 2012, which although still unacceptable, is a reduction from previous years. The total umpire related charges equated to twenty-four percent of all Tribunal hearings this season.

Moving forward the Tribunal panel will be looking at increasing penalties for 'deliberate kicking' & 'striking behind play' charges in the coming seasons.

The panel heard ten cases this year that fell into this category with five serious striking charges receiving penalties ranging from 8-12 weeks. There was also five deliberate kicking charges with penalties ranging from 8-14 weeks. This is of particular concern for the Tribunal given the serious nature of these offences, and that they amounted to fifteen percent of all charges heard this year.

There is still concern at the Tribunal with the number of junior cases being heard each season, with twenty-six cases heard in 2012. This equates to thirty-eight percent of all cases heard this season. It is alarming that of these cases, seven were from the Under-14 age group, and five were from the Under-16 age group. This caseload reiterates the importance of setting an example for our junior players, and the challenge now lies with our club officials, coaches & parents to curb this disturbing trend. These figures send the wrong message to the community at a time when our game is losing ground to other sports.

In line with last season the representation from clubs at the Tribunal with relation to advocates was generally poor. Every year the league gives all clubs ample opportunity to accredit advocates, yet involvement continues to be low. This year we had nineteen clubs attend. A special thanks to Adrian Noble & Michael McNamara for their support. In 2013 we will aim to hold more nights, and in line with 2012, these will be in central areas, eliminating travelling time for those attendees.



 $Former\,AFL\hbox{-}player\,Jason\,Cloke\,takes\,a\,flying\,mark\,for\,Spotswood\,against\,Sunshine\,Heights$

Once again we opted to have a small panel of Tribunal members in 2012, aimed at ensuring the consistency of penalties handed down. A special thanks to all the sitting members who supported both me and the Deputy Chairman Adrian Noble, in making sure that there were always sufficient panel numbers to deal with the varying number of cases on a Tuesday night.

The Tribunal Panel Members for Season 2012 were: Adrian Noble (Deputy Chair), Jim Simmonds (Deputy Chair), Michael McNamara, Ben Sutherland, Paul Madja, Rod Evans & Darren Mayne. Brian Wilson, the Tribunal Secretary, did an outstanding job this year. Even though he suffered with a serious illness during the season, Brian showed what an asset he was to the WRFL by being back in the seat as soon as his health turned for the better.

Thanks to all the clubs and umpires who attended the Tribunal this year. The cooperation extended and given was always in the best interest of fair play and the integrity of the WRFL. Looking forward to season 2013, I trust all clubs, players & officials will heed the advice outlined in this report, as we aim to get the number of cases heard to below thirty for the season.

Dale Sayner

Tribunal Chairman



MEDIA Cam Nation

The Western Region Football League continues to embrace the evolving technology confronting the media sector, as we move to more real-time & interactive media beyond the simple print medium. This is led primarily by our website, which continues to be the number one reference point for our members in search of information, results, fixtures & league documents. Capturing this audience to make their online interaction more than just checking the weekend's scores has been a key part of this season's media strategy.

The website has also embraced a number of other mediums to extend a user's interactivity online, notably our weekly photo galleries on Picasa, our live score feed on Twitter, our forum on Facebook, and our video channel on Youtube. Our video channel hosted the return of our Senior Web TV Show in 2012, presented by Kevin Hillier & Steven Thom, and our new Junior Footy Show which screened during the junior finals series. The final Junior Footy Show of the season gained a remarkable online following, with thousands of users logging on over a one-week period to make it our most successful & viewed show to date.

In Season 2012 the league also pursued the commercialisation of our website, and engaged the services of several online advertising agencies with significant success. While the revenue stream was only modest in the opening six months, throughout the year a number of different approaches were trialled and the league will be well placed to prepare a more thorough advertising strategy in 2013 based on the experiences of this season.

The 2012 season also saw the continuation of our more conventional media streams, with our weekly Footy Record distributed at all senior games adding to the spectator experience while giving some valuable exposure to our partners, advertisers & suppliers. As per previous seasons the league also published a Junior Footy Record during the junior finals series, which continues to be popular amongst parents as both a source of information and a memento of their child's participation in the finals series.

Finally the radio team continued their good work throughout the season, anchored by Kevin Hillier with the assistance of Steve Thom, Adam Lux, Andrew Muscat, Briony Ford & Matt Hellman. The weekly broadcast, post-game show and Friday night preview show continued to give a valuable insight into all facets of the league. The broadcasts also embraced the changing nature of radio, with the signal updated from a fixed analogue line to a digital signal, enabling the team to broadcast from venues that were previously inaccessible. The advent of I-Phone & Android applications and live streaming online also increased our radio audience from just those that fall within the WYN FM coverage area, to anyone with an internet connection.

In just two short seasons the league has made significant improvements in how we interact with members, and our online presence and interactivity continues to lead the way amongst the metropolitan leagues. For the first time we are starting to see the financial benefits of our large volume of web-traffic, with our annual increase in traffic the result of the range of content being provided to users online. Further embracing new developments in modern media, particularly given the age of our large membership base of juniors, will continue to be the league's foremost goal in the coming season. This includes ensuring our online content is both phone & tablet compatible, and that we provide enough relevant content for all users.

Coordinating the league's media operations couldn't be done without the support of the WRFL office staff and a range of contributors from both clubs & the broader league, and I thank all of those that have contributed over the 2012 season.

Of particular note I would like to congratulate Graeme Hodgart on receiving the Media Award for his contributions to our 'Umpires Corner' section of the Footy Record over the past two seasons. It has been an enjoyable experience guiding the league's media strategy over the past two seasons, and I look forward to the challenges that await in 2013.

Cam NationMedia & Communications Officer



Altona's players enjoy their Division One Premiership in the Reserves Competition





Division One (Seniors): Altona Football Club

Coach: Anthony Eames Captain: Josh Russo



Division Two (Seniors): Yarraville Seddon Eagles

Coach: David Connell Captains: Beau Guest





Division One (Reserves): Altona Football Club

Coach: Aaron Freeland Captains: Adam O'Keefe & Kevin McDonald



Division Two (Reserves): Yarraville Seddon Eagles

Coach: Anthony Montrose Captains: Paul Growcott & Jeremy Tyson





Division One (U18): Hoppers Crossing Football Club

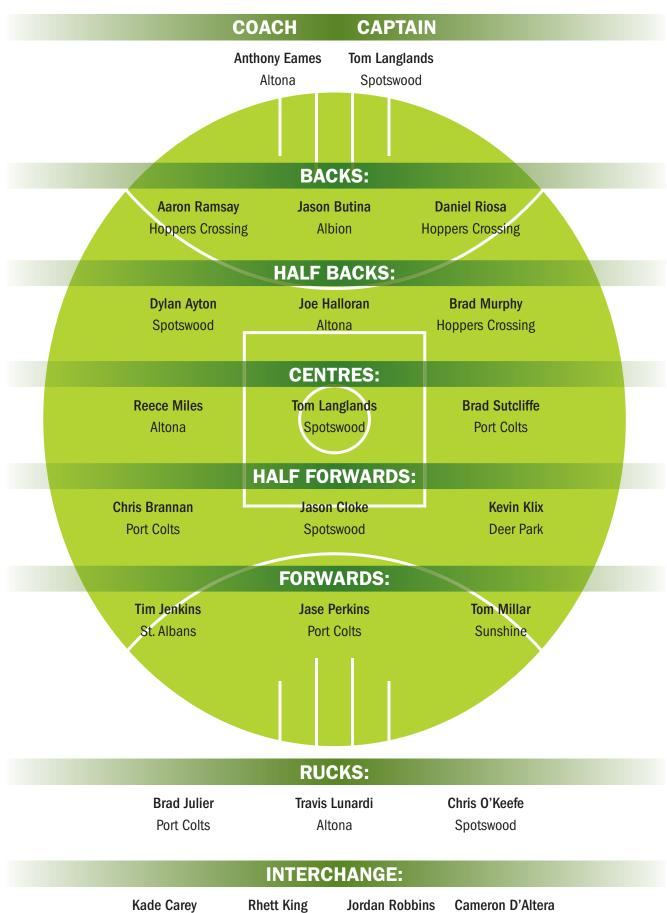
Coach: Brad Murphy Captain: Jordan Moody



Division Two (U18): Hoppers Crossing Football Club

Coach: Robert May Captain: Adam Moscatiello



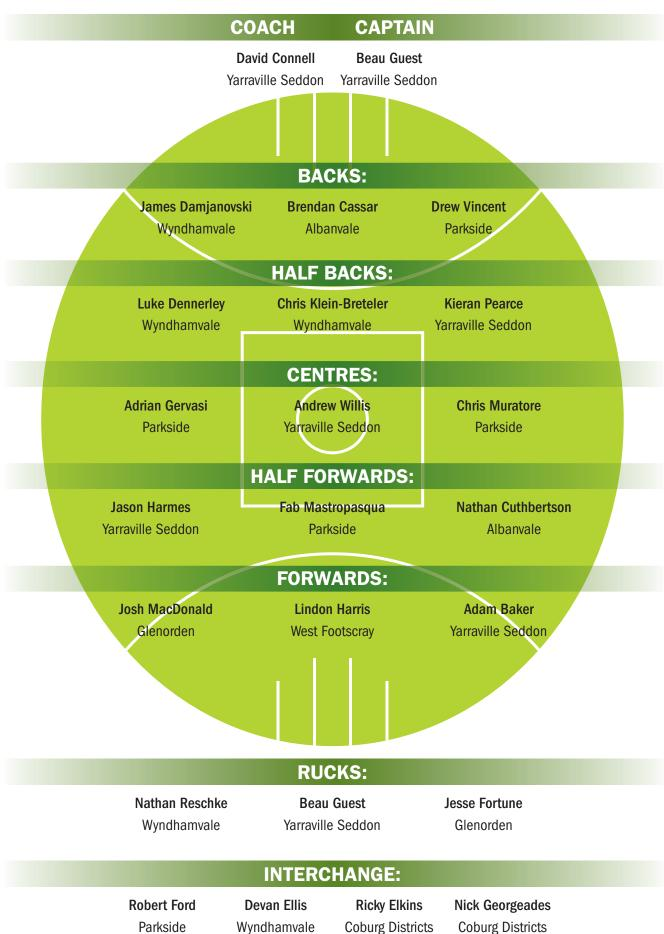


Hoppers Crossing

Deer Park

Altona

North Footscray



DIVISION ONE (SENIORS)

ALTONA 14.7.91 SPOTSWOOD 12.18.90

ALTONA

Goals: M Turnbull 3, Z Kadour 2, R Knight 2, L Gardiner 2, J Rafferty, B Shiels, R Green, T Healy, J Robbins

Best: R Miles, J Halloran, M Turnbull, T Healy, J Russo, A Chiu

SPOTSWOOD

Goals: J Cloke 5, C Elliott 2, C O'Keefe, T Langlands, T Baker, M El-Hawli, C Morgan Best: S Wood, T Langlands, B Perry, M Lynch, C O'Keefe, J Cloke

DIVISION ONE (RESERVES)

ALTONAPORT COLTS **10.14.74**7.7.49

ALTONA

Goals: B Comeadow 3, B Miller 2, A Mangabosco 2, J Allen, B Fogarty, A Vivoda Best: B Fogarty, D Molloy, J Russo, B Comeadow, J Allen, J Mead PORT COLTS

Goals: K Williams 3, J Turnbull, M Burns, M Bellingham, E Stevens Best: D White, T Vuli, D Vuli, K Williams, J Turnbull, E Stevens

DIVISION ONE (U18)

ALTONA 12.11.83 **HOPPERS CROSSING 15.18.108**

ALTONA

Goals: M Norton 4, B MacArtney 2, J Robinson, H Azzopardi, L Allen, O Abou-Zeld, T Szanvi. M El Houli

Best: O Abou-Zeid, M El Houli, M Norton, W Ward, J Cook, J Johnson

HOPPERS CROSSING

Goals: M Maglogiannis 6, J Dorgan 3, M McGrath 2, B Jago, C Muscat, K Traynor, M Appleby

Best: M Maglogiannis, C Muscat, N Jones, B Donald, B Jago, J Dorgan

DIVISION ONE (SENIORS)

TEAM	P	W	L	D	F	Α	%	PTS
ALTONA	18	16	2	0	2373	994	238.7	64
SPOTSWOOD	18	16	2	0	2428	1051	231.0	64
PORT COLTS	18	14	4	0	2124	1494	142.2	56
HOPPERS CROSSING	18	12	6	0	2115	1652	128.0	48
SUNSHINE	18	9	9	0	1778	1480	120.1	36
DEER PARK	18	9	9	0	1852	1666	111.2	36
ST ALBANS	18	7	11	0	1672	1741	96.0	28
ALBION	18	5	13	0	1304	1886	69.1	20
NORTH FOOTSCRAY	18	2	16	0	1282	2451	52.3	8
SUNSHINE HEIGHTS	18	0	18	0	699	3212	21.8	0

DIVISION ONE (RESERVES)

TEAM	P	W	L	D	F	Α	%	PTS
ALTONA	18	18	0	0	1979	527	375.5	72
SPOTSWOOD	18	15	3	0	2041	742	275.1	60
PORT COLTS	18	12	6	0	1750	938	186.6	48
SUNSHINE	18	12	6	0	1469	1118	131.4	48
ST ALBANS	18	11	7	0	1481	1082	136.9	44
HOPPERS CROSSING	18	10	8	0	1641	979	167.6	40
DEER PARK	18	6	12	0	925	1631	56.7	24
NORTH FOOTSCRAY	18	3	15	0	777	1771	43.9	12
ALBION	18	2	16	0	683	2071	33.0	8
SUNSHINE HEIGHTS	18	1	17	0	508	2395	21.2	4

DIVISION ONE (U18)

TEAM	Р	W	L	D	F	Α	%	PTS
HOPPERS CROSSING	17	16	1	0	2068	401	515.7	64
ALTONA	17	16	1	0	2022	529	382.2	64
ST ALBANS	17	11	6	0	1550	756	205.0	44
SPOTSWOOD	17	10	7	0	1208	1059	114.1	40
ALBION	17	8	9	0	1162	1209	96.1	32
POINT COOK	17	6	11	0	883	1613	54.7	24
SUNSHINE	17	3	14	0	792	1646	48.1	12
DEER PARK	17	2	15	0	683	1902	35.9	8

DIVISION TWO (SENIORS)

YARRAVILLE SEDDON

14.14.98 9.16.70

PARKSIDE YARRAVILLE SEDDON

Goals: S D'Orazio 2, C Thomas 2, C Topalidis, J Harmes 2, A Willis 2, L Wilson, C Foreman, G Jansz, A Baker

Best: C Topalidis, B Guest, L Wilson, J Harmes, A Baker, J Rayson

PARKSIDE

Goals: R Glavas 2, F Mastropasqua, C Muratore, N Grant, P Clemente, P Krueger, A Lochart, M Khartabil

Best: D Vincent, C Muratore, N Juegan, T Badura, A Lochart, N Grant

DIVISION TWO (RESERVES)

YARRAVILLE SEDDON 9.8.62
WYNDHAMVALE 6.7.43

YARRAVILLE SEDDON

Goals: A Messina 3, M Hussey 2, D Dorazio, R Donaldson, A Brawn, M Spence Best: G Newtown, D Vella, P Growcott, C Vincent, A Messina, H Newman WYNDHAMVALE

Goals: J Cowlishaw 2, I Fitzpatrick, D Holman, P Manitta, S Ingham Best: R Hutton, S Soto, N Davenport, J Cowlishaw, I Fitzpatrick, J Kriehn

DIVISION TWO (U18)

HOPPERS CROSSING14.15.99YARRAVILLE SEDDON6.10.46

HOPPERS CROSSING

Goals: R Langford 3, J Farrugia 3, J Redfern 2, J Zarb, S Wilson, S Scolaro, A

Moscatiello, M Hart, L Henderson

Best: S Scolaro, M Hart, J Farrugia, J Fenech, A Holmes, J Vella

YARRAVILLE SEDDON

Goals: J Hargreaves 3, W Taleb 2, L Campbell

Best: J Hargreaves, J Collins, J Richards, P Azar, W Taleb, L Campbell

DIVISION TWO (SENIORS)

TEAM	P	W	L	D	F	Α	%	PTS
YARRAVILLE SEDDON	16	16	0	0	2755	630	437.3	64
PARKSIDE	16	14	2	0	2065	1045	197.6	56
WYNDHAMVALE	16	12	4	0	1712	826	207.3	48
COBURG DISTRICTS	16	10	6	0	1936	1012	191.3	40
GLENORDEN	16	8	7	1	1781	1163	153.1	34
ALBANVALE	16	8	7	1	1977	1304	151.6	34
WEST FOOTSCRAY	16	7	9	0	1787	1611	110.9	28
CAROLINE SPRINGS	16	6	10	0	1182	1436	82.3	24
BRAYBROOK	16	4	12	0	1206	2158	55.9	16
LAVERTON MAGPIES	16	2	14	0	902	2193	41.1	8
NORTH SUNSHINE	16	0	16	0	213	4138	5.2	0

DIVISION TWO (RESERVES)

TEAM	Р	W	L	D	F	Α	%	PTS
COBURG DISTRICTS	16	15	1	0	1632	633	257.8	60
WYNDHAMVALE	16	13	3	0	1552	564	275.2	52
YARRAVILLE SEDDON	16	12	4	0	1635	565	289.4	48
PARKSIDE	16	11	5	0	1627	769	211.6	44
WEST FOOTSCRAY	16	11	5	0	1549	793	195.3	44
GLENORDEN	16	7	9	0	1142	996	114.7	28
LAVERTON MAGPIES	16	7	9	0	1228	1105	111.1	28
ALBANVALE	16	5	11	0	1192	1293	92.2	20
CAROLINE SPRINGS	16	4	12	0	937	1487	63.0	16
BRAYBROOK	16	3	13	0	748	1782	42.0	12
NORTH SUNSHINE	16	0	16	0	110	3365	3.3	0

DIVISION TWO (U18)

DIVISION IWO (U.	LO							
TEAM	Р	W	L	D	F	A	%	PTS
HOPPERS CROSSING	16	15	1	0	1540	592	260.1	60
YARRAVILLE SEDDON	16	12	4	0	1484	785	189.0	48
ALBANVALE	16	12	4	0	1456	967	150.6	48
PARKSIDE	16	10	6	0	1266	941	134.5	40
WYNDHAMVALE	16	9	7	0	1249	748	167.0	36
CAROLINE SPRINGS	16	6	10	0	1036	1237	83.8	24
ALTONA	16	4	12	0	733	1419	51.7	16
GLENORDEN	16	2	14	0	711	1486	47.9	8
ST ALBANS	16	2	14	0	481	1781	27.0	8





Under 16A: Williamstown Juniors

Coach: Rod Ford Captain: Jacob Martin



Under 16B: Yarraville Seddon

Coach: Mark Baulch Captain: Lachlan Knight





Under 16C: North Footscray

Coach: Rob Fava Captains: Bradley Fava



Under 15A: Hoppers Crossing

Coach: David Williams Captain: Nathan Williams





Under 14A: Yarraville Seddon

Coach: Adrian Webster Captain: Thomas Webster



Under 14B: Deer Park

Coach: Colin Clohesy Captain: James Harrison

WRFL ANNUAL REPORT 2012





Under 14C: Albion

Coach: Paul Muir Captain: Brandyn Di Sisto



Under 13A: Williamstown Juniors

Coach: Phil Noonan Captains: Harry Jennings & Jack Noonan





Under 13B: Old Westbourne

Coach: Brian Knee Captain: Jarod Sutton



Under 12A: St Bernard's

Coach: Chris O'Halloran Captain: Lachlan Sholl





Under 12B: Flemington Juniors

Coach: Simon Plapp Captain: Charlie Johnstone



Under 12C: North Footscray

Coach: Shaun Brown Captain: Matthew Fava





Under 11A: Werribee Districts

Coach: Bill Tobin Captains: Joshua Kellett & Lucas Rocci



Under 11B: Old Westbourne

Coach: Cameron Mullenger Captain: Jake Bainbridge



164

WILLIAMSTOWN JUNIORS 18.13.121 WERRIBEE DISTRICTS 15.11.101

WILLIAMSTOWN JUNIORS

Goals: M Parkinson 4, N Ebinger 3, D Sulejmani-Blackwell 3, P Manivong 3, T Padgett, A Gibbs, W

McEwan, D Swann, D Falzon

Best: J Martin, D Swann, D Sulejmani-Blackwell, M

Parkinson, P Manivong, N Ebinger

WERRIBEE DISTRICTS

Goals: B Monk 5, T Crennan 2, C Sullivan 2, J Shell 2, C O'Sullivan, J Patty, O Eren, A Liminia

Best: C Sullivan, B Monk, J Lavelle, J Patty, T Crennan, A Liminia

16B

YARRAVILLE SEDDON 26.16.172

WERRIBEE DISTRICTS

5.7.37

YARRAVILLE SEDDON

Goals: A El Houli 6, L Knight 4, S Amarantidis 4, N McDonald 3, S Abdo 3, K El Haouli 2, S Goncalves, F Eldanawi, H El-Souki, M Findlay

Best: L Knight, H El-Souki, S Goncalves, L Gilbert, A El-Houli, S Amarantidis

WERRIBEE DISTRICTS

Goals: D Dawam, J Borg, B Malual, H Keogh, S

Minchin

Best: J Dixon, K Bol, B Halimi, Z McMillan, T Mallia, P Esposito

16C

NORTH FOOTSCRAY 8.12.60 8.3.51

OLD WESTBOURNE NORTH FOOTSCRAY

Goals: B Fava 3, A Puopolo 2, M Sawan 2, J Radali Best: J Radalj, B Fava, A Dardha, M Sawan, I Dardha, H Murray

OLD WESTBOURNE

Goals: H Graham 3, A Gallina 2, J Kilner, M Howe, A Di Gregorio

Best: A Scarpino, C Harkin, L Joyce, K Penaluna, M Howe, M Dean

U15A

ST BERNARD'S 7.10.52

HOPPERS CROSSING 10.13.73

ST BERNARD'S

Goals: J Rennex 2, B Davies, C Vague, B Ronke, J Taylor, L Perryman

Best: S Merkel, C Vague, L Perryman, J Rennex, B Davies

HOPPERS CROSSING

Goals: J Radovanovic 2, P Maglogiannis, J Kurtis, N Williams, C Jago, R Buckley

Best: L Henderson, P Maglogiannis, R Keegan, R Buckley, L McDonald, N Williams

U14A

YARRAVILLE SEDDON 10.13.73 HOPPERS CROSSING 8.6.54

YARRAVILLE SEDDON

Goals: T Webster 4, A Bouris 3, L Murray, B Green, M Madigan

Best: T Webster, M Madigan, A Bouris, B Wagland, L Murray, D Bolkas

HOPPERS CROSSING

Goals: R Kitchen 2, Z Anthony 2, B Kitchen, D Tiricola,

N Poland, M D'Andrea

Best: K Derose, M Planner, B Kitchen, Z Anthony, M Grubb, B Chapman

U14B

DEER PARK 14.7.91

CAROLINE SPRINGS

DEER PARK

Goals: T Maiava 3, J Azzopardi 2, J Unwin 2, M Galea 2, M Boyle 2, J Domotor, J Clohesy, J Harrison Best: T Maiava, J Harrison, J Azzopardi, R Plese, S Bonnici, J Domotor

CAROLINE SPRINGS

Goals: D Galea 3, C Bond, T Taugofie, M Tessari Best: D Markovski, J Carter, M Tessari, C Bond, S

Cannolo-Jackson, D Galea

U14C

ALBION 15.11.101

NEWPORT POWER 13.9.87

ALBION

Goals: B Di Sisto 7, R Havard 3, S Syme 3, C Muir, B Bethune

Best: B Di Sisto, S Syme, R Havard, C Muir, C

McPherson, T Gavran **NEWPORT POWER**

Goals: Y Hassna 6, C El-Dannani 2, Z Harper 2, C Ballarin, I Koumarianos, B Fl-Hawli

Best: J Veljanovski, J Martyn, Y Hassna, C El-Dannani, C Ballarin, F Harper

U13A

WERRIBEE DISTRICTS 5.5.35

WILLIAMSTOWN JUNIORS 9.12.66

WERRIBEE DISTRICTS

Goals: J Budd, B Gundy, Z Busuttil, E Frenkel, N Watts Best: Z Busuttil, B Siwek, J Dimkovski, T Donnon, J

Shipcott, J Xuereb

WILLIAMSTOWN JUNIORS Goals: J Smith 4, H Jennings 2, B Parkinson 2, J

Best: H Jennings, H McQuade, C Gibson, N Noye, B Parkinson, J Noonan

U13B

WERRIBEE CENTRALS 3.7.25

OLD WESTBOURNE 6.7.43

WERRIBEE CENTRALS

Goals: J Lambley 2, D Skinner

Best: N Cunningham, J Lambley, L Tegg, M Parker, R

McGaw, B Hetherington

OLD WESTBOURNE

Goals: D Southgate 2, J Haddara 2, C Lear, L Andrew Best: D Micallef, J Gilmore, J Sigismondi, L Andrew, Z

Haddon, C Sutherland

U12A

WILLIAMSTOWN JUNIORS 2.4.16

ST BERNARD'S

5.10.40

WILLIAMSTOWN JUNIORS

Goals: A Manton 2

Best: K Fisher, T Warner, Z Perry, L Dawson, F Sutter,

A Lonie

ST BERNARD'S

Goals: L Gollant 2, Z Hannett, D Caccamo, L Sholl Best: L Farrell, D Torcia, L Sholl, L Gollant, R Blythe,

N Vinecombe

U12B

ALBION 7.6.48

FLEMINGTON JUNIORS

10.11.71

AI BION

Goals: D McPherson 4, J Bettin, P Poligerinos, C

6.9.45

Best: J Fanning, J Glover, M Stirling, K Diaz, R Vella,

D McPherson

FLEMINGTON JUNIORS

Goals: W Thompson 4, J Afoa 2, L Plapp, C John-

stone, F O'Neill, S Hill

Best: W Thompson, J Clauscen, J Walter, K Adamce-

wicz, C Brodie, C Johnstone

U12C

NORTH FOOTSCRAY 8.14.62

ST BERNARD'S

2.9.21

NORTH FOOTSCRAY

Goals: J Delaney 3, A Van Wills 2, O Mason, V Hosk-

ing, M Kersley

Best: K Bharathi, A Wood, H Murphy, V Hosking, J

Waters, M Kersley

ST BERNARD'S

Goals: C Brown 2

Best: J Nicolas, L Drazic, A Lai, M Garvin, M Hodges,

M Griffiths

U11A

POINT COOK

3.1.19 6.10.46

WERRIBEE DISTRICTS

POINT COOK Goals: C Craig-Peters 2, M Waugh

Best: T Comben, C Craig-Peters, J McIsaac, B Che-

hade, D Harmer, Williams

WERRIBEE DISTRICTS

Goals: L Hoyne 2, B Lease, D Mottram-Gardiner, L

McNally, K Capovilla

Best: J Kellett, L Rocci, J Corbett, M Ryan, K Capo-

villa, L Hoyne

U11B

OLD WESTBOURNE

8.8.56 2.0.12

CAROLINE SPRINGS OLD WESTBOURNE

Goals: M Casale 4, J Jewell, J Stephens, M Szulc, J

Mathews

Best: P Tomelty, M Casale, A Fountis, J Jewell, M

Szulc, J Bainbridge

CAROLINE SPRINGS

Goals: L Wright, M Zahra Best: R Knight, M Larkin, M Calabretta, M Zahra, L

Wright, C Child



U16A

TEAM	Р	W	L	D	F	Α	%	PTS
WILLIAMSTOWN JNRS	14	13	1	0	1572	529	297.2	52
WERRIBEE DISTRICTS	14	12	2	0	1501	489	307.0	48
SPOTSWOOD	14	10	4	0	1400	810	172.8	40
HOPPERS CROSSING	14	9	5	0	1312	667	196.7	36
ST BERNARD'S	14	6	8	0	1088	981	110.9	24
POINT COOK	14	5	8	1	1155	1106	104.4	22
DEER PARK	14	3	10	1	879	1211	72.6	14
ST ALBANS	14	1	13	0	224	2291	9.8	4

U16B

TEAM	P	W	L	D	F	Α	%	PTS
YARRAVILLE SEDDON	14	14	0	0	1730	561	308.4	56
ALBION	14	11	3	0	1306	702	186.0	44
WERRIBEE DISTRICTS	14	9	5	0	1350	778	173.5	36
FLEMINGTON JUNIORS	14	7	7	0	1114	761	146.4	28
CAROLINE SPRINGS	14	5	9	0	830	1430	58.0	20
WILLIAMSTOWN JNRS	14	5	9	0	734	1381	53.2	20
SPOTSWOOD	14	3	11	0	687	1308	52.5	12
HOPPERS CROSSING	14	2	12	0	568	1373	41.4	8

U16C

TEAM	Р	W	L	D	F	Α	%	PTS
NORTH FOOTSCRAY	14	12	1	1	1571	549	286.2	50
NEWPORT POWER	14	11	3	0	1211	694	174.5	44
OLD WESTBOURNE	13	9	3	1	1302	552	235.9	42
WERRIBEE CENTRALS	14	8	6	0	896	802	111.7	32
ALTONA JUNIORS	14	6	8	0	695	1148	60.5	24
SUNSHINE	14	5	9	0	751	984	76.3	20
WYNDHAMVALE	13	4	9	0	580	1017	57.0	20
DEER PARK	13	3	10	0	538	1314	40.9	12
ST BERNARD'S	13	3	10	0	528	1496	35.3	12
POINT COOK	14	2	12	0	623	1211	51.5	8

U15A

TEAM	Р	W	L	D	F	Α	%	PTS
HOPPERS CROSSING	14	12	0	0	1588	410	387.3	56
ALTONA JUNIORS	14	10	2	0	1303	338	385.5	48
ST BERNARD'S	13	10	2	0	1792	474	378.1	48
WERRIBEE DSTS BLK	14	7	5	0	1100	789	139.4	36
WILLIAMSTOWN JNRS	14	6	7	0	1093	1094	99.9	28
YARRAVILLE SEDDON	14	5	8	0	993	994	99.9	24
OLD WESTBOURNE	14	3	9	0	476	1240	38.4	20
CAROLINE SPRINGS	14	2	11	0	541	1686	32.1	12
WERRIBEE DSTS GLD	13	0	11	0	278	2139	13.0	8

U14A

TEAM	Р	W	L	D	F	Α	%	PTS
WERRIBEE DISTRICTS	14	12	2	0	1111	510	217.8	48
YARRAVILLE SEDDON	14	11	3	0	1371	449	305.4	44
HOPPERS CROSSING	14	11	3	0	1135	589	192.7	44
POINT COOK	14	8	6	0	1039	638	162.9	32
WILLIAMSTOWN JNRS	14	6	8	0	778	835	93.2	24
ST BERNARD'S	14	6	8	0	538	912	59.0	24
SPOTSWOOD	14	5	9	0	941	912	103.2	20
ALTONA JUNIORS	14	1	13	0	329	1531	21.5	4

U14B

TEAM	Р	W	L	D	F	Α	%	PTS
DEER PARK	14	13	1	0	1211	434	279.0	52
CAROLINE SPRINGS	14	9	5	0	773	695	111.2	36
FLEMINGTON JUNIORS	14	8	6	0	1038	584	177.7	32
WYNDHAMVALE	14	8	6	0	986	704	140.1	32
WERRIBEE CENTRALS	14	8	6	0	620	673	92.1	32
ST ALBANS	14	7	7	0	897	580	154.7	28
WERRIBEE DISTRICTS	14	5	9	0	855	801	106.7	20
NORTH FOOTSCRAY	14	2	12	0	498	1263	39.4	8

U14C

TEAM	P	w	L	D	F	Α	%	PTS
NEWPORT POWER	14	12	2	0	1704	449	379.5	48
SUNSHINE	14	12	2	0	1438	422	340.8	48
ALBION	14	9	5	0	1690	933	181.1	36
WILLIAMSTOWN JNRS	14	9	5	0	1143	658	173.7	36
HOPPERS CROSSING	14	8	5	1	1412	640	220.6	34
SPOTSWOOD	14	7	6	1	1069	990	108.0	30
GLENORDEN	13	4	9	0	980	864	113.4	20
ST ALBANS	13	3	10	0	629	1597	39.4	16
POINT COOK	13	3	10	0	657	1691	38.9	16
ALBANVALE	13	3	10	0	765	1506	50.8	12
ST BERNARD'S	14	2	12	0	435	1824	23.9	8
ALTONA JUNIORS	12	0	12	0	165	2523	6.5	0

U13A

TEAM	Р	W	L	D	F	Α	%	PTS
WERRIBEE DISTRICTS	14	12	2	0	1263	474	266.5	48
WILLIAMSTOWN JNRS	14	11	3	0	1225	459	266.9	44
ST BERNARD'S	14	11	3	0	981	588	166.8	44
POINT COOK	14	8	6	0	853	644	132.5	32
HOPPERS CROSSING	14	7	7	0	903	688	131.3	28
CAROLINE SPRINGS	14	5	9	0	849	1033	82.2	20
ALTONA JUNIORS	14	4	10	0	510	1254	40.7	16
YARRAVILLE SEDDON	14	2	12	0	486	1124	43.2	8

U13B

TEAM	Р	W	L	D	F	A	%	PTS
OLD WESTBOURNE	14	12	2	0	1605	419	383.1	48
WERRIBEE CENTRALS	14	12	2	0	1662	445	373.5	48
WYNDHAMVALE	14	8	6	0	1290	806	160.1	32
HOPPERS CROSSING	14	7	7	0	969	771	125.7	28
WILLIAMSTOWN JNRS	14	6	8	0	704	1051	67.0	24
WERRIBEE DISTRICTS	13	2	11	0	483	1355	35.7	12
YARRAVILLE SEDDON	13	2	11	0	499	1589	31.4	8
SUNSHINE	14	2	12	0	280	1862	15.0	8

U12A

TEAM	Р	W	L	D	F	Α	%	PTS
WILLIAMSTOWN JNRS	12	11	1	0	881	168	524.4	44
ST BERNARD'S	12	9	2	1	614	233	263.5	38
HOPPERS CROSSING	12	8	3	1	571	308	185.4	34
YARRAVILLE SEDDON	12	6	6	0	507	411	123.4	24
POINT COOK	12	5	7	0	455	499	91.2	20
WERRIBEE CENTRALS	13	5	8	0	519	544	95.4	20
WERRIBEE DISTRICTS	12	1	11	0	215	953	22.6	4

U12B

TEAM	Р	W	L	D	F	A	%	PTS
FLEMINGTON JUNIORS	4	4	0	0	238	73	326.0	16
ALBION	4	4	0	0	291	114	255.3	16
ST ALBANS	4	3	1	0	215	94	228.7	12
OLD WESTBOURNE	4	2	2	0	119	94	126.6	8
WYNDHAMVALE	4	2	2	0	161	207	77.8	8
DEER PARK	4	1	3	0	138	181	76.2	4
ALTONA JUNIORS	4	0	4	0	76	197	38.6	0
HOPPERS CROSSING	4	0	4	0	91	369	24.7	0

U12C

TEAM	Р	W	L	D	F	Α	%	PTS
NORTH FOOTSCRAY	14	14	0	0	1342	224	599.1	56
WILLIAMSTOWN JNRS	14	9	5	0	892	374	238.5	36
ST BERNARD'S	14	9	5	0	792	480	165.0	36
SUNSHINE	14	9	5	0	660	566	116.6	36
YARRAVILLE SEDDON	14	7	7	0	737	853	86.4	28
WEST FOOTSCRAY	14	5	9	0	494	993	49.8	20
POINT COOK	14	2	12	0	362	826	43.8	8
ALBANVALE	14	1	13	0	233	1196	19.5	4

U11A

TEAM	Р	W	L	D	F	A	%	PTS
POINT COOK	14	12	2	0	600	196	306.1	48
CAROLINE SPRINGS	14	12	2	0	815	343	237.6	48
ALTONA JUNIORS	14	10	4	0	547	277	197.5	40
ST BERNARD'S	14	10	4	0	561	305	183.9	40
WERRIBEE DISTRICTS	14	8	6	0	512	349	146.7	32
FLEMINGTON JUNIORS	14	7	7	0	664	389	170.7	28
WERRIBEE CENTRALS	14	7	7	0	397	478	83.1	28
YARRAVILLE SEDDON	14	4	10	0	345	738	46.8	16
WILLIAMSTOWN JNRS	14	2	12	0	336	624	53.9	8
HOPPERS CROSSING	14	2	12	0	291	722	40.3	8

U11B

TEAM	P	W	L	D	F	Α	%	PTS
OLD WESTBOURNE	14	13	1	0	1234	132	934.9	52
NEWPORT POWER	14	12	2	0	951	247	385.0	48
CAROLINE SPRINGS	14	10	4	0	976	194	503.1	40
SPOTSWOOD	14	8	6	0	719	496	145.0	32
POINT COOK	14	6	8	0	407	698	58.3	24
ST BERNARD'S	13	5	8	0	291	748	38.9	24
HOPPERS CROSSING	13	4	9	0	612	464	131.9	20
WILLIAMSTOWN JNRS	14	3	11	0	218	1108	19.7	12
WERRIBEE CENTRALS	14	2	12	0	241	1159	20.8	8
WYNDHAMVALE	12	1	11	0	135	1185	11.4	4





Youth Girls: St Albans

Coach: Amy Catterall Captain: Tayla Zammit

10.14.74 3.0.18

GRAND FINAL ST ALBANS

WYNDHAMVALE

ST ALBANS

Goals: R Banner 6, M Keryk 3, S Catania Best: R Banner, B Bonnici, M Keryk, S Catania, T Zammit, K Brady

WYNDHAMVALE Goals: N Ferres 3

Best: T Calleja, N Ferres, B Brown, J Coulson, K McIntosh, S Nyawela

LADDERS

TEAM	Р	W	L	D	F	Α	%	PTS
ST ALBANS	13	10	0	0	1059	72	1470.8	56
ALTONA JUNIORS	14	7	4	0	552	320	172.5	40
WYNDHAMVALE	14	8	4	0	579	469	123.5	40
DEER PARK	14	2	9	0	160	775	20.7	20
OLD WESTBOURNE	13	0	10	0	150	864	17.4	12

SENIOR BEST & FAIREST

Div One (Seniors)	Chris O'Keefe	Spotswood	Div Two (Seniors)	Robert Ford	Parkside
Div One (Reserves)	Brett Miller	Altona	Div Two (Reserves)	Mohammed Allouche*	Yarraville Seddon
Div One (U18)	Jessi Lampi	Point Cook		Paul May*	Braybrook
			Div Two (U18)	Jerome Caterino	Albanvale

SENIOR GOALKICKING

Div One (Seniors)	Jase Perkins (92)	Port Colts	Div Two (Seniors)	Fab Mastropasqua (73)	Parkside
Div One (Reserves)	Adam Magnabosco (51)	Altona	Div Two (Reserves)	Ange Messina (81)	Yarraville Seddon
Div One (U18)	Matthew McGrath (51)	Hoppers Crossing	Div Two (U18)	Daniel Bartolo (83)	Albanvale

JUNIOR BEST & FAIREST

16A	Hayden Bray	Hoppers Crossing	13A	Bailey Siwek	Werribee Districts
16B	Lachlan Knight	Yarraville Seddon	13B	Jy Lambley *	Werribee Centrals
16C	Matthew Howe	Old Westbourne		Brenton Cox *	Wyndhamvale
15A	Nathan Williams *	Hoppers Crossing	12A	Bailey Valastro	Hoppers Crossing
	Dali Sulejmani-Blackwell *	Williamstown Juniors	12B	Regan Vesty	Old Westbourne
14A	Matthew Knezevic	Werribee Districts	12C	Karan Bharathi	North Footscray
14B	Harrison Rocke	Flemington Juniors	11A	Joshua Kellett	Werribee Districts
14C	Bradley Kendall-Coyle	Sunshine	11B	Amani Karauria-Lunt	Newport Power
			Youth Girls	Shae-Lee Murphy-Burke	Altona Juniors

^{*}Denotes dual winners



Back (From Left): Brad Kendall-Coyle, Brett Miller, Jessi Lampi, Dali Sulejmani-Blackwell, Robert Ford, Matthew Knezevic, Matthew Howe, Nathan Williams, Brenton Cox Front (From Left): Amani Karauria-Lunt, Joshua Kellett, Karan Bharathi, Jy Lambley, Chris O'Keefe, Hayden Bray, Paul May, Shae-Lee Murphy-Burke,
Bailey Siwek, Regan Vesty

STATEMENT BY INDEPENDENT AUDITOR

We have audited the accompanying financial report, being a special purpose financial report, comprising the balance sheet as at 31 October 2012, the income and expenditure statement for the year then ended, the cash flow statement for the year then ended, a summary of significant accounting policies and other explanatory information of the Western Region Football League Inc and the Statement by Executive Board Members.

Board of Management responsibility for the financial report

The Board of Management is responsible for the preparation and fair presentation of the financial report in accordance with the applicable financial reporting framework, and for such internal control as it determines is necessary to enable the preparation of the financial report that is free from material misstatement, whether due to fraud or error. The board has determined that the accounting policies described in Note 1 to the financial statements, which form part of the financial report are appropriate to meet financial reporting requirements and the needs of the members.

Auditor's responsibility

My responsibility is to express an opinion on the financial report based on my audit. I have conducted my audit of the financial report in order to express an opinion on it to the members.

I disclaim any assumption of responsibility for any reliance on this report, or on the financial statements to which it relates, to any person other than the members, or for any purpose other than that for which it was prepared.

My audit has been conducted in accordance with Australian Auditing Standards. These standards require that I comply with relevant ethical requirements relating to audit engagements, and plan and perform the audit to obtain reasonable assurance about whether the financial report is free from material misstatement.

An audit involves performing procedures to obtain audit evidence about the amounts and disclosures in the financial report. The procedures selected depend on the auditor's judgement, including the assessment of risks of material misstatement of the financial report, whether due to fraud or error. In making those risk assessments, the auditor considers internal control relevant to management's preparation and fair presentation of the financial report in order to design audit procedures that are appropriate in the circumstances, but not for the

purpose of expressing an opinion of the effectiveness of management's internal control. An audit also includes evaluating the appropriateness of accounting policies used and the reasonableness of accounting estimates made by the management, as well as evaluating the overall presentation of the financial report.

I believe that the audit evidence I have obtained is sufficient and appropriate to provide a basis for my audit opinion.

Electronic publication of the audited financial report

It is our understanding that the Western Region Football League Inc intends to electronically present the audited financial report and auditor's report on its internet website. Responsibility for the electronic presentation of the financial report on the Western Region Football League Inc website is that of those charged with governance of the Western Region Football League Inc. The security and controls over information on the website should be addressed by the Western Region Football League Inc to maintain the integrity of the data presented. The examination of the controls over the electronic presentation of audited financial report on the Western Region Football League Inc website is beyond the scope of the audit of the financial report.

Auditor's Opinion

In my opinion the financial report of the Western Region Football League Inc presents fairly, in all material respects, the financial position as at 31 October 2012 and of its financial performance and its cash flows for the year then ended on that date and complies with Australian Accounting Standards to the extent described in Note 1.

Basis of accounting

Without modifying our opinion, we draw attention to Note 1 to the financial report, which describes the basis of accounting. The financial report has been prepared for the purpose of fulfilling Executive Board Member reporting responsibilities. As a result, the financial report may not be suitable for another purpose.

Grant Plozza

Accountant, CPA, GP Business Solutions 15th November 2012.

STATEMENT BY EXECUTIVE BOARD MEMBERS

The Board has determined that the association is not a reporting entity and that this special purpose financial report has been prepared in accordance with the accounting policies outlined in Note 1 to the financial statements.

In the opinion of the board the financial report as set out on pages 30 to 34:

 Presents fairly the financial position of the Western Region Football League as at 31 October 2012, and its performance for the year ended on that date in accordance with Note 1 to the financial statements. At the date of this statement, there are reasonable grounds to believe that the Western Region Football League will be able to pay its debts as and when they fall due.

This statement is made in accordance with a resolution of the board and is signed for on behalf of the board by:

 Bill Baarini
 Dominic Drenen

 President
 Treasurer

 19th November 2012
 19th November 2012

CASH FLOW STATEMENT

FOR THE YEAR ENDED 31 OCTOBER 2012

	2012	2011
	\$	\$
CASH FLOWS FROM THE OPERATING ACTIVITIES		
Cash Receipts in the course of operations	1,758,445	1,872,190
Interest received	19,555	14,312
Cash Payments in the course of operations	(1,929,219)	(1,789,775)
Net cash provided by / (used in) operating activities Note 4	(151,219)	96,727
CASH FLOWS FROM INVESTING ACTIVITIES		
Payments for assets	(50,207)	(10,073)
Receipts for sale of assets	700	0
Net cash provided by / (used in) investing activities	(49,507)	(10,073)
Net increase / (decrease) in cash held	(200,726)	86,654
Cash at beginning of financial year	535,202	448,548
Cash at end of financial year	334,476	535,202

BALANCE SHEET

AS AT 31 OCTOBER 2012

	2012	2011
	\$	\$
ASSETS		
Current Assets:		
Cash On Hand	8,242	25,906
Investments	326,234	509,296
Trade Debtors	98,979	34,988
Other Current Debtors	3,936	0
Total Current Assets	437,391	570,190
Other Assets:		
Prepayments	8,715	8,886
Stock of Footballs & Medals	9,912	6,376
Total Other Assets	18,627	15,262
NON-CURRENT ASSETS		
Office Equipment	16,594	8,097
Motor Vehicles	18,609	22,918
Computer Equipment	2,433	3,846
Leasehold improvements	44,466	47,489
Furniture & Fittings	3,550	4,127
Assets Held for Club use	32,903	0
Total Non-Current Assets Note 2	118,556	86,478
Total Assets	574,573	671,929
	22.3,222	312,122
LIABILITIES		
Current Liabilities:		
Creditors and Accruals	50,131	128,249
GST Liabilities	(2,159)	(2,429)
EJ Whitten Foundation Clearing account	2,219	0
Payroll Liabilities	8,783	6,912
Provision for Annual Leave	29,387	21,976
Bank Loan	1,211	3,419
Total Current Liabilities	89,573	158,128
NON-CURRENT LIABILITIES		
Fidelity Bond Holders	25,500	25,000
Club & Player Bonds	0	4,900
Bank Loan	0	1,211
Total Long-Term Liabilities	25,500	31,111
Total Liabilities	115,073	189,239
NET ASSETS	459,500	482,690
EQUITY		
Retained Earnings	473,690	441,520
Current Year Surplus (Deficit)	(23,190)	32,170
Asset Revaluation Reserve	9,000	9,000
Total Equity	459,500	482,690
T. V	,	,

INCOME & EXPENDITURE STATEMENT

FOR THE YEAR ENDED 31 OCTOBER 2012

	2012	2011
	\$	s
INCOME		
Properties Division sales	439,842	461,329
Cost of Sales	389,516	406,491
Properties Division Gross Surplus	50,326	54,838
OTHER INCOME		
AFL Victoria	40,000	41,562
Commissions	5,983	1,947
Finals	239,518	234,140
Footy Record Advertising	5,000	300
Functions	9,014	8,388
Interest Received	19,555	23,608
Junior Interleague	30,638	30,545
Management Fees - Affiliation	199,556	216,060
Management Fees - Insurance	106,480	122,129
Management Fees - Records	28,989	28,989
Management Fees - Umpires	357,715	313,328
Management Fees - Functions	19,890 5	17,925
Other Income Photography Sales	586	47,735 0
Penalties & Fines	26,750	30,747
Profit/(loss) on sale of assets	(930)	0
Program Income	9,045	0
Sponsorship	185,337	122,302
Umpires - External Hire Income	14,147	0
Website Income	3,432	0
Women's Foundation	0	2,075
Income attributable to previous years	3,896	12,055
TOTAL INCOME	1,354,933	1,308,675
OPERATING EXPENSES		
Football Expenses:		
Advertising	0	1,200
Awards	4,369	5,206
Club Development	125	0
Finals	150,096	147,420
Footy Records	30,747	30,930
Insurance - Football	86,737	85,614
Interleague - Junior	34,493	36,467
Investigation expenses	900	923
Junior Development	200	601 140
Junior Fun Day Printing & Stationery	6,201	6,268
Program Expenses	9,741	0,208
Trainers Courses	273	0
Tribunal	4,914	2,633
Umpires	374,337	348,209
Umpires - External Hire Expenses	13,131	0
		3,046
Expenses attributable to previous years	1,377	
Expenses attributable to previous years	717,643	668,655
Expenses attributable to previous years Non Football Expenses:		668,655
		668,655 52,437
Non Football Expenses:	717,643	
Non Football Expenses: Admin. & Compliance Expenses Computer & IT Expenses Depreciation	717,643 42,242	52,437 14,268 14,156
Non Football Expenses: Admin. & Compliance Expenses Computer & IT Expenses Depreciation Facility Expenses	717,643 42,242 13,414 16,499 32,111	52,437 14,268 14,156 29,480
Non Football Expenses: Admin. & Compliance Expenses Computer & IT Expenses Depreciation Facility Expenses Functions	717,643 42,242 13,414 16,499 32,111 40,429	52,437 14,268 14,156 29,480 35,983
Non Football Expenses: Admin. & Compliance Expenses Computer & IT Expenses Depreciation Facility Expenses Functions General Operating Expenses	717,643 42,242 13,414 16,499 32,111 40,429 60,037	52,437 14,268 14,156 29,480 35,983 52,313
Non Football Expenses: Admin. & Compliance Expenses Computer & IT Expenses Depreciation Facility Expenses Functions General Operating Expenses Media & Marketing Expenses	717,643 42,242 13,414 16,499 32,111 40,429 60,037 30,036	52,437 14,268 14,156 29,480 35,983 52,313 37,856
Non Football Expenses: Admin. & Compliance Expenses Computer & IT Expenses Depreciation Facility Expenses Functions General Operating Expenses Media & Marketing Expenses Meeting Expenses	717,643 42,242 13,414 16,499 32,111 40,429 60,037 30,036 10,375	52,437 14,268 14,156 29,480 35,983 52,313 37,856 8,244
Non Football Expenses: Admin. & Compliance Expenses Computer & IT Expenses Depreciation Facility Expenses Functions General Operating Expenses Media & Marketing Expenses Meeting Expenses Sponsorship Costs	717,643 42,242 13,414 16,499 32,111 40,429 60,037 30,036 10,375 14,174	52,437 14,268 14,156 29,480 35,983 52,313 37,856 8,244 9,161
Non Football Expenses: Admin. & Compliance Expenses Computer & IT Expenses Depreciation Facility Expenses Functions General Operating Expenses Media & Marketing Expenses Meeting Expenses	717,643 42,242 13,414 16,499 32,111 40,429 60,037 30,036 10,375 14,174 401,163	52,437 14,268 14,156 29,480 35,983 52,313 37,856 8,244 9,161 353,952
Non Football Expenses: Admin. & Compliance Expenses Computer & IT Expenses Depreciation Facility Expenses Functions General Operating Expenses Media & Marketing Expenses Meeting Expenses Sponsorship Costs Staff Expenses	717,643 42,242 13,414 16,499 32,111 40,429 60,037 30,036 10,375 14,174 401,163 660,480	52,437 14,268 14,156 29,480 35,983 52,313 37,856 8,244 9,161 353,952 607,850
Non Football Expenses: Admin. & Compliance Expenses Computer & IT Expenses Depreciation Facility Expenses Functions General Operating Expenses Media & Marketing Expenses Meeting Expenses Sponsorship Costs	717,643 42,242 13,414 16,499 32,111 40,429 60,037 30,036 10,375 14,174 401,163	52,437 14,268 14,156 29,480 35,983 52,313 37,856 8,244 9,161 353,952

NOTES TO AND FORMING PART OF THE FINANCIAL STATEMENTS

FOR YEAR ENDED 31 OCTOBER 2012

1. SUMMARY OF SIGNIFICANT ACCOUNTING POLICIES

These financial statements are a special purpose financial report prepared in order to satisfy the financial reporting requirements of the Associations Incorporation Act 1981, for use by the members of the League and to fulfil the board's requirements to prepare financial statements

The financial statements have been prepared in accordance with the requirements of the Associations Incorporation Act 1981 and the following Accounting Standards:

AASB 101	Presentation of Financial Statemen
AASB 107	Cash Flow Statements
AASB 108	Accounting Policies, Changes in Accounting Estimates and Errors
AASB 110	Events after the Reporting Period
AASB 116	Property, Plant and Equipment
AASB 117	Leases
AASB 118	Revenue
AASB 1031	Materiality

No other applicable Accounting Standards, Australian Accounting Interpretations or other authoritative pronouncements of the Australian Accounting Standards Board have been applied. The financial statements have been prepared on an accruals basis and are based on historic costs and do not take into account changing money values or, except where specifically stated, current valuations. The financial statements have been prepared on a going concern basis.

The following significant accounting policies have been adopted in the preparation of these financial statements and consistently applied to all periods covered.

PROPERTY, PLANT & EQUIPMENT

Items of property, plant and equipment are carried at cost or fair value less, where applicable, any accumulated depreciation and impairment loss. Subsequent costs are included in the asset's carrying amount or recognised as a separate asset, as appropriate, only when it is probable that future economic benefits associated with the item will flow to the association and the cost of the item can be measured reliably. All other repairs and maintenance are charged to the income and expenditure statement during the financial period in which they are incurred.

Gains and losses on disposal of an item of property, plant & equipment are determined by comparing the proceeds from disposal with the carrying amount, and are recognised net within other income in the income and expenditure statement.

DEPRECIATION

Depreciation is calculated on the depreciable amount of all fixed assets over their useful lives commencing from time the asset is held ready for use.

The depreciation methods and rates used for each class of assets are as follows:

Office Equipment – Diminishing value method 15% to 20%

Motor Vehicles – Diminishing value method 18.75%

Computer Equipment – Diminishing value method

Leasehold Improvements – Straight line over 3 lease terms (9 years)

Furniture & Fittings – Diminishing value method 7.5% to 20%

Assets held for Club Use – Prime cost method 10%

Depreciation methods, useful lives and residual values are reviewed at each financial year end and adjusted if appropriate.

LEASES

Operating leases do not transfer substantially all the risks and benefits incidental to ownership of an asset.

Payments made under an operating lease are recognised in the expenditure statement on a straight line basis over the term of the lease. The leased assets are not recognised in the balance sheet of the association.

INVENTORIES

Inventories are measured at the lower of cost and net realisable value. The cost is based on the first in, first out principle and includes expenditure incurred in acquiring the inventories and other costs associated with bringing them to their existing location and condition. Net realisable value is the estimated selling price in the ordinary course of business, less the estimated selling expenses.

EMPLOYEE BENEFITS

Provision is made for the association's liability for employee benefits arising from services rendered by employees to balance date. Employee benefits that are expected to be settled within one year have been measured at the amounts expected to be paid when the liability is settled, plus related oncosts

INCOME TAX

The League has been granted an income tax exemption by the Australian Taxation Office.

GOODS AND SERVICES TAX

Revenues, expenses and assets are recognised net of the amount of goods and services tax (GST), except where the amount of GST incurred is not recoverable from the Australian Taxation Office. In these circumstances, the GST is recognised as part of the cost of acquisition of the asset or as part of the expense. Receivables and payables are stated with amount of GST included. The net amount of GST recoverable or payable to the Australian Taxation Office is included as a current asset or liability in the balance sheet.

REVENUE RECOGNITION

Property Division Sales

Property Division Sales represent revenue earned from the sale of products to member clubs. Revenue is recorded when the goods are despatched.

Interest Income

Interest Income is recognised as it accrues.

Management Fees

Management Fees represent revenue earned from charges to member clubs used to fund the provision of services (including but not limited to umpires).

Asset Sales

The profit or loss on disposal of assets is included as revenue of the association. Such profit or loss on disposal of assets is brought to account at the date an unconditional contract of sale is signed.

2. PROPERTY, PLANT & EQUIPMENT

Movement in Carrying Amounts	Office Equipment	Motor Vehicles	Computer Equipment	Leasehold Improvements	Furniture & Fittings	Assets held for Club use	Total
Net Carrying Amount							
As at 31 October 2010	9,139	28,207	754	49,938	2,523	0	90,561
Additions	865	0	3,720	3,273	2,215	0	10,073
Depreciation	1,906	5,289	628	5,722	611	0	14,156
As at 31 October 2011	8,098	22,918	3,846	47,489	4,127	0	86,478
Additions	13,117	0	210	2,380	0	34,500	50,207
Disposals	1,630	0	0	0	0	0	1,630
Depreciation	2,990	4,309	1,623	5,403	577	1,597	16,499
As at 31 October 2012	16,595	18,609	2,433	44,466	3,550	32,903	118,556

3. OPERATING LEASES

The League has two operating leases, one for the rental of the office and one for computer equipment.

OFFICES

There has been a Memorandum of Understanding signed by the League as sub-leasee to Western Bulldogs Football Club. It and the draft lease received provide for terms of 3 years with seven 3 year options totalling 21 years, commencing May 2010. Rental is reviewed annually in May and is subject to a CPI increase. For the purposes of this note, a CPI increase each year of 3.5% has been assumed.

COMPUTER EQUIPMENT

The operating lease for the computer equipment is a 36 month lease which commenced in September 2010. Last payment is due in August 2013.

	OFFICE	COMPUTERS
Not later than one year	12,599	3,203
Later than one year but not later than five years	-	-
Later than five years	-	-
	12,599	3,203
Lease expenses for period ended 31 October 2012	24,903	3,843

4. CASH FLOW STATEMENT NOTES

	2012	2011
RECONCILIATION OF CASH	\$	\$
Cash and Cash equivalents		
Cash at bank	8,042	25,706
Petty Cash	200	200
Term Deposit	102,287	509,296
Investment Account	223,947	0
Total Cash	334,476	535,202
RECONCILIATION OF CASH FLOWS FROM OPERATING ACTIVITIES		
Operating profit / (loss)	(23,190)	32,170
Add back: Non cash flows in operating profit		
Depreciation	16,499	14,156
Provision for employee entitlements	7,410	5,492
Provision for doubtful debts	0	5,000
Loss on sale of assets	930	0
Decrease / (Increase) in current debtors / assets	(67,928)	43,996
Decrease / (Increase) in prepayments / deposits paid	171	(401)
Decrease / (Increase) in inventories	(3,536)	(864)
Increase / (Decrease) in trade and other payables	(73,757)	10,753
Increase / (Decrease) in bank loan	(3,419)	(3,119)
Increase / (Decrease) in fidelity & bond accounts	(4,400)	(10,456)
Cash flows from operating activities	(151,219)	96,727



SENIOR PREMIERS

DIVISION	I ONE (Seniors)	1938	Spotswood	1994	Hoppers Crossing	1997	St Albans
2012	Altona	1937	Parkside	1993	Sunshine YCW	1996	North Melb & Kensington
2011	Spotswood	1936	Parkside	1992	Albion	1995	West Newport
2010	Albion	1935	West Footscray	1991	Spotswood / Hoppers C **	1994	Albion
2009	Spotswood	1934	West Footscray	1990	Hoppers Crossing *	1993	Braybrook
2008	Spotswood	1933	Parkside	1989	Hoppers Crossing *	1992	Hoppers Crossing
2007	Spotswood	1932	Riverside	1988	St Albans *	1991	Altona City
2006	Port Melbourne Colts	1931	Parkside	1987	St Albans *	1990	Port Melbourne Colts
2005	Port Melbourne Colts	DIVICION	ONE (Reserves)	1986	St Albans *	1989	Ascot Vale
2004	Hoppers Crossing	2012	Altona	1985	St Albans *	1988	Coburg Districts
2003	Parkside	2012	Sunshine	1984	Deer Park *	1987	E.H.S.E.S
2002	Hoppers Crossing	2010	Albion	1983	West Footscray *	1986	North Sunshine
2001	St Albans	2009	Albion	1982	West Footscray *	1951	Altona
2000	Parkside	2008	Sunshine	1981	Spotswood * Spotswood *	1950	Maidstone
1999	Port Melbourne Colts	2007	Hoppers Crossing	1980 1979	West Footscray *	1949	North Footscray
1998 1997	Port Melbourne Colts Yarraville	2006	Hoppers Crossing	1978	Deer Park *	1949	6th Melb Scouts ^^
1997	Parkside	2005	St Albans	1977	Braybrook *	1948	Spotswood
1995	Spotswood	2004	Spotswood	1976	Braybrook *	1947	Altona
1994	Deer Park	2003	St Albans	1975	Albion *	1946	Essendon Districts
1993	Spotswood	2002	Spotswood	1974	Albion *	1945	Essendon Districts
1992	Seddon	2001	Spotswood	1973	West Footscray *	1944	Spotswood
1991	Seddon	2000	Port Melbourne Colts	1972	Footscray 4th *	1943 1942	Newport CYMS Kingsville
1990	Spotswood	1999	Parkside	1971	Spotswood	1942	West Footscray
1989	St Albans	1998	Port Melbourne Colts	1970	Braybrook	1941	South Footscray
1988	St Albans	1997	Yarraville	1969	Braybrook	1939	Victor Socials
1987	Spotswood	1996	Parkside	1968	Seddon	1939	North Footscray
1986	Albion	1995	Port Melbourne Colts	1967	Spotswood	1937	South Footscray
1985	Albion	1994	Parkside	1966	Spotswood	1936	Braybrook
1984	Spotswood	1993	West Footscray	1965	Spotswood	1935	Baptists C of C
1983	North Footscray	1992	St Albans	1964	Spotswood	1933	Newells
1982	West Footscray	1991	Spotswood	1963	West Footscray	1934	Newells
1981	Parkside	1990	St Albans	1962	F&Y Socials	DIVISION	TWO (Reserves)
1980	North Footscray	1989	St Albans	1961	Braybrook	2012	Yarraville Seddon
1979	Braybrook	1988 1987	Albion	1960	Braybrook	2011	Parkside
1978	North Footscray	1987	Sunshine YCW	1959	Braybrook	2010	Albanvale
1977	Spotswood	1985	Sunshine YCW	1958	Kingsville	2009	Parkside
1976	Seddon	1985	West Footscray West Footscray	1957	Sunshine	2008	North Footscray
1975	Braybrook	1983	Deer Park	1956	West Footscray	2007	West Footscray
1974	Braybrook	1982	Sunshine YCW	1955	West Footscray	2006	Glenorden
1973	Braybrook	1981	Sunshine YCW	1954 1953	West Footscray	2005	Altona
1972	Spotswood	1980	North Footscray		West Footscray	2004	Glenorden
1971	Spotswood	1979	Albion	1952 1951	Braybrook Spotswood	2003	Glenorden
1970	West Footscray	1978	Braybrook	1951	Spotswood	2002	North Footscray
1969	St Albans	1977	Kingsville	1930	Spotswood	2001	North Footscray
1968	Spotswood	1976	Albion	1948	Newport	2000	North Sunshine
1967	Parkside	1975	Albion	1947	West Footscray	1999	North Footscray
1966	St Albans	1974	Braybrook	1946	Spotswood	1998	North Footscray
1965	Albion	1973	Parkside	1945	West Footscray	1997	St Albans
1964	Kingsville	1972	Parkside	1944	West Footscray	1996	North Melb & Kensington
1963	F&Y Socials	1971	Kingsville	1943	West Footscray	1995	Sunshine YCW
1962	Parkside	1970	Albion	1942	Braybrook	1994	Sunshine YCW
1961	F&Y Socials	1969	Spotswood	1941	Spotswood	1993	Central Altona
1960	F&Y Socials	1968	Albion	1940	West Footscray	1992	Hoppers Crossing
1959 1958	F&Y Socials	1967	West Footscray	1939	West Footscray	1991	Sunshine Heights
1956	Spotswood Parkside	DIVICION	ONE (U18)	1938	West Footscray	1990	North Sunshine
1956	Braybrook	2012	Hoppers Crossing	1937	North Footscray	1989	Ascot Vale
1955	Braybrook	2012	Hoppers Crossing	1936	North Footscray	1988	Central Altona
1954	Braybrook	2011	Hoppers Crossing	DIVICION	TWO (Seniors)	1987	East Brunswick
1953	Seddon	2009	Werribee Juniors	2012	Yarraville Seddon	1986	Seddon
1952	Braybrook	2008	Werribee Juniors	2012	Deer Park	DIVISION	TWO (U18)
1951	Parkside	2007	Altona	2010	North Footscray	2012	Hoppers Crossing
1950	Seddon	2006	Williamstown Juniors	2009	Deer Park	2011	Point Cook
1949	Parkside	2005	Werribee Juniors	2008	Sunshine Heights	2010	St Albans
1948	Parkside	2004	Spotswood	2007	West Footscray	2009	Albion
1947	West Footscray	2003	Spotswood	2006	Glenorden	2008	Werribee Juniors
1946	Braybrook	2002	Spotswood	2005	Altona	2008	Parkside ++
1945	Braybrook	2001	Spotswood	2004	Altona	2007	Altona
1944	Braybrook	2000	Werribee Juniors	2003	North Sunshine	2006	Albanvale
1943	Kingsville	1999	Werribee Juniors	2002	Kensington Hill	2005	North Footscray
1942	Braybrook	1998	Werribee Juniors	2001	Seddon - Yarraville	1995	East Brunswick
1941	ICI (Deer Park)	1997	Werribee Juniors	2000	Yarraville	1994	Seddon
1940	ICI (Deer Park)	1996	Port Melbourne Colts	1999	Braybrook	1993	Newport
1939	ICI (Deer Park)	1995	Port Melbourne Colts	1998	Seddon - Yarraville	1990	Albion +
		* 18A con	anotition conducted as 17A com	notition ** Doth	18A & 17A competition conducted		

^{* 18}A competition conducted as 17A competition ** Both 18A & 17A competition conducted + 18B competition conducted as 17B competition ++ 17C competition conducted ^^ Division Two (Section Two) competition conducted



SENIOR PREMIERS

1989 1989 1988 1988 1987 1986 1985 1984 1983 1982 1981 1980 1979	North Sunshine + A.N.B.Y. ++ St Bernards + Yarraville Boys ++ Hoppers Crossing + Sunshine Heights + A.N.B.Y. + St Bernards + Braybrook + Sunshine YCW + Wembley Park + Sunshine YCW + Parkside +	DIVISION 1998 1997 1996 1995 1994 1993 1992 1991 1990 1989 1988	Sunshine Heights Braybrook West Newport Newport Flemington North Melb & Kensington Glenorden Wembley Park Braybrook Laverton Sunshine Heights	1993 1992 1991 1990 1989 1988 A3 (Ope 1995 1994 1993 1992 1991	Newport Glenorden Wyndhamvale A.N.B.Y RAAF Laverton Sandridge n Age) St Albans Albion St Albans St Albans St Albans	1983 1982 1981 1980 1979 1978 A4 (Oper 1985 1984 1983 A5 (Oper 1985	Port Melbourne Colts Port Melbourne Colts Braybrook n Age)
1981 1980 1979 1978 1977	Wembley Park + Sunshine YCW + Parkside + KYMCA + A.N.B.Y. +	1989 1988 DIVISION 1998	Laverton Sunshine Heights THREE (Reserves) Flemington	1993 1992 1991 1990 1989	St Albans St Albans St Albans St Albans St Albans		•
1976 1975 1974 1972	Yarraville Boys + Parkside + KYMCA + Braybrook +	1997 1996 1995 1994	Albanvale Werribee Amateurs Albanvale Laverton	1988 1987 1985 1984	St Albans Seddon Port Melbourne Colts E.H.S.E.S		

^{* 18}A competition conducted as 17A competition ** Both 18A & 17A competition conducted + 18B competition conducted as 17B competition ++ 17C competition conducted ^^ Division Two (Section Two) competition conducted



JUNIOR PREMIERS

Under 1	16A	2007	St Albans	1993	Williamstown Juniors	1978	West Footscray
2012	Williamstown Juniors	2006	Werribee Centrals	1992	Spotswood	1977	Crossroads
2011	Altona Juniors	2005	Werribee Juniors			1976	Crossroads
2010	Hoppers Crossing	2004	Hoppers Crossing	Under 1		1975	Parkside
2009	Williamstown Juniors	2003	Wyndhamvale Juniors	2010	Williamstown Juniors	1974	Yarraville Boys
2008	St Bernards	2002	Sunshine Kangaroos	2009	Williamstown Juniors	1973	Sunshine
2007	Werribee Juniors	2001	Deer Park	2008	Williamstown Juniors	1972	West Footscray
2006	Altona Juniors	2000	Albanvale	2007	Williamstown Juniors		,
2005	Hoppers Crossing	1999	West Footscray	1995	Hoppers Crossing	Under 15	
2004	Werribee Juniors	1998	Sunshine Heights	1994	St Albans	1989	Sunshine YCW
2003	Werribee Juniors	1997	Werribee Juniors	1993	Werribee Juniors	1988	Braybrook
2002	Spotswood	1996	Yarraville Juniors	Hardan 4		1987	Nth Melb & Kensington
2001	St Bernards	1995	Williamstown Juniors	Under 1		1986	Wembley Park
2000	Spotswood	1994	Spotswood	2012	Hoppers Crossing	1985	North Footscray
1999	St Bernards	1993	Albanvale	2011	Hoppers Crossing	1984	West Footscray
1998	Werribee Juniors	1992	Sunshine YCW	1992	Hoppers Crossing		-
1997	Werribee Juniors	1991	Altona City Juniors	1991	Werribee Juniors	Under 15	
1996	St Bernards	1991	Parkside	1990	Melton Juniors	1988	Altona City
1995	St Albans	1971	KYMCA	1989	St Bernards	Under 14	IA.
				1988	Werribee Juniors	2012	Yarraville Seddon
1994	St Bernards	1969	Braybrook YCW	1987	St Bernards	2012	Hoppers Crossing
1993	St Bernards	1968	KYMCA	1986	Werribee Juniors	2011	Werribee Juniors
1992	Werribee Juniors	1967	Braybrook	1985	St Bernards		
1991	Werribee Juniors	1966	ICI (Deer Park)	1984	St Albans	2009	Altona Juniors
1990	St Bernards	1965	F&Y Socials	1983	St Albans	2008	Williamstown Juniors
1971	Altona NBY	1964	North Footscray	1982	Deer Park	2007	Spotswood
1970	Spotswood	1963	Braybrook	1981	Spotswood	2006	St Bernards
1969	Spotswood	1962	F.T.C.O.D	1980	Deer Park	2005	Werribee Juniors
1968	Spotswood	1961	Sunshine YCW	1979	Spotswood	2004	Altona Juniors
1967	Spotswood	1960	Seddon	1978	Spotswood	2003	Werribee Juniors
1966	Seddon	Under 1	60	1977	West Footscray	2002	Spotswood
1965	Seddon		North Footscray	1976	West Footscray	2001	Werribee Juniors
1964	Spotswood	2012	Glenorden	1975	Braybrook	2000	St Bernards
1963	Spotswood	2011		1974	Spotswood	1999	St Bernards
1962	Spotswood	2010	Altona Juniors	1973	Spotswood	1998	Altona Juniors
1961	FFC 4ths	2009	Glenorden	1972	St Pauls	1997	Werribee Juniors
1960	Spotswood	2008	Altona Juniors			1996	St Bernards
1959	Spotswood	2007	Werribee Juniors	Under 1	5B	1995	St Bernards
1958	FFC 5th XVII	2006	Deer Park	1990	Seddon	1994	St Bernards
1957	FFC 5th XVII	2005	Parkside	1989	West Footscray	1993	St Albans
1956	FFC 5th XVII	2004	Western Magpies	1988	North Sunshine	1992	Albanvale
1955	FFC 5th XVII	2002	Albion	1987	Deer Park	1991	Hoppers Crossing
1954	West Footscray	2001	Hoppers Crossing	1986	St Albans	1990	Werribee Juniors
	•	2000	Werribee Juniors	1985	West Footscray	1989	Werribee Juniors
Under 1		1999	Werribee Juniors	1984	Hoppers Crossing	1971	Albion
2012	Yarraville Seddon	1998	Werribee Juniors	1983	Albion	1970	Spotswood
2011	Albion	1997	Nth Melb & Kensington	1982	Wembley Park	1969	Brooklyn
2010	Wyndhamvale Juniors	1996	Rockbank	1981	Wembley Park	1968	Spotswood
2009	Wyndhamvale Juniors	1995	Seddon	1980	Seddon	1967	Spotswood
2008	Werribee Juniors	1994	Yarraville Boys	1979	Parkside	1966	Sunshine



JUNIOR PREMIERS

Under 1	4B	1988	Werribee Juniors	Under 1	2B	1986	St Albans
2012	Deer Park	1987	St Albans	2012	Flemington Juniors	1985	St Albans
2011	Yarraville Seddon	1986	Werribee Juniors	2011	Altona Juniors	1984	Melton Juniors
2010	Caroline Springs	1985	St Bernards	2010	Flemington Juniors	1983	St Albans
2009	Deer Park	1984	St Bernards	2009	St Albans	1982	St Albans
2008	Caroline Springs	1983	St Bernards	2008	Deer Park	1981	St Albans
2007	Flemington Juniors	1982	Parkside	2007	Albion	1980	Albion
2006	St Albans	1981	A.N.B.Y	2006	Albanvale	1979	Albion
2005	Flemington Juniors			2005	Port Melbourne Colts	1978	Deer Park
		1980	Spotswood				
2004	Yarraville Juniors	1979	Crossroads	2004	Albanvale	1977	Albion
2003	Wyndhamvale Juniors	1978	Spotswood	2003	Albion	1976	West Footscray
2002	Werribee Juniors	1977	Crossroads	2002	Albion	1975	Crossroads
2001	Western Magpies	1976	KYMCA	2001	Western Magpies	1974	Spotswood
2000	Werribee Juniors			2000	Hoppers Crossing	1973	KYMCA
		1975	Deer Park				
1999	North Sunshine	1974	Braybrook	1999	Werribee Juniors	1972	KYMCA
1998	Wyndhamvale Juniors	1973	Braybrook	1998	Hoppers Crossing	11144	
1997	West Footscray	1972	Braybrook	1997	Rockbank	Under 11	
1996	Deer Park	10.2	2.0,2.001.	1996	Wyndhamvale Juniors	2012	Old Westbourne
1995	St Albans	Under 13	В	1995	Seddon	2011	Old Westbourne
1994		2012	Old Westbourne	1994		2010	Hoppers Crossing
	Altona City Juniors				Spotswood	2009	Yarraville Seddon
1993	Glenorden	2011	Point Cook	1993	Flemington Juniors	2008	Werribee Juniors
1992	Altona City Juniors	2010	Williamstown Juniors	1992	St Albans		
1991	Spotswood	1990	West Footscray	1991	Deer Park	2007	Hoppers Crossing
1971	Sunshine	1989	Deer Park			2006	Old Westbourne
1970	St Albans	1988	Albion	Under 1	2C	2005	Yarraville Juniors
				2012	North Footscray	2004	Werribee Juniors
1969	Seddon	1987	St Albans	2011	Williamstown Juniors	1991	St Albans
1968	Braybrook YCW	1986	Parkside	2010	Glenorden		
1967	West Footscray	1985	St Albans			1990	St Albans
1966	Spotswood	1984	Hoppers Crossing	2009	Caroline Springs	1989	Deer Park
	.,	1983	St Albans	2008	North Footscray	1988	Albion
Under 1	4C	1982		2007	Altona Juniors	1987	Albanvale
2012	Albion		West Footscray	2006	Sunshine	1986	Albion
2011	Williamstown Juniors	1981	Seddon	2005	Deer Park	1985	Port Melbourne Colts
		1980	Seddon				
2010	Werribee Juniors	1979	West Footscray	2004	St Bernards	1984	Werribee Juniors
2009	Glenorden	1978	Kingsville	2003	North Footscray	1983	St Albans
2008	North Sunshine		Sunshine YCW	2002	Parkside	1982	St Albans
2007	Glenorden	1977		2001	Albion	1981	St Albans
2006	Sunshine	1976	Albion	2000	Western Magpies	1980	Deer Park
		1974	Crossroads				
2005	Western Magpies	1972	Yarraville Boys	1999	Yarraville Juniors	1979	St Albans
2004	Werribee Centrals			1998	Wyndhamvale Juniors	1978	Kingsville
2003	Sunshine Heights	Under 13	C	1997	Kealba	1977	Yarraville Boys
2002	Hoppers Crossing	1990	Nth Melb & Kensington	1996	Sunshine Heights	1976	Albion
2000	St Bernards	1989	West Newport Juniors	1995	A.N.B.Y.	1975	St Albans
1999	Flemington Juniors		•	1994	Seddon	1974	Crossroads
		1988	Port Melbourne Colts				
1998	North Footscray	1987	West Footscray	1993	East Brunswick	1972	St Pauls
1997	North Footscray	1986	Braybrook	1992	Flemington	11144	•
1996	North Sunshine	1985	Wembley Park	1991	Altona City Juniors	Under 11	
1995	St Albans	1984	Williamstown Juniors			2009	Hoppers Crossing
1994	West Footscray	1304	Williamstown Juliois	Under 1	2D	2007	Altona Juniors
		Under 12	Λ	2008	Williamstown Juniors	1990	Spotswood
1993	North Sunshine					1989	Wyndhamvale
1992	Newport	2012	St Bernards	Under 1	1A		•
1991	Flemington	2011	Williamstown Juniors	2012	Werribee Districts	1988	Spotswood
		2010	St Bernards	2011	Williamstown Juniors	1987	West Newport
Under 1		2009	St Bernards	2011	Caroline Springs	1986	St Brendans
2010	Spotswood	2008	Werribee Juniors		, 0	1985	Port Melbourne Colts
2009	St Bernards			2009	St Bernards	1984	Sunshine Heights
2008	Point Cook	2007	Altona Juniors	2008	Williamstown Juniors	1004	Janonino Horgitto
2007	St Bernards	2006	Hoppers Crossing	2007	Williamstown Juniors	Under 10	Α
		2005	Williamstown Juniors	2006	Altona Juniors	1979	Albion
2006	St Bernards	2004	St Bernards	2005	Williamstown Juniors	1978	A.N.B.Y.
2005	Glenorden	2003	Werribee Juniors			1978	A.N.B.Y.
2004	Altona Juniors	2003		2004	Altona Juniors	Under 9A	
2003	Wyndhamvale Juniors		Altona Juniors	2003	Williamstown Juniors		
1996	Hoppers Crossing	2001	Werribee Juniors	2002	Werribee Juniors	1983	St Albans
		2000	Spotswood	2001	Werribee Juniors	1982	St Albans
1995	Altona City Juniors	1999	Werribee Juniors	2000	Werribee Juniors	1981	St Albans
1994	Werribee Juniors	1998	St Bernards			1980	Deer Park
1993	St Albans			1999	Williamstown Juniors	1000	200
		1997	St Bernards	1998	Altona Juniors	Under 9E	
Under 1	3A	1996	St Bernards	1997	St Bernards	1983	St Albans
2012	Williamstown Juniors	1995	Werribee Juniors	1996	Werribee Juniors		
2011	Yarraville Seddon	1994	Werribee Juniors	1995	Altona City Juniors	1982	Melton Bloods
-011			Hoppers Crossing	1994	St Albans	1981	Kingsville
2010		1002		1994	OL AIDAIIS		
2010	Altona Juniors	1993			Williamstarra Irratarra	Vende 61	la .
2009	Altona Juniors Williamstown Juniors	1992	Hoppers Crossing	1993	Williamstown Juniors	Youth Gir	
	Altona Juniors				Williamstown Juniors Hoppers Crossing	Youth Gir 2012	ls St Albans
2009	Altona Juniors Williamstown Juniors	1992	Hoppers Crossing	1993			
2009 2000 1999	Altona Juniors Williamstown Juniors Werribee Juniors Hoppers Crossing	1992 1991 1990	Hoppers Crossing Albanvale Hoppers Crossing	1993 1992 1991	Hoppers Crossing Hoppers Crossing		
2009 2000 1999 1992	Altona Juniors Williamstown Juniors Werribee Juniors Hoppers Crossing Melton Juniors	1992 1991 1990 1989	Hoppers Crossing Albanvale Hoppers Crossing Hoppers Crossing	1993 1992 1991 1990	Hoppers Crossing Hoppers Crossing Albanvale		
2009 2000 1999 1992 1991	Altona Juniors Williamstown Juniors Werribee Juniors Hoppers Crossing Melton Juniors St Albans	1992 1991 1990 1989 1988	Hoppers Crossing Albanvale Hoppers Crossing Hoppers Crossing Werribee Juniors	1993 1992 1991 1990 1989	Hoppers Crossing Hoppers Crossing Albanvale Hoppers Crossing		
2009 2000 1999 1992 1991 1990	Altona Juniors Williamstown Juniors Werribee Juniors Hoppers Crossing Melton Juniors St Albans Hoppers Crossing	1992 1991 1990 1989 1988 1971	Hoppers Crossing Albanvale Hoppers Crossing Hoppers Crossing Werribee Juniors Braybrook	1993 1992 1991 1990 1989 1988	Hoppers Crossing Hoppers Crossing Albanvale Hoppers Crossing Hoppers Crossing		
2009 2000 1999 1992 1991	Altona Juniors Williamstown Juniors Werribee Juniors Hoppers Crossing Melton Juniors St Albans	1992 1991 1990 1989 1988	Hoppers Crossing Albanvale Hoppers Crossing Hoppers Crossing Werribee Juniors	1993 1992 1991 1990 1989	Hoppers Crossing Hoppers Crossing Albanvale Hoppers Crossing		



			0000	0.11.0		4054	W II - 4	0
	N ONE (Seniors)	Occurs	2003	G. McGaw	Hoppers Crossing	1951	W. Hughes	Spotswood
1931	A.G Thomson	Scouts	2004	D. Galea	Spotswood	1952	B. Stockman	West Footscray
1932	C. Mathieson	West Footscray	2005 2006	S. Arena J. Clarke	St Albans Port Melbourne Colts	1953 1954	F. Soraghan	West Footscray
1933 1934	J. Sainsbury	Parkside 6th Melb	2006		Sunshine	1954	R. Hampel D. McLean	Kingsville F & Y Socials
1934	F. Barker J. Ryan	Seddon	2007	R. Douglas B. Julier	Port Melbourne Colts	1956	J. Cairns	Spotswood
1936	T. Laffan	Parkside	2008	D. Jacobs	Port Melbourne Colts	1957	A. Saunders	Seddon
1937	N. Honey	I.C.I	2010	T. Jenkins	St Albans	1958	F. Ambrrowy	WCYMS
1938	J. Flint	West Footscray	2010	T. Jenkins	St Albans	1958	K. Beamish	North Footscray
1939	H. Dolphin	6th Melb	2011	C. O'Keefe	Spotswood	1959	R. Walker	Braybrook
1940	K. McGrath	Seddon	2012	o. o nooio	opotomood	1960	F. Battestella	F & Y Socials
1941	E.J. Wilkinson	Seddon	DIVISIO	N ONE (Reserves)		1961	T. Barton	F & Y Socials
1942	G. McLaren	South Footscray	1967	C. Gibbons	Braybrook	1962	D. Doll	F & Y Socials
1943	D. Taylor	6th Melb	1968	C. Gibbons	Braybrook	1963	K. Jackson	West Footscray
1944	S. Fox	Parkside	1969	R. Simmons	Braybrook	1964	H. McCauliffe	Spotswood
1945	R. Cooke	6th Melb	1970	G. Hollingworth	West Footscray	1966	N. Ickeringill	Parkside
1946	A. Mathieson	Essondon Districts	1971	A. Saunders	Kingsville	1967	I. Grossman	North Footscray
1947	R. Jewell	Seddon	1972	D. Tipping	Braybrook	1968	R. Cole	F & Y Socials
1948	H. Mason	Seddon	1973	W. Trusler	Albion	1969	M. Pokrovsky	St Albans
1949	B. Murray	Parkside*	1974	G. Thompson	Seddon	1970	C. Kinniburgh	West Footscray
	B. Brown	Spotswood*	1975	J. Anderson	North Footscray	1971	W. Bates	Footscray
1950	K. Cooke	West Footscray	1976	R. Campbell	Seddon	1972	G. Hester	Spotswood ^
1951	R. Smith	Seddon	1977	A. Hall	Albion	1973	J. Ebeyer	North Footscray ^
1952	E. Spence	North Footscray	1978	J. Barker	Kingsville	1974	S. Maiola	Albion ^
1953	R. Jewell	Seddon	1979 1980	B. Hall	West Footscray	1975	G. Langlands	Spotswood ^
1954	M. Beckett	F & Y Socials	1980	P. Hockey B. Bourke	Sunshine YCW	1976	L. Giradi	St Albans ^
1955	L. Charles	West Footscray	1981		West Footscray Sunshine YCW	1977	S. Philpott	West Footscray ^
1956	H. Bolger	West Footscray	1982	M. Igoe D. Nelson	Deer Park	1978	G. Considine	Parkside ^
1957	M. Beckett	F & Y Socials	1984	L. Croft	Sunshine YCW	1979	R. Aquilina	Deer Park ^
1958	L. Anderson	Kingsville	1985	B. Kenny	Kingsville	1980	T. Lockwood	Parkside ^
1959	L. Charles	West Newport	1986	G. Bate	Albion	1981	B. Tuppen	Yarraville Boys ^
1960	A. Clough	Seddon	1987	A. Hunt	Kingsville	1982 1983	S. Ktenidis	Parkside ^ Albion ^
1961	R. Murray	North Footscray	1988	G. Bate	Albion	1984	A. Torcello A. Williams	Deer Park ^
1962	J. Gaylor	Albion	1989	G. Langlands	Spotswood	1985	S. Dalli	St Albans ^
1963	J. Charles	North Footscray	1990	W. Dalton	Spotswood	1986	M. Smyth	Deer Park ^
1964	A. Bottomley	West Newport	1991	D. Scott	Spotswood	1987	S. Johansen	West Footscray ^
1965	D. Prior	Albion	1992	L. D'Ambrosio	Seddon	1988	J. Bruzzaniti	Spotswood ^
1966	G. Saunders	Braybrook	1993	G. Sperling	Kingsville*	1989	A. Walsh	St Albans ^
1967	A. McAssey	Spotswood		L. D'Ambrosio	Seddon*	1990	P. Ballan	Werribee Juniors ^
1968	R. Smithwick	North Footscray	1994	P. Michetti	St Albans	1991	R. Musarra	Hoppers Crossing ^*
1969	D. Knight	ICI (Deer Park)	1995	R. Patterson	St Albans	1001	S. Millo	St Albans ^*
1970	R. Beattie	Parkside	1996	G. Sperling	Yarraville	1991	D. Crea	North Footscray
1971 1972	T. Flint	North Footscray	1997	D. Gill	Yarraville	1992	J. Perrone	Spotswood
1972	G. Gingell B. Priest	Kingsville Braybrook	1998	J. Ryan	Port Melbourne Colts	1993	S. Carroll	Sunshine YCW
1973	B. Chamberlain	Seddon	1999	G. Evans	Altona*	1994	S. Cobovic	Port Melbourne Colts
1974	B. Priest	Braybrook		B. McQuade	Port Melbourne Colts*	1995	J. Orsini	St Albans
1976	D. Brown	Seddon	2000	S. Balshaw	Port Melbourne Colts	1996	P. Battaglia	Hoppers Crossing
1977	J. Narres	Deer Park	2001	G. Evans	Altona	1997	C. Simpkin	Sunshine YCW
1978	L. Hawkins	Braybrook	2002	C. Clonan	Hoppers Crossing	1998	J. McCabe	Sunshine YCW
1979	A. Ebeyer	North Footscray	2003	B. Franksen	Albion	1999	R. Cassidy	Altona
1980	M. Komp	Parkside	2004	P. Eudey	Sunshine	2000	M. Caruana	Sunshine Heights
1981	J. Blyth	St Albans	2005	J. Scott	St Albans*	2001	L. Dennerley	Wyndhamvale Juniors
1982	G. Hodges	Seddon		M. Brasher	Albion*	2002	J. Charter	Albanvale
1983	R. Peterson	St Albans	2006	B. Tyquin	Hoppers Crossing	2003	S. Pace	Altona Juniors
1984	M. Hewat	Braybrook	2007	D. Coleman	Spotswood	2004	M. Cravino	Wyndhamvale
1985	P. Mildenhall	Spotswood	2008 2009	A. Moore M. Burns	Albion Port Melbourne Colts	2005	M. Nicolaides	Albion/Heights
1986	J. Theodoridis	Albion*	2009	A. Hodgetts		2006	R. Noye	Spotswood
	B. Caulfield	Wembley Park*	2010	•	Altona Spotswood*	2007	M. Hardiman	Altona
1987	P. Eudey	Spotswood*	2011	M. Ergunen A. Williams	Hoppers Crossing*	2008 2009	C. Lawson	Altona
	M. Phelan	West Footscray*	2012	B. Miller	Altona	2009	A. Vivoda	Altona Albion
1988	J. Taylor	Albion	2012	D. MIIIICI	Altolia	2010	J. McPherson M. Poland	Hoppers Crossing
1989	G. Brown	Spotswood	DIVISIO	N ONE (U18)		2011	Jessi Lampi	Point Cook
1990	S. Moss	Deer Park	1936	J. Miller	North Footscray	2012	Jessi Lailihi	FUIIL COOK
1991	S. Moss	Deer Park	1937	J. Flint	West Footscray	DIVISION	TWO (Seniors)	
1992	D. Pevitt	Spotswood	1938	M. McDonnell	West Footscray	1934	A. Self	Baptist
1993	M. Kriehn	Spotswood	1939	C. McClelland	West Footscray	1935	B. Richards	Spotswood
1994	C. McKellin	Deer Park	1940	R. Cooke	North Melb	1936	H. Hickey	South Footscray
1995	F. Zoccali	Parkside	1941	J. Watters	North Footscray	1937	W. Warden	Kingsville
1996	M. Frost	Yarraville	1942	M. Laffey	West Footscray	1938	H. Hickey	South Footscray
1997	M. Frost	Yarraville	1943	A. Mathieson	Combine	1939	G. Tribe	C.S.R
1998	A. Venner	Altona	1944	L. Reid	Spotswood	1940	A. King	St Andrews
1999	A. Venner	Altona*	1945	M. McPherson	West Footscray	1941	F. Kenny	Kingsville
	A. Thege	Spotswood*	1946	A. Greelish	Spotswood	1942	H. Hickey	South Footscray
2000	C. Barker	West Footscray*	1947	J.J. Storey	West Footscray	1943	W. Sheehan	CYMS
000:	S. Sir	Parkside*	1948	J. Jackson	Sunshine	1944	S. Bell	Yarraville Boys
2001	J. Fitzpatrick	St Albans	1949	C. Poole	Newport	1945	K. Webb	Sunshine
2002	A. Ibrahim	St Albans	1950	E. Whitten	Braybrook	1946	H. Self	Waratah



1947	S. Wallis	Waratah	1978	P. Argus	Sunshine YCW ^	A4 (Oper	ı Age)	
1948	W. McKenzie	Victor Socials	1979	M. Croft	Braybrook ^	1983	B. French	EHSES
1949	G. McCann	Williamstown Rovers	1980	G. Gay	Sunshine Juniors ^	1984	D. Barker	Kingsville
	A. McVeith	6th Melb*	1981	J. Mallia	Braybrook ^	1985	F. Cavarella	Nth Dists
1950	K. Wood	Victor Socials	1982	J. Mallia	Braybrook ^			
1951	K. Blacker	Williamstown Rovers	1983	J. Soldatis	Seddon ^	A5 (Oper		
1986	G. Kelly	Braybrook YCW	1984	P. Hamilton	St Bernards ^	1985	J. Dearaugo	Albion
1987	G. Davis	A.N.B.Y	1985	D. Deagan	St Brendans ^	Under 16	. Α	
1988	R. Pereira	Ascot Vale*	1986	J. Hobbs	Sunshine Heights ^*	1954	H. Munro	Sunshine
1000	C. Ottenbach	Ascot Vale*	1300	G. Lababidi	Sunshine Heights ^*	1954	R. Mills	Sunshine
1989	P. Michetti	Sunshine Heights	1987	M. Makhoul	East Brunswick ^			
1990	E. Muench	Port Melbourne Colts				1956	C. Cruickshank	F & Y Socials
1991	S. Rayment	North Essendon*	1988	S. Bryan	Williamstown United ^	1957	M. Cursins	Kingsville
1331	B. Tuppen	West Newport*		R. Jimeno	Albanvale ^ #	1958	R. Walker	Braybrook
1002	P. Quinn	•	1989	S. Thompson	North Sunshine ^	1959	T. Roach	Sunshine
1992 1993	D. Page	Coburg Districts Albion		J. Bouchard	Sunshine YCW ^ #	1960	G. Chalmers	Spotswood
1993	•		1990	M. Grima	Parkside ^	1961	H. Steigler	Sunshine
	S. Rayment	North Essendon	1993	A. Saliba	Albion	1962	H. Steigler	Sunshine
1994	D. Page	Albion*	1994	D. Phelps	Spotswood	1963	R. Spargo	FFC 4th
4005	M. Sammut	Ascot Vale*	1995	S. Maher	Flemington Juniors	1964	R. Williams	Spotswood
1995	D. Gray	Sunshine YCW	2005	M. Ellis	W. Footscray / Sunshine	1965	C. Briscoe	Spotswood
1996	B. Cook	Glenorden	2006	D. Mitchell	Western Magpies*	1966	R. Cole	F & Y Socials
1997	J. Rankin	Coburg Districts		A. Maki	Werribee Juniors*	1967	P. Welsh	F & Y Socials
1998	L. D'Ambrosio	Seddon/Yarraville	2007	M. Dorricott	Hoppers Crossing	1968	D. West	West Footscray
1999	P. Maynard	North Sunshine*	2008	B. Lucas	North Footscray	1969	G. Delaland	Sunshine
	S. Carroll	North Sunshine*	2009	S. Hudson	Werribee Juniors	1970	T. Hudson	Braybrook
2000	K. Robertson	Sunshine Heights	2010	J. Cameron	North Sunshine	1971	F. Mitchell	A.N.B.Y
2001	B. Evans	Seddon/Yarraville Club	2011	Jordan Lampi	Point Cook	1990	C. McMahon	East Brunswick
2002	J. McCallion	Hammerheads	2011	J. Caterino	Albanvale	1991	M. Hovey	Werribee Juniors
2003	G. Frankel	Deer Park*	2012	J. Gatellilo	Albalivale	1992	B. Baarini	Altona City Juniors
	D. Williams	North Footscray*	DIVISION	THREE (Seniors)		1993	L. Saliba	Albion
2004	D. Williams	North Footscray	1988	M. Williams	Braybrook YCW	1994	D. Blake	Werribee Juniors
2005	S. Lane	West Footscray*	1989	J. Crouch	Laverton	1995	S. Blake	Werribee Juniors
	G. Frankel	Deer Park*	1990	A. White	Wyndhamvale	1996	K. McLeish	Spotswood
2006	R. Telfer	North Sunshine	1991	A. White	Wyndhamvale	1997	W. Foley	Werribee Juniors
2007	L. Braun	Braybrook	1992	T. Phillips	Flemington	1998	J. Krainski	North Sunshine
2008	M. Kennedy	Western Magpies	1993	•	•	1999	B. Twomey	Port Melbourne Colts*
2009	N. Juegan	Parkside		B. Regan	Wembley Park	1000	D. Bonnici	St Bernards*
2010	L. Summers	Deer Park	1994	S. Zahra	Laverton	2000	F. Mastropasqua	St Bernards
2011	R. Trajkovski	Deer Park	1995	P. Barlow	Wembley Park	2001	S. Pace	Altona
2011	R. Ford	Parkside	1996	R. Moloney	West Newport	2002	C. Koutzamanis	Hoppers Crossing
2012	N. FUIU	raikside	1997	T. Fulton	Brunswick Amateurs	2002	D. Sablich	Williamstown Juniors*
DIVISION	NTWO (Reserves)		1998	K. Robertson	Sunshine Heights	2003	M. Wright	Western Magpies*
1986	D. Prior	Deer Park	DIVICION	TUDEE (December)		2004	J. Mather	Werribee Juniors
1987	K. Jackson	Sandridge		I THREE (Reserves)		2004	D. Pace	Altona Juniors
1988	M. Marmo	Central Altona	1988	K. Jackson	Sandridge	2005	D. Pace	Altona Juniors
1989	J. Vellani	Ascot Vale*	1989	E. De Francesco	Ascot Vale	2007		
	I. Montomery	Hoppers Crossing*	1990	D. Gaul	A.N.B.Y	2007	J. Fitzpatrick	Wyndhamvale Juniors *
1990	M. Flynn	Coburg Districts	1991	D. Sheldrick	North Sunshine	2000	J. Bailey Buckler	Werribee Juniors*
1991	L. Bomford	North Essendon	1992	R. Brown	Newport*	2008	T. Dean	Werribee Juniors*
1992	R. Kitchen	Hoppers Crossing		B. Evans	Newlands Coburg*	0000	L. Fairley	Williamstown Juniors*
1993	T. Jedrojewski	East Brunswick	1993	M. Harris	Wyndhamvale	2009	N. Russell	Williamstown Juniors
1994	S. lvkovic	Albion	1994	G. Greaney	North Essendon	2010	M. Zahraman	Spotswood
1995	M. Barrett	Fawkner Amateurs	1995	M. Hartshorne	Laverton	2011	P. Manivong	Altona
1996	S. Butterworth	Fawkner Amateurs	1996	G. Grist	Laverton*	2012	H. Bray	Hoppers Crossing
1990	P. Sheldon			J. Darcy	Laverton*	Under 16	R	
		Coburg Districts	1997	M. Foss	Kealba	1960	R. Wrobowleski	St Albans
1998	P. Russell	Braybrook	1998	S. Dunn	Brunswick Amateurs	1961	M. Mumford	North Footscray
1999	T. Danskin	Braybrook				1962	K. Menzies	Footscray Tech
2000	D. Murphy	Glenorden	A3 (Ope	n Age)		1963	K. Pecrotti	West Newport
2001	H. Phan	North Sunshine	1978	G. Taylor	KYMCA	1964	R. Farrelly	West Newport
2002	H. Phan	North Sunshine	1979	C. Davis	Kensington	1965		
2003	N. Pistikakis	Western Magpies	1980	G. Nuske	Kingsville	1966	J. Lang J. Lang	St Albans St Albans
2004	T. Minutolo	Coburg Districts	1981	T. Rajmajer	Albanvale		J. Lang M. Polrovski	St Albans
2005	A. Hodgetts	Altona	1982	T. Rajmajer	Albanvale	1967		
2006	T. Minutolo	Coburg Districts	1983	A. Lutterschmidt	Old Ess. Grammar	1968	M. Polrovski	St Albans
2007	M. Dolny	Albanvale	1984	S. Canov	Port Melbourne Colts	1969	D. Brown	Seddon
2008	M. Dolny	Albanvale	1985	E. Muench	Port Melbourne Colts	1970	R. Ramon	F.T.C.O.B
2009	C. Hough	Coburg Districts	1987	C. Starr	St Albans	1971	J. Hassett	St Pauls
2010	P. Growcott	Albanvale	1988	M. Woods	Albion	1991	C. Liddle	North Melb & Kens
2011	A. Haddara	Parkside*	1989	K. Jackson	Sandridge	1992	D. McFerran	St Albans
	P. Growcott	Albanvale*	1989		9	1993	J. McCutcheon	Altona City Juniors
2012	P. May	Braybrook*	1990	H. Peterson	Sandridge*	1994	P. Battaglia	Hoppers Crossing*
	M. Allouche	Yarraville Seddon*	1001	T. Trimboli	St Albans*		S. Tobin	Spotswood*
			1991	D. Anderson	Albion	1995	K. Roach	Albion
	N TWO (U18)		1992	G. Kilty	Ascot Vale	1996	C. Cusati	West Footscray
1972	G. Western	Braybrook ^	1993	J. Baars	Albion	1997	P. Carson	Werribee Juniors*
1974	R. Robinson	Kingsville ^	1994	W. Kennedy	St Albans*		D. Fitzpatrick	St Albans*
1975	T. Fox	Altona North ^		A. Bradley	RAAF Melbourne*	1998	J. Cook	Albanvale
1076								
1976	G. Murray	Yarraville Boys ^		M. Walker	RAAF Melbourne*	1999	J. Krainski	North Sunshine
1977	G. Murray B. Hitch	Yarraville Boys ^ Sunshine YCW ^	1995	M. Walker C. Green	RAAF Melbourne* Sunshine YCW	1999 2000	J. Krainski D. Tragjasi	North Sunshine North Sunshine



2001	T. Bonnett	Port Melbourne Colts	1980	D. Saunders	Seddon	2006	I. Muftarov	St Albans
2002	J. Linton	Sunshine	1981	P. Clarke	Parkside	2007	W. Leveni	Port Melbourne Colts
2003	M. Cravino	Wyndhamvale Juniors	1982	P. Philpot	West Footscray	2008	J. Humphreys	Glenorden
2004	N. Richardson	North Footscray	1983	J. Aziz	Albion	2009	D. Sloman	Albion
2005	P. Savage	Albion	1984	D. Findlay	Hoppers Crossing	2010	W. Donaldson	Glenorden
2006	S. Thurston	West Footscray	1985	D. Jones	West Footscray	2011	J. Romeo	St Albans
2007	J. Ollis	Yarraville Seddon	1986	D. Maddern	Albion	2012	H. Rocke	Flemington Juniors
2008	W. Hosking-Elliott		1987	P. Mills	St Albans	Under 14	ic.	
2009	K. Klix	North Footscray	1988	J. Karagiannis	Albanvale	1991	S. Grant	Flemington
2010	C. Craig	Flemington Juniors	1989	A. Mills	Yarraville Boys	1992	S. McGoldrick	Yarraville Boys
2011	L. Knight E. Yondemli	Yarraville Seddon* St Albans*	1990	D. Derich	Altona City Juniors	1993	S. Haw	North Sunshine
2012	L. Knight	Yarraville Seddon	Under 1	5C		1994	C. Casati	West Footscray
2012	L. Kiligiit	Tarraville Seudon	1984	R. Jovanovski	Seddon	1995	B. Hatty	West Footscray
Under 1	6C		1985	J. Haberman	Port Melbourne Colts	1996	J. Kranski	North Sunshine
1992	P. Vincent	Williamstown Juniors	1986	G. Manson	Port Melbourne Colts	1997	D. DaSilva	North Footscray
1993	S. Maher	Flemington Juniors	1987	A. Kukuljan	North Melb	1998	D. Ellis	North Footscray
1994	V. Taulufo	A.N.B.Y	1988	J. Cuzzupe	Braybrook	1998	A. Morrow	Werribee Juniors
1995	A. Kitchen	Hoppers Crossing	1989	R. Scardamaglia	Sunshine YCW	1999	M. Sani	Flemington Juniors
1996	A. Davis	Rockbank	Under	15D		2000	S. Tucker	Western Magpies
1997	J. Lockton	North Melb & Kens	1988	C. Salisbury	Altona City	2002	R. Roach	Sunshine Heights
1998	S. Garcia	Laverton	Under 1	4.6		2003	D. Jensen	Sunshine Heights
1999	J. Antonello	Werribee Juniors	1966	G. Simmons	Sunshine	2004	T. Luong	Braybrook
2000	D. Do N. Renaut	Deer Park Werribee Juniors	1967	D. Brown	Seddon	2005	S. Reilly	Sunshine
2001 2002	J. Litchfi	eld Albion	1968	T. Sgroi	Braybrook	2006	M. Eason-Jones	North Footscray
2002	C. Revell	Yarraville Juniors	1969	S. Mandics	St Pauls	2007	J. Humphreys	Glenorden
2005	B. Cooper	St. Bernards	1970	R. Davidson	West Footscray	2008	C. Utri	St Bernards
2006	A. Afewerk	Sunshine*	1971	B. Burnett	St Pauls	2009 2010	G. Trotman J. Blake	Sunshine Sunshine
2000	A. Gheorgiu	Sunshine*	1989	D. Carrington	Hoppers Crossing	2010	B. Hodge	Williamstown Juniors
2007	A. Gilmore	Point Cook	1990	L. Boehme	West Newport Juniors	2011	B. Kendall-Coyle	Sunshine
2008	H. Andrew	Sunshine	1991	L. Saliba	Albion	2012	b. Rendan-coyle	Julishilic
2009	J. Vella	Sunshine Heights	1992	C. Davis	St Bernards	Under 14	D	
2010	T. Madden	St Bernard's	1993	M. Micallef	Albanvale	1993	S Attard	St Albans
2011	J. MacDonald	Glenorden	1994	M. O'Toole	Albion	1994	N. Mallia	Sunshine Heights
2012	M. Howe	Old Westbourne	1994	A. Kitchen	Hoppers Crossing	1995	R. Jensen	Altona City Juniors
Under 1	en		1995	M. Rhodes	Albion	1995	R. Preusker	Kealba Green Gully
1993	עס G. Richardson	Seddon	1996	M. Asik	Port Melbourne Colts	1996	A. Shepherd	Hoppers Crossing
1993	M. Chansawat	Flemington Juniors	1997	J. Krainski	North Sunshine	2003	M. De Luca	Wyndhamvale Juniors
2007	D. Krywyn	Wyndhamvale Juniors	1998	A. Chiu	Altona Juniors	2004	J. Grima	Sunshine
2008	L. Larsen	St Bernards	1999	M. Coles	North Footscray	2005	E. Phasey	Point Cook
2009	J. Davies	Wyndhamvale Juniors	2000	L. Demetriou	Albanvale	2006	P. Purukamu	Parkside
2010	H. Barnett	Williamstown Juniors	2001 2002	J. Spinella	St Bernards	2006 2007	S. Parker	Flemington Juniors
			2002	B. Houli	Spotswood	2007	S. Georgiovski M. Paoli	Point Cook St Bernards
Under 1			2002	A. Peters B. Bonnacci	Yarraville Juniors St Albans	2007	J. Doyle	Flemington Juniors
1972	M. Ryan	Seddon	2003	S. Sherlock	Werribee Juniors	2008	B. Dimattina	Flemington Juniors
1973	J. Dinatale	Spotswood	2005	J. Carr	Williamstown Juniors	2010	A. Esposito	Werribee Juniors
1974	T. Crawford	F & Y Socials	2006	J. Charleston	Spotswood		•	Wellibee Juliois
1975 1976	D. Hawkins	Braybrook	2007	J. Charleston	Spotswood	Under 13	A	
1976	B. Wilson M. Croft	Braybrook Braybrook	2008	C. Matheson	Williamstown Juniors	1972	M. Lynch	Spotswood
1977	R. Brennan	St Albans	2009	P. Lenagh	Williamstown Juniors*	1973	L. Giradi	St Albans
1979	V. Diococco	Spotswood		B. Jago	Werribee Juniors*	1974	B. Wilson	Braybrook
1980	A. Taylor	Albion	2010	P. Manivong	Altona Juniors	1975	S. Drysdale	Deer Park
1981	A. Pastore	Spotswood	2011	R. Keegan	Hoppers Crossing	1976	A. Yankos	KYMCA
1982	M. Taylor	Albion	2012	M. Knezevic	Werribee Districts	1977	F. Lownden	KYMCA Spatawood
1983	D. Madigan	Deer Park	Under 1	/P		1978 1979	R. Dimartino	Spotswood St Albans
1984	A. Johnson	St Bernards	1966	J. Craig	Snotewood	1979	A. Metha	St Albans Kingsville
1985	S. Kolyniuk	St Albans	1966	J. Craig V. Mesiti	Spotswood West Footscray	1980	G. Martignago C. Beck	Deer Park
1986	F. Tripolo	St Bernards*	1968	T. Hudson	Braybrook YCW	1982	S. Delli	St Albans
	D. Enever	Hoppers Crossing*	1968	G. Rowe	Seddon	1983	A. Johnston	St Bernards
1987	A. Robertson	West Footscray	1970	J. Ebeyer	North Footscray	1984	A. Hailcs	Melton Juniors
1988	D. Galakos	Melton Juniors	1971	L. Wright	Sunshine	1985	A. Kukuljan	St Brendans
1989	L. Vasallo	St Bernards	1991	H. Theodorou	Spotswood	1986	T. Giarrizzo	Sunshine YCW
1990	P. Sullivan	Hoppers Crossing	1992	G. Lis	Deer Park	1987	W. Smith	Werribee Juniors
1991	C. Karakiozakis	West Newport Juniors	1993	C. Beazley	Altona City Juniors	1988	R. May	A.N.B.Y
1992	S. Alabacos	Werribee Juniors	1994	M. Dean	Yarraville Boys	1989	T. Tran	Albanvale
2011	T. Padgett	Altona Juniors	1995	M. Khoder	East Brunswick	1990	M. Bettin	Albion
2012	N. Williams	Hoppers Crossing* Williamstown Juniors*	1996	R. Martin	Albion	1991	D. McLean	West Fotscray
	D. Sulejmani-Blackwell	Williamstown Juliois.	1997	A. Lika	West Footscray	1992	K. Haslinger	Glenorden
Under 1	5B		1998	C. Goullet	St Bernards	1999	D. Thomas	Hoppers Crossing
1972	M. Barker	Parkside	1999	M. Formosa	Kealba	1999	J. Barling	Williamstown Juniors
1973	T. Ebeyer	North Footscray	2000	E. Sani	Flemington Juniors	1999	B. Prismall	Werribee Juniors
1974	A. Pulcini	North Altona	2001	D. Ibister	West Footscray	2000	K. Williams	Hoppers Crossing
1975	M. Molony	Kingsville	2002	A. Abdo	Albanvale	2001	B. Houli	Spotswood
1976	A. Richards	Yarraville Boys	2003	J. Fortunato	Albanvale	2009	K. Adams	Yarraville Seddon
1977	P. Argus	Sunshine YCW	2003	S. Sherlock	Werribee Juniors	2010	B. Davies	St Bernard's
1978	A. Paschalidis	West Footscray	2004	J. Attard	Albanvale	2011	B. Razlog	Hoppers Crossing
1979	A. Slattery	Parkside	2005	C. Moore	Flemington Juniors	2012	B. Siwek	Werribee Districts



Under 1		F 9 V Coninto	2001	J. Gattellaro	Deer Park	2003	D. Schibeci	Wyndhamvale Juniors
1972 1974	T. Crawford C. Knox	F & Y Socials Parkside	2002 2003	M. De Luca T. Finco	Wyndhamvale Juniors Albion*	2004 2005	J. Charleston J. McKenzie	Spotswood Altona Juniors
1974	J. Beasley	Kingsville	2003	C. Robson	St Albans*	2005	M. Boag	St Bernards
1976	C. Pagano	North Footscray	2004	S. Moyle	Albion*	2007	P. Manivong	Altona Juniors
1977	G. Bezzina	St Albans	2001	C. Dalton	Albanyale*	2007	J. Menadue	Altona Juniors
1978	M. Monty	St Albans	2005	W. Leveni	Port Melbourne Colts	2009	A. Bouris	Spotswood
1979	I. Newman	Sunshine YCW	2006	L. Maschewski	Albanyale	2010	B. Siwek	Werribee Juniors
1980	A. Abdulovski	Seddon	2007	M. Huckstepp	Caroline Springs	2011	D. Andrews	Werribee Centrals
1981	D. Madigan	Deer Park	2008	S. Cehic	Caroline Springs	2012	J. Kellett	Werribee Districts
1982	R. Chugg	Kensington	2009	Z. Curmi	Albanvale*			770771000 210011000
1983	D. Jones	West Footscray		J. Romeo	St Albans*	Under 11		
1984	G. Manson	Port Melbourne Colts	2010	M. Galea	Deer Park*	1972	P. Johns	St Pauls
1985	P. Mills	St Albans		W. Parker	Newport Power*	1974	C. Pagano	North Footscray
1986	K. Chu	North Sunshine	2011	L. Andrew	Old Westbourne	1975	J. Noye	Kingsville
1987	T. Tran	St Albans	2012	R. Vesty	Old Westbourne	1976	D. Moloney	Sunshine YCW
1988	T. Tran	Albanvale	Under 1	20		1977	A. O'Hehir	Yarraville Boys
1989	R. Evans	Melton Juniors	1991	S. Derich	A.N.B.Y	1978	D. Hoy	Parkside
1990	S. Zavalas	West Footscray	1992	R. Houcher	East Brunswick	1979	W. Roach	St Albans
1990	N. Hill	Deer Park	1993	R. Houcher	East Brunswick	1980	C. Bissett	St Albans
2011 2012	C. Bond B. Cox	Caroline Springs Wyndhamvale*	1994	A. Fonua	Seddon	1981	M. Mirikillis M. Mirikillis	Braybrook*
2012	J. Lambley	Werribee Centrals*	1994	T. Peake	West Footscray	1982	M. George	Braybrook* Kingsville
	J. Lambley	Wellinge Cellulais	1995	J. Hughes	A.N.B.Y	1983	A. Robertson	West Footscray
Under 1	3C		1996	S. McKenzie-Eyers	East Brunswick	1984	D. Micallef	St Albans
1984	J. Kavanagh	Braybrook	1997	M. Sani	Nth Melb & Kensington	1985	C. Bubeck	St Albans
1984	S. Blomeley	North Footscray	1998	B. Crossthwaith	Glenorden	1986	P. Guida	Parkside
1985	S. Brooks	Wembley Park	1999	S. Tucker	Laverton	1987	T. Tran	Albanvale
1986	B. Haviet	Seddon	2000	A. Proud	Braybrook	1988	M. Bettin	Albion
1987	R. Bromeley	North Footscray	2001	J. Tresopolos	Albion	1989	S. McGoldrick	Yarraville Boys
1988	D. Weston	Flemington	2002	D. Redfern	Braybrook	1990	D. O'Brien	Sunshine YCW
1989	L. Boehme	West Newport Juniors	2002	S. Smith	North Footscray	1991	B. Dallimore	West Footscray
1990	P. Guida	Parkside	2003 2004	D. Sawad B. Miles	North Footscray	2004	A. Anderson	Hoppers Crossing
Under 1	2A		2004	W. Hosking-Elliott	Western Magpies	2005	M. McLaughlin	Caroline Springs
1970	R. Peterson	St Albans	2005	R. Turner	Sunshine Heights	2006	W. Krithararis	Yarraville Juniors
1988	A. Brown	Deer Park	2007	B. Dimattina	Flemington Juniors	2007	L. Phillips	Yarraville Seddon
1989	L. McDonald	Deer Park	2008	J. Bennett	North Footscray	2008	L. Scarborough	Wyndhamvale Juniors
1990	S. McGoldrick	Yarraville Boys	2009	E. Kline-Marantelli	,	2009	H. Rocke	Flemington Juniors
1991	B. Power	St Albans				2010	J. Gilmore	Wyndhamvale Juniors
1992	S. Blake	Werribee Juniors	2010	X. Cassar	Hoppers Crossing	2010 2011	J. Gilmore S. Kyriazis	Wyndhamvale Juniors Caroline Springs
1992 1993	S. Blake R. O'Keefe	Werribee Juniors Hoppers Crossing						•
1992 1993 1994	S. Blake R. O'Keefe D. Bonnici	Werribee Juniors Hoppers Crossing St Bernards	2010 2011 2012	X. Cassar L. Bentley K. Bharathi	Hoppers Crossing Spotswood	2011 2012	S. Kyriazis A. Karauria-Lunt	Caroline Springs
1992 1993 1994 1995	S. Blake R. O'Keefe D. Bonnici D. Bonnici	Werribee Juniors Hoppers Crossing St Bernards St Bernards	2010 2011 2012 Under 1	X. Cassar L. Bentley K. Bharathi	Hoppers Crossing Spotswood North Footscray	2011 2012 Under 1 1	S. Kyriazis A. Karauria-Lunt	Caroline Springs Newport Power
1992 1993 1994 1995 1996	S. Blake R. O'Keefe D. Bonnici D. Bonnici K. McKenzie	Werribee Juniors Hoppers Crossing St Bernards St Bernards Altona City Juniors	2010 2011 2012	X. Cassar L. Bentley K. Bharathi	Hoppers Crossing Spotswood	2011 2012 Under 1 1 1984	S. Kyriazis A. Karauria-Lunt IC J. Zukanovic	Caroline Springs Newport Power Braybrook
1992 1993 1994 1995 1996 1997	S. Blake R. O'Keefe D. Bonnici D. Bonnici K. McKenzie J. Bingham	Werribee Juniors Hoppers Crossing St Bernards St Bernards Altona City Juniors Hoppers Crossing	2010 2011 2012 Under 1	X. Cassar L. Bentley K. Bharathi 2D J. Shell	Hoppers Crossing Spotswood North Footscray	2011 2012 Under 1 1 1984 1985	S. Kyriazis A. Karauria-Lunt IC J. Zukanovic R. Blomeley	Caroline Springs Newport Power Braybrook North Footscray
1992 1993 1994 1995 1996 1997 1998	S. Blake R. O'Keefe D. Bonnici D. Bonnici K. McKenzie J. Bingham T. Langlands	Werribee Juniors Hoppers Crossing St Bernards St Bernards Altona City Juniors Hoppers Crossing Spotswood	2010 2011 2012 Under 1 2008	X. Cassar L. Bentley K. Bharathi 2D J. Shell	Hoppers Crossing Spotswood North Footscray	2011 2012 Under 1 1 1984 1985 1986	S. Kyriazis A. Karauria-Lunt 1C J. Zukanovic R. Blomeley D. Weston	Caroline Springs Newport Power Braybrook North Footscray St Brendans
1992 1993 1994 1995 1996 1997 1998 1999	S. Blake R. O'Keefe D. Bonnici D. Bonnici K. McKenzie J. Bingham T. Langlands B. Sutcliffe	Werribee Juniors Hoppers Crossing St Bernards St Bernards Altona City Juniors Hoppers Crossing Spotswood Port Melbourne Colts	2010 2011 2012 Under 1 2008 Under 1	X. Cassar L. Bentley K. Bharathi 2D J. Shell	Hoppers Crossing Spotswood North Footscray Werribee Juniors	2011 2012 Under 1 1 1984 1985 1986 1987	S. Kyriazis A. Karauria-Lunt IC J. Zukanovic R. Blomeley D. Weston D. Marnell	Caroline Springs Newport Power Braybrook North Footscray St Brendans Yarraville Boys
1992 1993 1994 1995 1996 1997 1998 1999 2000	S. Blake R. O'Keefe D. Bonnici D. Bonnici K. McKenzie J. Bingham T. Langlands B. Sutcliffe B. Houli	Werribee Juniors Hoppers Crossing St Bernards St Bernards Altona City Juniors Hoppers Crossing Spotswood Port Melbourne Colts Spotswood	2010 2011 2012 Under 1 2008 Under 1 1972	X. Cassar L. Bentley K. Bharathi 2D J. Shell 1A G. Jenwick	Hoppers Crossing Spotswood North Footscray Werribee Juniors Parkside Deer Park KYMCA*	2011 2012 Under 1 : 1984 1985 1986 1987 1988	S. Kyriazis A. Karauria-Lunt IC J. Zukanovic R. Blomeley D. Weston D. Marnell H. Theodorou	Caroline Springs Newport Power Braybrook North Footscray St Brendans Yarraville Boys Spotswood
1992 1993 1994 1995 1996 1997 1998 1999 2000 2001	S. Blake R. O'Keefe D. Bonnici D. Bonnici K. McKenzie J. Bingham T. Langlands B. Sutcliffe B. Houli B. Bonacci	Werribee Juniors Hoppers Crossing St Bernards St Bernards Altona City Juniors Hoppers Crossing Spotswood Port Melbourne Colts Spotswood St Albans	2010 2011 2012 Under 1 2008 Under 1 1972 1973	X. Cassar L. Bentley K. Bharathi 2D J. Shell 1A G. Jenwick D. Nelson A. Yankos A. Newman	Hoppers Crossing Spotswood North Footscray Werribee Juniors Parkside Deer Park	2011 2012 Under 1: 1984 1985 1986 1987 1988 1990	S. Kyriazis A. Karauria-Lunt IC J. Zukanovic R. Blomeley D. Weston D. Marnell H. Theodorou J. Carroll	Caroline Springs Newport Power Braybrook North Footscray St Brendans Yarraville Boys Spotswood Spotswood
1992 1993 1994 1995 1996 1997 1998 1999 2000 2001 2002	S. Blake R. O'Keefe D. Bonnici D. Bonnici K. McKenzie J. Bingham T. Langlands B. Sutcliffe B. Houli B. Bonacci C. Ward	Werribee Juniors Hoppers Crossing St Bernards St Bernards Altona City Juniors Hoppers Crossing Spotswood Port Melbourne Colts Spotswood St Albans Spotswood	2010 2011 2012 Under 1 2008 Under 1 1972 1973 1974	X. Cassar L. Bentley K. Bharathi 2D J. Shell 1A G. Jenwick D. Nelson A. Yankos A. Newman S. Moss	Hoppers Crossing Spotswood North Footscray Werribee Juniors Parkside Deer Park KYMCA* Port Melbourne Colts* Crossroads	2011 2012 Under 1: 1984 1985 1986 1987 1988 1990 2007	S. Kyriazis A. Karauria-Lunt IC J. Zukanovic R. Blomeley D. Weston D. Marnell H. Theodorou J. Carroll B. Redfern	Caroline Springs Newport Power Braybrook North Footscray St Brendans Yarraville Boys Spotswood Spotswood Braybrook
1992 1993 1994 1995 1996 1997 1998 1999 2000 2001 2002 2003	S. Blake R. O'Keefe D. Bonnici D. Bonnici K. McKenzie J. Bingham T. Langlands B. Sutcliffe B. Houli B. Bonacci C. Ward J. Carr	Werribee Juniors Hoppers Crossing St Bernards St Bernards Altona City Juniors Hoppers Crossing Spotswood Port Melbourne Colts Spotswood St Albans	2010 2011 2012 Under 1 2008 Under 1 1972 1973 1974	X. Cassar L. Bentley K. Bharathi 2D J. Shell 1A G. Jenwick D. Nelson A. Yankos A. Newman S. Moss G. Lawrence	Hoppers Crossing Spotswood North Footscray Werribee Juniors Parkside Deer Park KYMCA* Port Melbourne Colts* Crossroads West Footscray	2011 2012 Under 1: 1984 1985 1986 1987 1988 1990 2007 2009	S. Kyriazis A. Karauria-Lunt IC J. Zukanovic R. Blomeley D. Weston D. Marnell H. Theodorou J. Carroll B. Redfern B. Lester	Caroline Springs Newport Power Braybrook North Footscray St Brendans Yarraville Boys Spotswood Spotswood
1992 1993 1994 1995 1996 1997 1998 1999 2000 2001 2002	S. Blake R. O'Keefe D. Bonnici D. Bonnici K. McKenzie J. Bingham T. Langlands B. Sutcliffe B. Houli B. Bonacci C. Ward	Werribee Juniors Hoppers Crossing St Bernards St Bernards Altona City Juniors Hoppers Crossing Spotswood Port Melbourne Colts Spotswood St Albans Spotswood Williamstown Juniors	2010 2011 2012 Under 1 2008 Under 1 1972 1973 1974 1975 1976 1977	X. Cassar L. Bentley K. Bharathi 2D J. Shell 1A G. Jenwick D. Nelson A. Yankos A. Newman S. Moss G. Lawrence A. Metha	Hoppers Crossing Spotswood North Footscray Werribee Juniors Parkside Deer Park KYMCA* Port Melbourne Colts* Crossroads West Footscray St Albans	2011 2012 Under 1: 1984 1985 1986 1987 1988 1990 2007 2009 Under 10	S. Kyriazis A. Karauria-Lunt 1C J. Zukanovic R. Blomeley D. Weston D. Marnell H. Theodorou J. Carroll B. Redfern B. Lester	Caroline Springs Newport Power Braybrook North Footscray St Brendans Yarraville Boys Spotswood Spotswood Braybrook North Footscray
1992 1993 1994 1995 1996 1997 1998 1999 2000 2001 2002 2003 2004	S. Blake R. O'Keefe D. Bonnici D. Bonnici K. McKenzie J. Bingham T. Langlands B. Sutcliffe B. Houli B. Bonacci C. Ward J. Carr L. Mitchell	Werribee Juniors Hoppers Crossing St Bernards St Bernards Altona City Juniors Hoppers Crossing Spotswood Port Melbourne Colts Spotswood St Albans Spotswood Williamstown Juniors St Bernards	2010 2011 2012 Under 1 2008 Under 1 1972 1973 1974 1975 1976 1977 1978	X. Cassar L. Bentley K. Bharathi 2D J. Shell 1A G. Jenwick D. Nelson A. Yankos A. Newman S. Moss G. Lawrence A. Metha C. Haber	Hoppers Crossing Spotswood North Footscray Werribee Juniors Parkside Deer Park KYMCA* Port Melbourne Colts* Crossroads West Footscray St Albans Crossroads	2011 2012 Under 1: 1984 1985 1986 1987 1988 1990 2007 2009 Under 10:	S. Kyriazis A. Karauria-Lunt C J. Zukanovic R. Blomeley D. Weston D. Marnell H. Theodorou J. Carroll B. Redfern B. Lester M. Shepperbottor	Caroline Springs Newport Power Braybrook North Footscray St Brendans Yarraville Boys Spotswood Spotswood Braybrook North Footscray
1992 1993 1994 1995 1996 1997 1998 1999 2000 2001 2002 2003 2004 2005	S. Blake R. O'Keefe D. Bonnici D. Bonnici K. McKenzie J. Bingham T. Langlands B. Sutcliffe B. Houli B. Bonacci C. Ward J. Carr L. Mitchell J. Charleston	Werribee Juniors Hoppers Crossing St Bernards St Bernards Altona City Juniors Hoppers Crossing Spotswood Port Melbourne Colts Spotswood St Albans Spotswood Williamstown Juniors St Bernards Spotswood	2010 2011 2012 Under 1 2008 Under 1 1972 1973 1974 1975 1976 1977 1978 1979	X. Cassar L. Bentley K. Bharathi 2D J. Shell 1A G. Jenwick D. Nelson A. Yankos A. Newman S. Moss G. Lawrence A. Metha C. Haber J. Aziz	Hoppers Crossing Spotswood North Footscray Werribee Juniors Parkside Deer Park KYMCA* Port Melbourne Colts* Crossroads West Footscray St Albans Crossroads Albion	2011 2012 Under 1: 1984 1985 1986 1987 1988 1990 2007 2009 Under 10	S. Kyriazis A. Karauria-Lunt 1C J. Zukanovic R. Blomeley D. Weston D. Marnell H. Theodorou J. Carroll B. Redfern B. Lester	Caroline Springs Newport Power Braybrook North Footscray St Brendans Yarraville Boys Spotswood Spotswood Braybrook North Footscray
1992 1993 1994 1995 1996 1997 1998 1999 2000 2001 2002 2003 2004 2005	S. Blake R. O'Keefe D. Bonnici D. Bonnici K. McKenzie J. Bingham T. Langlands B. Sutcliffe B. Houli B. Bonacci C. Ward J. Carr L. Mitchell J. Charleston L. Hunter A. Weaven-Cahill T. Madden	Werribee Juniors Hoppers Crossing St Bernards St Bernards Altona City Juniors Hoppers Crossing Spotswood Port Melbourne Colts Spotswood St Albans Spotswood Williamstown Juniors St Bernards Spotswood Williamstown Juniors* Williamstown Juniors* St Bernards*	2010 2011 2012 Under 1 2008 Under 1 1972 1973 1974 1975 1976 1977 1978 1979 1980	X. Cassar L. Bentley K. Bharathi 2D J. Shell 1A G. Jenwick D. Nelson A. Yankos A. Newman S. Moss G. Lawrence A. Metha C. Haber J. Aziz M. Jones	Hoppers Crossing Spotswood North Footscray Werribee Juniors Parkside Deer Park KYMCA* Port Melbourne Colts* Crossroads West Footscray St Albans Crossroads Albion Sunshine Juniors	2011 2012 Under 1: 1984 1985 1986 1987 1988 1990 2007 2009 Under 10:	S. Kyriazis A. Karauria-Lunt C J. Zukanovic R. Blomeley D. Weston D. Marnell H. Theodorou J. Carroll B. Redfern B. Lester M. Shepperbottor C. Regan	Caroline Springs Newport Power Braybrook North Footscray St Brendans Yarraville Boys Spotswood Spotswood Braybrook North Footscray
1992 1993 1994 1995 1996 1997 1998 1999 2000 2001 2002 2003 2004 2005 2006	S. Blake R. O'Keefe D. Bonnici D. Bonnici K. McKenzie J. Bingham T. Langlands B. Sutcliffe B. Houli B. Bonacci C. Ward J. Carr L. Mitchell J. Charleston L. Hunter A. Weaven-Cahill T. Madden O. Abou-Zeid	Werribee Juniors Hoppers Crossing St Bernards St Bernards Altona City Juniors Hoppers Crossing Spotswood Port Melbourne Colts Spotswood St Albans Spotswood Williamstown Juniors St Bernards Spotswood Williamstown Juniors* Williamstown Juniors* St Bernards* Spotswood*	2010 2011 2012 Under 1 2008 Under 1 1972 1973 1974 1975 1976 1977 1978 1979 1980 1981	X. Cassar L. Bentley K. Bharathi 2D J. Shell 1A G. Jenwick D. Nelson A. Yankos A. Newman S. Moss G. Lawrence A. Metha C. Haber J. Aziz M. Jones T. Ewer	Hoppers Crossing Spotswood North Footscray Werribee Juniors Parkside Deer Park KYMCA* Port Melbourne Colts* Crossroads West Footscray St Albans Crossroads Albion Sunshine Juniors Deer Park	2011 2012 Under 1: 1984 1985 1986 1987 1988 1990 2007 2009 Under 10: 1978 1979 Under 9/	S. Kyriazis A. Karauria-Lunt C J. Zukanovic R. Blomeley D. Weston D. Marnell H. Theodorou J. Carroll B. Redfern B. Lester M. Shepperbottor C. Regan	Caroline Springs Newport Power Braybrook North Footscray St Brendans Yarraville Boys Spotswood Spotswood Braybrook North Footscray n Kensington Albanvale
1992 1993 1994 1995 1996 1997 1998 1999 2000 2001 2002 2003 2004 2005 2006	S. Blake R. O'Keefe D. Bonnici D. Bonnici K. McKenzie J. Bingham T. Langlands B. Sutcliffe B. Houli B. Bonacci C. Ward J. Carr L. Mitchell J. Charleston L. Hunter A. Weaven-Cahill T. Madden O. Abou-Zeid P. Manivong	Werribee Juniors Hoppers Crossing St Bernards St Bernards Altona City Juniors Hoppers Crossing Spotswood Port Melbourne Colts Spotswood St Albans Spotswood Williamstown Juniors St Bernards Spotswood Williamstown Juniors* St Bernards Spotswood Williamstown Juniors* St Bernards* Spotswood* Altona Juniors	2010 2011 2012 Under 1 2008 Under 1 1972 1973 1974 1975 1976 1977 1978 1979 1980 1981 1982	X. Cassar L. Bentley K. Bharathi 2D J. Shell 1A G. Jenwick D. Nelson A. Yankos A. Newman S. Moss G. Lawrence A. Metha C. Haber J. Aziz M. Jones T. Ewer S. Bishop	Hoppers Crossing Spotswood North Footscray Werribee Juniors Parkside Deer Park KYMCA* Port Melbourne Colts* Crossroads West Footscray St Albans Crossroads Albion Sunshine Juniors Deer Park St Albans	2011 2012 Under 1: 1984 1985 1986 1987 1988 1990 2007 2009 Under 10: 1978 1979	S. Kyriazis A. Karauria-Lunt C J. Zukanovic R. Blomeley D. Weston D. Marnell H. Theodorou J. Carroll B. Redfern B. Lester M. Shepperbottor C. Regan	Caroline Springs Newport Power Braybrook North Footscray St Brendans Yarraville Boys Spotswood Spotswood Braybrook North Footscray
1992 1993 1994 1995 1996 1997 1998 1999 2000 2001 2002 2003 2004 2005 2006	S. Blake R. O'Keefe D. Bonnici D. Bonnici K. McKenzie J. Bingham T. Langlands B. Sutcliffe B. Houli B. Bonacci C. Ward J. Carr L. Mitchell J. Charleston L. Hunter A. Weaven-Cahill T. Madden O. Abou-Zeid P. Manivong C. Daley	Werribee Juniors Hoppers Crossing St Bernards St Bernards Altona City Juniors Hoppers Crossing Spotswood Port Melbourne Colts Spotswood St Albans Spotswood Williamstown Juniors St Bernards Spotswood Williamstown Juniors* Williamstown Juniors* St Bernards Spotswood Altona Juniors Spotswood*	2010 2011 2012 Under 1 2008 Under 1 1972 1973 1974 1975 1976 1977 1978 1979 1980 1981 1982 1983	X. Cassar L. Bentley K. Bharathi 2D J. Shell 1A G. Jenwick D. Nelson A. Yankos A. Newman S. Moss G. Lawrence A. Metha C. Haber J. Aziz M. Jones T. Ewer S. Bishop J. Bouchard	Hoppers Crossing Spotswood North Footscray Werribee Juniors Parkside Deer Park KYMCA* Port Melbourne Colts* Crossroads West Footscray St Albans Crossroads Albion Sunshine Juniors Deer Park St Albans Sunshine YCW	2011 2012 Under 1: 1984 1985 1986 1987 1988 1990 2007 2009 Under 10: 1978 1979 Under 9: 1980 1981	S. Kyriazis A. Karauria-Lunt 1C J. Zukanovic R. Blomeley D. Weston D. Marnell H. Theodorou J. Carroll B. Redfern B. Lester M. Shepperbottor C. Regan A. Markovic J. Bouchard	Caroline Springs Newport Power Braybrook North Footscray St Brendans Yarraville Boys Spotswood Spotswood Braybrook North Footscray m Kensington Albanvale Spotswood
1992 1993 1994 1995 1996 1997 1998 1999 2000 2001 2002 2003 2004 2005 2006	S. Blake R. O'Keefe D. Bonnici D. Bonnici K. McKenzie J. Bingham T. Langlands B. Sutcliffe B. Houli B. Bonacci C. Ward J. Carr L. Mitchell J. Charleston L. Hunter A. Weaven-Cahill T. Madden O. Abou-Zeid P. Manivong C. Daley D. Sulejmani-Blace	Werribee Juniors Hoppers Crossing St Bernards St Bernards Altona City Juniors Hoppers Crossing Spotswood Port Melbourne Colts Spotswood St Albans Spotswood Williamstown Juniors St Bernards Spotswood Williamstown Juniors* St Bernards Spotswood Williamstown Juniors* St Bernards* Spotswood* Altona Juniors Spotswood* Williamstown Juniors Spotswood* Williamstown Juniors* Spotswood* Williamstown Juniors Spotswood* Williamstown Juniors Spotswood* Williamstown Juniors	2010 2011 2012 Under 1 2008 Under 1 1972 1973 1974 1975 1976 1977 1978 1979 1980 1981 1982 1983 1984	X. Cassar L. Bentley K. Bharathi 2D J. Shell 1A G. Jenwick D. Nelson A. Yankos A. Newman S. Moss G. Lawrence A. Metha C. Haber J. Aziz M. Jones T. Ewer S. Bishop J. Bouchard R. Smith	Hoppers Crossing Spotswood North Footscray Werribee Juniors Parkside Deer Park KYMCA* Port Melbourne Colts* Crossroads West Footscray St Albans Crossroads Albion Sunshine Juniors Deer Park St Albans Sunshine Juniors Sunshine YCW Kingsville	2011 2012 Under 1: 1984 1985 1986 1987 1988 1990 2007 2009 Under 10: 1978 1979 Under 9/1980	S. Kyriazis A. Karauria-Lunt C J. Zukanovic R. Blomeley D. Weston D. Marnell H. Theodorou J. Carroll B. Redfern B. Lester M. Shepperbottor C. Regan A. Markovic	Caroline Springs Newport Power Braybrook North Footscray St Brendans Yarraville Boys Spotswood Spotswood Braybrook North Footscray Mensington Albanvale Spotswood Sunshine YCW
1992 1993 1994 1995 1996 1997 1998 1999 2000 2001 2002 2003 2004 2005 2006 2007	S. Blake R. O'Keefe D. Bonnici D. Bonnici K. McKenzie J. Bingham T. Langlands B. Sutcliffe B. Houli B. Bonacci C. Ward J. Carr L. Mitchell J. Charleston L. Hunter A. Weaven-Cahill T. Madden O. Abou-Zeid P. Manivong C. Daley D. Sulejmani-Blac T. Crennan	Werribee Juniors Hoppers Crossing St Bernards Altona City Juniors Hoppers Crossing Spotswood Port Melbourne Colts Spotswood St Albans Spotswood Williamstown Juniors St Bernards Spotswood Williamstown Juniors* Williamstown Juniors* St Bernards* Spotswood* Altona Juniors Spotswood* Altona Juniors Werribee Centrals*	2010 2011 2012 Under 1 2008 Under 1 1972 1973 1974 1975 1976 1977 1978 1979 1980 1981 1982 1983 1984 1985	X. Cassar L. Bentley K. Bharathi 2D J. Shell 1A G. Jenwick D. Nelson A. Yankos A. Newman S. Moss G. Lawrence A. Metha C. Haber J. Aziz M. Jones T. Ewer S. Bishop J. Bouchard R. Smith S. Gannon	Hoppers Crossing Spotswood North Footscray Werribee Juniors Parkside Deer Park KYMCA* Port Melbourne Colts* Crossroads West Footscray St Albans Crossroads Albion Sunshine Juniors Deer Park St Albans Sunshine Juniors Deer Park St Albans Sunshine YCW Kingsville St Brendans	2011 2012 Under 1: 1984 1985 1986 1987 1988 1990 2007 2009 Under 10: 1978 1979 Under 9: 1980 1981	S. Kyriazis A. Karauria-Lunt C J. Zukanovic R. Blomeley D. Weston D. Marnell H. Theodorou J. Carroll B. Redfern B. Lester M. Shepperbottor C. Regan A. Markovic J. Bouchard M. Fitzpatrick	Caroline Springs Newport Power Braybrook North Footscray St Brendans Yarraville Boys Spotswood Spotswood Braybrook North Footscray n Kensington Albanvale Spotswood Sunshine YCW A.N.B.Y* Kingsville*
1992 1993 1994 1995 1996 1997 1998 1999 2000 2001 2002 2003 2004 2005 2006	S. Blake R. O'Keefe D. Bonnici D. Bonnici K. McKenzie J. Bingham T. Langlands B. Sutcliffe B. Houli B. Bonacci C. Ward J. Carr L. Mitchell J. Charleston L. Hunter A. Weaven-Cahill T. Madden O. Abou-Zeid P. Manivong C. Daley D. Sulejmani-Blac T. Crennan M. Knezevic	Werribee Juniors Hoppers Crossing St Bernards Altona City Juniors Hoppers Crossing Spotswood Port Melbourne Colts Spotswood St Albans Spotswood Williamstown Juniors St Bernards Spotswood Williamstown Juniors* Williamstown Juniors* St Bernards* Spotswood* Altona Juniors Spotswood* kwell Willy Jnrs* Werribee Centrals* Werribee Juniors*	2010 2011 2012 Under 1 2008 Under 1 1972 1973 1974 1975 1976 1977 1978 1979 1980 1981 1982 1983 1984 1985 1986	X. Cassar L. Bentley K. Bharathi 2D J. Shell 1A G. Jenwick D. Nelson A. Yankos A. Newman S. Moss G. Lawrence A. Metha C. Haber J. Aziz M. Jones T. Ewer S. Bishop J. Bouchard R. Smith S. Gannon S. Morgan	Hoppers Crossing Spotswood North Footscray Werribee Juniors Parkside Deer Park KYMCA* Port Melbourne Colts* Crossroads West Footscray St Albans Crossroads Albion Sunshine Juniors Deer Park St Albans Sunshine YCW Kingsville St Brendans Werribee Juniors	2011 2012 Under 1: 1984 1985 1986 1987 1988 1990 2007 2009 Under 10: 1978 1979 Under 9: 1980 1981 1982	S. Kyriazis A. Karauria-Lunt C J. Zukanovic R. Blomeley D. Weston D. Marnell H. Theodorou J. Carroll B. Redfern B. Lester M. Shepperbottor C. Regan A. Markovic J. Bouchard M. Fitzpatrick R. Smith	Caroline Springs Newport Power Braybrook North Footscray St Brendans Yarraville Boys Spotswood Spotswood Braybrook North Footscray Mensington Albanvale Spotswood Sunshine YCW A.N.B.Y*
1992 1993 1994 1995 1996 1997 1998 1999 2000 2001 2002 2003 2004 2005 2006 2007	S. Blake R. O'Keefe D. Bonnici D. Bonnici K. McKenzie J. Bingham T. Langlands B. Sutcliffe B. Houli B. Bonacci C. Ward J. Carr L. Mitchell J. Charleston L. Hunter A. Weaven-Cahill T. Madden O. Abou-Zeid P. Manivong C. Daley D. Sulejmani-Blac T. Crennan M. Knezevic B. Kitchen	Werribee Juniors Hoppers Crossing St Bernards Altona City Juniors Hoppers Crossing Spotswood Port Melbourne Colts Spotswood St Albans Spotswood Williamstown Juniors St Bernards Spotswood Williamstown Juniors* Williamstown Juniors* St Bernards Spotswood Williamstown Juniors* Williamstown Juniors St Bernards Spotswood Altona Juniors Spotswood* Willy Jnrs* Werribee Centrals* Werribee Juniors* Hoppers Crossing*	2010 2011 2012 Under 1 2008 Under 1 1972 1973 1974 1975 1976 1977 1978 1979 1980 1981 1982 1983 1984 1985 1986 1987	X. Cassar L. Bentley K. Bharathi 2D J. Shell 1A G. Jenwick D. Nelson A. Yankos A. Newman S. Moss G. Lawrence A. Metha C. Haber J. Aziz M. Jones T. Ewer S. Bishop J. Bouchard R. Smith S. Gannon S. Morgan M. Christo	Hoppers Crossing Spotswood North Footscray Werribee Juniors Parkside Deer Park KYMCA* Port Melbourne Colts* Crossroads West Footscray St Albans Crossroads Albion Sunshine Juniors Deer Park St Albans Sunshine YCW Kingsville St Brendans Werribee Juniors Werribee Juniors	2011 2012 Under 12 1984 1985 1986 1987 1988 1990 2007 2009 Under 10 1978 1979 Under 9/ 1980 1981 1982	S. Kyriazis A. Karauria-Lunt C J. Zukanovic R. Blomeley D. Weston D. Marnell H. Theodorou J. Carroll B. Redfern B. Lester M. Shepperbottor C. Regan A. Markovic J. Bouchard M. Fitzpatrick R. Smith J. Thompson	Caroline Springs Newport Power Braybrook North Footscray St Brendans Yarraville Boys Spotswood Spotswood Braybrook North Footscray n Kensington Albanvale Spotswood Sunshine YCW A.N.B.Y* Kingsville* Kingsville
1992 1993 1994 1995 1996 1997 1998 1999 2000 2001 2002 2003 2004 2005 2006 2007 2008 2009	S. Blake R. O'Keefe D. Bonnici D. Bonnici K. McKenzie J. Bingham T. Langlands B. Sutcliffe B. Houli B. Bonacci C. Ward J. Carr L. Mitchell J. Charleston L. Hunter A. Weaven-Cahill T. Madden O. Abou-Zeid P. Manivong C. Daley D. Sulejmani-Blac T. Crennan M. Knezevic B. Kitchen L. Fogarty	Werribee Juniors Hoppers Crossing St Bernards Altona City Juniors Hoppers Crossing Spotswood Port Melbourne Colts Spotswood St Albans Spotswood Williamstown Juniors St Bernards Spotswood Williamstown Juniors* Williamstown Juniors* St Bernards* Spotswood* Altona Juniors Spotswood* Altona Juniors Spotswood* Werribee Centrals* Werribee Juniors* Hoppers Crossing* Spotswood	2010 2011 2012 Under 1 2008 Under 1 1972 1973 1974 1975 1976 1977 1978 1979 1980 1981 1982 1983 1984 1985 1986 1987 1988	X. Cassar L. Bentley K. Bharathi 2D J. Shell 1A G. Jenwick D. Nelson A. Yankos A. Newman S. Moss G. Lawrence A. Metha C. Haber J. Aziz M. Jones T. Ewer S. Bishop J. Bouchard R. Smith S. Gannon S. Morgan M. Christo L. McDonald	Hoppers Crossing Spotswood North Footscray Werribee Juniors Parkside Deer Park KYMCA* Port Melbourne Colts* Crossroads West Footscray St Albans Crossroads Albion Sunshine Juniors Deer Park St Albans Sunshine YCW Kingsville St Brendans Werribee Juniors Werribee Juniors Deer Park	2011 2012 Under 12 1984 1985 1986 1987 1988 1990 2007 2009 Under 10 1978 1979 Under 94 1980 1981 1982	S. Kyriazis A. Karauria-Lunt C J. Zukanovic R. Blomeley D. Weston D. Marnell H. Theodorou J. Carroll B. Redfern B. Lester M. Shepperbottor C. Regan A. Markovic J. Bouchard M. Fitzpatrick R. Smith J. Thompson P. Guida	Caroline Springs Newport Power Braybrook North Footscray St Brendans Yarraville Boys Spotswood Spotswood Braybrook North Footscray n Kensington Albanvale Spotswood Sunshine YCW A.N.B.Y* Kingsville* Kingsville Parkside
1992 1993 1994 1995 1996 1997 1998 1999 2000 2001 2002 2003 2004 2005 2006 2007	S. Blake R. O'Keefe D. Bonnici D. Bonnici K. McKenzie J. Bingham T. Langlands B. Sutcliffe B. Houli B. Bonacci C. Ward J. Carr L. Mitchell J. Charleston L. Hunter A. Weaven-Cahill T. Madden O. Abou-Zeid P. Manivong C. Daley D. Sulejmani-Blac T. Crennan M. Knezevic B. Kitchen	Werribee Juniors Hoppers Crossing St Bernards Altona City Juniors Hoppers Crossing Spotswood Port Melbourne Colts Spotswood St Albans Spotswood Williamstown Juniors St Bernards Spotswood Williamstown Juniors* Williamstown Juniors* St Bernards Spotswood Williamstown Juniors* Williamstown Juniors St Bernards Spotswood Altona Juniors Spotswood* Willy Jnrs* Werribee Centrals* Werribee Juniors* Hoppers Crossing*	2010 2011 2012 Under 1 2008 Under 1 1973 1974 1975 1976 1977 1978 1979 1980 1981 1982 1983 1984 1985 1986 1987 1988 1989	X. Cassar L. Bentley K. Bharathi 2D J. Shell 1A G. Jenwick D. Nelson A. Yankos A. Newman S. Moss G. Lawrence A. Metha C. Haber J. Aziz M. Jones T. Ewer S. Bishop J. Bouchard R. Smith S. Gannon S. Morgan M. Christo L. McDonald M. Bettin	Hoppers Crossing Spotswood North Footscray Werribee Juniors Parkside Deer Park KYMCA* Port Melbourne Colts* Crossroads West Footscray St Albans Crossroads Albion Sunshine Juniors Deer Park St Albans Sunshine YCW Kingsville St Brendans Werribee Juniors Deer Park Albion	2011 2012 Under 1: 1984 1985 1986 1987 1988 1990 2007 2009 Under 10: 1978 1979 Under 9: 1980 1981 1982 1983 1984 1985 1986	S. Kyriazis A. Karauria-Lunt C J. Zukanovic R. Blomeley D. Weston D. Marnell H. Theodorou J. Carroll B. Redfern B. Lester M. Shepperbottor C. Regan A. Markovic J. Bouchard M. Fitzpatrick R. Smith J. Thompson P. Guida P. Bessell S. Murphy	Caroline Springs Newport Power Braybrook North Footscray St Brendans Yarraville Boys Spotswood Spotswood Braybrook North Footscray In Kensington Albanvale Spotswood Sunshine YCW A.N.B.Y* Kingsville* Kingsville Parkside Parkside
1992 1993 1994 1995 1996 1997 1998 1999 2000 2001 2002 2003 2004 2005 2006 2007 2008 2009	S. Blake R. O'Keefe D. Bonnici D. Bonnici K. McKenzie J. Bingham T. Langlands B. Sutcliffe B. Houli B. Bonacci C. Ward J. Carr L. Mitchell J. Charleston L. Hunter A. Weaven-Cahill T. Madden O. Abou-Zeid P. Manivong C. Daley D. Sulejmani-Blac T. Crennan M. Knezevic B. Kitchen L. Fogarty B. Valastro	Werribee Juniors Hoppers Crossing St Bernards Altona City Juniors Hoppers Crossing Spotswood Port Melbourne Colts Spotswood St Albans Spotswood Williamstown Juniors St Bernards Spotswood Williamstown Juniors* Williamstown Juniors* St Bernards* Spotswood* Altona Juniors Spotswood* Altona Juniors Spotswood* Werribee Centrals* Werribee Juniors* Hoppers Crossing* Spotswood	2010 2011 2012 Under 1 2008 Under 1 1972 1973 1974 1975 1976 1977 1978 1979 1980 1981 1982 1983 1984 1985 1986 1987 1988	X. Cassar L. Bentley K. Bharathi 2D J. Shell 1A G. Jenwick D. Nelson A. Yankos A. Newman S. Moss G. Lawrence A. Metha C. Haber J. Aziz M. Jones T. Ewer S. Bishop J. Bouchard R. Smith S. Gannon S. Morgan M. Christo L. McDonald	Hoppers Crossing Spotswood North Footscray Werribee Juniors Parkside Deer Park KYMCA* Port Melbourne Colts* Crossroads West Footscray St Albans Crossroads Albion Sunshine Juniors Deer Park St Albans Sunshine YCW Kingsville St Brendans Werribee Juniors Werribee Juniors Deer Park	2011 2012 Under 1: 1984 1985 1986 1987 1988 1990 2007 2009 Under 10: 1978 1979 Under 9: 1980 1981 1982 1983 1984 1985 1986 Under 9:	S. Kyriazis A. Karauria-Lunt C J. Zukanovic R. Blomeley D. Weston D. Marnell H. Theodorou J. Carroll B. Redfern B. Lester M. Shepperbottor C. Regan A. Markovic J. Bouchard M. Fitzpatrick R. Smith J. Thompson P. Guida P. Bessell S. Murphy	Caroline Springs Newport Power Braybrook North Footscray St Brendans Yarraville Boys Spotswood Spotswood Braybrook North Footscray Mensington Albanvale Spotswood Sunshine YCW A.N.B.Y* Kingsville* Kingsville Parkside Parkside St Albans
1992 1993 1994 1995 1996 1997 1998 1999 2000 2001 2002 2003 2004 2005 2006 2007 2008 2010 2010	S. Blake R. O'Keefe D. Bonnici D. Bonnici K. McKenzie J. Bingham T. Langlands B. Sutcliffe B. Houli B. Bonacci C. Ward J. Carr L. Mitchell J. Charleston L. Hunter A. Weaven-Cahill T. Madden O. Abou-Zeid P. Manivong C. Daley D. Sulejmani-Blac T. Crennan M. Knezevic B. Kitchen L. Fogarty B. Valastro	Werribee Juniors Hoppers Crossing St Bernards Altona City Juniors Hoppers Crossing Spotswood Port Melbourne Colts Spotswood St Albans Spotswood Williamstown Juniors St Bernards Spotswood Williamstown Juniors* Williamstown Juniors* St Bernards* Spotswood* Altona Juniors Spotswood* Altona Juniors Spotswood* Werribee Centrals* Werribee Juniors* Hoppers Crossing* Spotswood	2010 2011 2012 Under 1 2008 Under 1 1972 1973 1974 1975 1976 1977 1978 1979 1980 1981 1982 1983 1984 1985 1986 1987 1988 1989	X. Cassar L. Bentley K. Bharathi 2D J. Shell 1A G. Jenwick D. Nelson A. Yankos A. Newman S. Moss G. Lawrence A. Metha C. Haber J. Aziz M. Jones T. Ewer S. Bishop J. Bouchard R. Smith S. Gannon S. Mogan M. Christo L. McDonald M. Bettin N. Hill	Hoppers Crossing Spotswood North Footscray Werribee Juniors Parkside Deer Park KYMCA* Port Melbourne Colts* Crossroads West Footscray St Albans Crossroads Albion Sunshine Juniors Deer Park St Albans Sunshine YCW Kingsville St Brendans Werribee Juniors Deer Park Albion Deer Park	2011 2012 Under 12 1984 1985 1986 1987 1988 1990 2007 2009 Under 10 1978 1979 Under 97 1980 1981 1982 1983 1984 1985 1986 Under 98	S. Kyriazis A. Karauria-Lunt C J. Zukanovic R. Blomeley D. Weston D. Marnell H. Theodorou J. Carroll B. Redfern B. Lester M. Shepperbottor C. Regan A. Markovic J. Bouchard M. Fitzpatrick R. Smith J. Thompson P. Guida P. Bessell S. Murphy B A. Cilmi	Caroline Springs Newport Power Braybrook North Footscray St Brendans Yarraville Boys Spotswood Spotswood Braybrook North Footscray Mensington Albanvale Spotswood Sunshine YCW A.N.B.Y* Kingsville* Kingsville Parkside Parkside St Albans Albanvale
1992 1993 1994 1995 1996 1997 1998 1999 2000 2001 2002 2003 2004 2005 2006 2007 2008 2010 2010 2011 2012 Under 1	S. Blake R. O'Keefe D. Bonnici D. Bonnici K. McKenzie J. Bingham T. Langlands B. Sutcliffe B. Houli B. Bonacci C. Ward J. Carr L. Mitchell J. Charleston L. Hunter A. Weaven-Cahill T. Madden O. Abou-Zeid P. Manivong C. Daley D. Sulejmani-Blac T. Crennan M. Knezevic B. Kitchen L. Fogarty B. Valastro	Werribee Juniors Hoppers Crossing St Bernards Altona City Juniors Hoppers Crossing Spotswood Port Melbourne Colts Spotswood St Albans Spotswood Williamstown Juniors St Bernards Spotswood Williamstown Juniors* Williamstown Juniors* St Bernards* Spotswood* Altona Juniors Spotswood* Werribee Centrals* Werribee Centrals* Werribee Crossing* Spotswood Hoppers Crossing	2010 2011 2012 Under 1 2008 Under 1 1972 1973 1974 1975 1976 1977 1978 1979 1980 1981 1982 1983 1984 1985 1986 1987 1988 1989 1990 1991	X. Cassar L. Bentley K. Bharathi 2D J. Shell 1A G. Jenwick D. Nelson A. Yankos A. Newman S. Moss G. Lawrence A. Metha C. Haber J. Aziz M. Jones T. Ewer S. Bishop J. Bouchard R. Smith S. Gannon S. Mogan M. Christo L. McDonald M. Bettiin N. Hill R. Houcher	Hoppers Crossing Spotswood North Footscray Werribee Juniors Parkside Deer Park KYMCA* Port Melbourne Colts* Crossroads West Footscray St Albans Crossroads Albion Sunshine Juniors Deer Park St Albans Sunshine YCW Kingsville St Brendans Werribee Juniors Werribee Juniors Deer Park Albion Deer Park Albion Deer Park East Brunswick	2011 2012 Under 1: 1984 1985 1986 1987 1988 1990 2007 2009 Under 1: 1978 1979 Under 9: 1980 1981 1982 1983 1984 1985 1986 Under 9: 1986 Under 9: 1988	S. Kyriazis A. Karauria-Lunt C J. Zukanovic R. Blomeley D. Weston D. Marnell H. Theodorou J. Carroll B. Redfern B. Lester M. Shepperbottor C. Regan A. Markovic J. Bouchard M. Fitzpatrick R. Smith J. Thompson P. Guida P. Bessell S. Murphy B A. Cilmi B. Johnson	Caroline Springs Newport Power Braybrook North Footscray St Brendans Yarraville Boys Spotswood Spotswood Braybrook North Footscray In Kensington Albanvale Spotswood Sunshine YCW A.N.B.Y* Kingsville* Kingsville Parkside Parkside Parkside St Albans Albanvale
1992 1993 1994 1995 1996 1997 1998 1999 2000 2001 2002 2003 2004 2005 2006 2007 2008 2009 2010 2011 2012 Under 1 1991	S. Blake R. O'Keefe D. Bonnici D. Bonnici K. McKenzie J. Bingham T. Langlands B. Sutcliffe B. Houli B. Bonacci C. Ward J. Carr L. Mitchell J. Charleston L. Hunter A. Weaven-Cahill T. Madden O. Abou-Zeid P. Manivong C. Daley D. Sulejmani-Blac T. Crennan M. Knezevic B. Kitchen L. Fogarty B. Valastro	Werribee Juniors Hoppers Crossing St Bernards Altona City Juniors Hoppers Crossing Spotswood Port Melbourne Colts Spotswood St Albans Spotswood Williamstown Juniors St Bernards Spotswood Williamstown Juniors* Williamstown Juniors* St Bernards Spotswood Williamstown Juniors* Williamstown Juniors St Bernards Spotswood Altona Juniors Spotswood* Kwell Willy Jnrs* Werribee Centrals* Werribee Juniors* Hoppers Crossing* Spotswood Hoppers Crossing	2010 2011 2012 Under 1 2008 Under 1 1972 1973 1974 1975 1976 1977 1978 1979 1980 1981 1982 1983 1984 1985 1986 1987 1988 1989 1990 1991	X. Cassar L. Bentley K. Bharathi 2D J. Shell 1A G. Jenwick D. Nelson A. Yankos A. Newman S. Moss G. Lawrence A. Metha C. Haber J. Aziz M. Jones T. Ewer S. Bishop J. Bouchard R. Smith S. Gannon S. Morgan M. Christo L. McDonald M. Bettiin N. Hill R. Houcher P. O'Keefe	Hoppers Crossing Spotswood North Footscray Werribee Juniors Parkside Deer Park KYMCA* Port Melbourne Colts* Crossroads West Footscray St Albans Crossroads Albion Sunshine Juniors Deer Park St Albans Sunshine YCW Kingsville St Brendans Werribee Juniors Werribee Juniors Deer Park Albion Deer Park East Brunswick Hoppers Crossing	2011 2012 Under 1: 1984 1985 1986 1987 1988 1990 2007 2009 Under 1: 1978 1979 Under 9: 1980 1981 1982 1983 1984 1985 1986 Under 9: 1986 Under 9: 1988	S. Kyriazis A. Karauria-Lunt C J. Zukanovic R. Blomeley D. Weston D. Marnell H. Theodorou J. Carroll B. Redfern B. Lester M. Shepperbottor C. Regan A. Markovic J. Bouchard M. Fitzpatrick R. Smith J. Thompson P. Guida P. Bessell S. Murphy B A. Cilmi B. Johnson C. Bubeck	Caroline Springs Newport Power Braybrook North Footscray St Brendans Yarraville Boys Spotswood Spotswood Braybrook North Footscray In Kensington Albanvale Spotswood Sunshine YCW A.N.B.Y* Kingsville* Kingsville Parkside Parkside Parkside St Albans Albanvale Albanvale St Albans
1992 1993 1994 1995 1996 1997 1998 1999 2000 2001 2002 2003 2004 2005 2006 2007 2010 2011 2012 Under 1 1991 1992 1993	S. Blake R. O'Keefe D. Bonnici D. Bonnici K. McKenzie J. Bingham T. Langlands B. Sutcliffe B. Houli B. Bonacci C. Ward J. Carr L. Mitchell J. Charleston L. Hunter A. Weaven-Cahill T. Madden O. Abou-Zeid P. Manivong C. Daley D. Sulejmani-Blac T. Crennan M. Knezevic B. Kitchen L. Fogarty B. Valastro 2B S. Murdoch S. Attard R. Beazley A. Flavel	Werribee Juniors Hoppers Crossing St Bernards Altona City Juniors Hoppers Crossing Spotswood Port Melbourne Colts Spotswood St Albans Spotswood Williamstown Juniors St Bernards Spotswood Williamstown Juniors* St Bernards Spotswood Williamstown Juniors* Williamstown Juniors* Williamstown Juniors St Bernards Spotswood Williamstown Juniors* Williamstown Juniors Williamstown Juniors Spotswood Hoppers Crossing Spotswood Hoppers Crossing Yarraville Boys St Albans Altona City Juniors* Flemington Juniors*	2010 2011 2012 Under 1 2008 Under 1 1972 1973 1974 1975 1976 1977 1978 1979 1980 1981 1982 1983 1984 1985 1986 1987 1988 1989 1990 1991 1992 1993 1994 1995	X. Cassar L. Bentley K. Bharathi 2D J. Shell 1A G. Jenwick D. Nelson A. Yankos A. Newman S. Moss G. Lawrence A. Metha C. Haber J. Aziz M. Jones T. Ewer S. Bishop J. Bouchard R. Smith S. Gannon S. Morgan M. Christo L. McDonald M. Bettin N. Hill R. Houcher P. O'Keefe P. Carson C. Foreman T. Montebruno	Hoppers Crossing Spotswood North Footscray Werribee Juniors Parkside Deer Park KYMCA* Port Melbourne Colts* Crossroads West Footscray St Albans Crossroads Albion Sunshine Juniors Deer Park St Albans Sunshine YCW Kingsville St Brendans Werribee Juniors Werribee Juniors Deer Park Albion Deer Park Albion Deer Park Albion Deer Pork East Brunswick Hoppers Crossing Werribee Juniors St Albans Hoppers Crossing	2011 2012 Under 1: 1984 1985 1986 1987 1988 1990 2007 2009 Under 1: 1978 1980 1981 1982 1983 1984 1985 1986 Under 9: 1983 1984	S. Kyriazis A. Karauria-Lunt C J. Zukanovic R. Blomeley D. Weston D. Marnell H. Theodorou J. Carroll B. Redfern B. Lester M. Shepperbottor C. Regan A. Markovic J. Bouchard M. Fitzpatrick R. Smith J. Thompson P. Guida P. Bessell S. Murphy B A. Cilmi B. Johnson C. Bubeck A. Mahon	Caroline Springs Newport Power Braybrook North Footscray St Brendans Yarraville Boys Spotswood Spotswood Braybrook North Footscray In Kensington Albanvale Spotswood Sunshine YCW A.N.B.Y* Kingsville* Kingsville* Parkside Parkside St Albans Albanvale Albanvale Albanvale St Albans Hoppers Crossing
1992 1993 1994 1995 1996 1997 1998 1999 2000 2001 2002 2003 2004 2005 2006 2007 2010 2010 2011 2012 Under 1 1991 1992 1993	S. Blake R. O'Keefe D. Bonnici D. Bonnici K. McKenzie J. Bingham T. Langlands B. Sutcliffe B. Houli B. Bonacci C. Ward J. Carr L. Mitchell J. Charleston L. Hunter A. Weaven-Cahill T. Madden O. Abou-Zeid P. Manivong C. Daley D. Sulejmani-Blac T. Crennan M. Knezevic B. Kitchen L. Fogarty B. Valastro 2B S. Murdoch S. Attard R. Beazley A. Flavel S. Aquilina	Werribee Juniors Hoppers Crossing St Bernards Altona City Juniors Hoppers Crossing Spotswood Port Melbourne Colts Spotswood St Albans Spotswood Williamstown Juniors St Bernards Spotswood Williamstown Juniors* Williamstown Juniors* St Bernards* Spotswood Williamstown Juniors* Williamstown Juniors* Hoppers Crossing Werribee Juniors* Hoppers Crossing Yarraville Boys St Albans Altona City Juniors* Flemington Juniors* Port Melbourne Colts	2010 2011 2012 Under 1 2008 Under 1 1973 1974 1975 1976 1977 1978 1979 1980 1981 1982 1983 1984 1985 1986 1987 1988 1989 1990 1991 1992 1993 1994 1995 1996	X. Cassar L. Bentley K. Bharathi 2D J. Shell 1A G. Jenwick D. Nelson A. Yankos A. Newman S. Moss G. Lawrence A. Metha C. Haber J. Aziz M. Jones T. Ewer S. Bishop J. Bouchard R. Smith S. Gannon S. Morgan M. Christo L. McDonald M. Bettin N. Hill R. Houcher P. O'Keefe P. Carson C. Foreman T. Montebruno S. Meehan	Hoppers Crossing Spotswood North Footscray Werribee Juniors Parkside Deer Park KYMCA* Port Melbourne Colts* Crossroads West Footscray St Albans Crossroads Albion Sunshine Juniors Deer Park St Albans Sunshine YCW Kingsville St Brendans Werribee Juniors Deer Park Albion Deer Park East Brunswick Hoppers Crossing Werribee Juniors St Albans Hoppers Crossing Hoppers Crossing	2011 2012 Under 1: 1984 1985 1986 1987 1988 1990 2007 2009 Under 1: 1978 1980 1981 1982 1983 1984 1985 1986 Under 9: 1988 1988	S. Kyriazis A. Karauria-Lunt C J. Zukanovic R. Blomeley D. Weston D. Marnell H. Theodorou J. Carroll B. Redfern B. Lester M. Shepperbottor C. Regan A. Markovic J. Bouchard M. Fitzpatrick R. Smith J. Thompson P. Guida P. Bessell S. Murphy B A. Cilmi B. Johnson C. Bubeck A. Mahon S. Gatt	Caroline Springs Newport Power Braybrook North Footscray St Brendans Yarraville Boys Spotswood Spotswood Braybrook North Footscray M Kensington Albanvale Spotswood Sunshine YCW A.N.B.Y* Kingsville* Kingsville* Parkside Parkside St Albans Albanvale Albanvale Albanvale St Albans Hoppers Crossing North Sunshine
1992 1993 1994 1995 1996 1997 1998 1999 2000 2001 2002 2003 2004 2005 2006 2007 2010 2011 2012 Under 1 1991 1992 1993	S. Blake R. O'Keefe D. Bonnici D. Bonnici K. McKenzie J. Bingham T. Langlands B. Sutcliffe B. Houli B. Bonacci C. Ward J. Carr L. Mitchell J. Charleston L. Hunter A. Weaven-Cahill T. Madden O. Abou-Zeid P. Manivong C. Daley D. Sulejmani-Blac T. Crennan M. Knezevic B. Kitchen L. Fogarty B. Valastro 2B S. Murdoch S. Attard R. Beazley A. Flavel S. Aquilina J. Krainski	Werribee Juniors Hoppers Crossing St Bernards Altona City Juniors Hoppers Crossing Spotswood Port Melbourne Colts Spotswood St Albans Spotswood Williamstown Juniors St Bernards Spotswood Williamstown Juniors* St Bernards Spotswood Williamstown Juniors* Williamstown Juniors* Williamstown Juniors St Bernards Spotswood Williamstown Juniors* Holton Juniors Werribee Centrals* Werribee Centrals* Werribee Juniors* Hoppers Crossing* Spotswood Hoppers Crossing Yarraville Boys St Albans Altona City Juniors* Port Melbourne Colts North Sunshine	2010 2011 2012 Under 1 2008 Under 1 1973 1974 1975 1976 1977 1978 1979 1980 1981 1982 1983 1984 1985 1986 1987 1988 1989 1990 1991 1992 1993 1994 1995 1996 1997	X. Cassar L. Bentley K. Bharathi 2D J. Shell 1A G. Jenwick D. Nelson A. Yankos A. Newman S. Moss G. Lawrence A. Metha C. Haber J. Aziz M. Jones T. Ewer S. Bishop J. Bouchard R. Smith S. Gannon S. Morgan M. Christo L. McDonald M. Bettin N. Hill R. Houcher P. O'Keefe P. Carson C. Foreman T. Montebruno S. Meehan B. Montebruno	Hoppers Crossing Spotswood North Footscray Werribee Juniors Parkside Deer Park KYMCA* Port Melbourne Colts* Crossroads West Footscray St Albans Crossroads Albion Sunshine Juniors Deer Park St Albans Sunshine YCW Kingsville St Brendans Werribee Juniors Deer Park Albion Deer Park East Brunswick Hoppers Crossing Werribee Juniors St Albans Hoppers Crossing Hoppers Crossing Hoppers Crossing Hoppers Crossing	2011 2012 Under 1: 1984 1985 1986 1987 1988 1990 2007 2009 Under 1: 1978 1980 1981 1982 1983 1984 1985 1986 Under 9: 1983 1984	S. Kyriazis A. Karauria-Lunt C J. Zukanovic R. Blomeley D. Weston D. Marnell H. Theodorou J. Carroll B. Redfern B. Lester M. Shepperbottor C. Regan A. Markovic J. Bouchard M. Fitzpatrick R. Smith J. Thompson P. Guida P. Bessell S. Murphy B A. Cilmi B. Johnson C. Bubeck A. Mahon	Caroline Springs Newport Power Braybrook North Footscray St Brendans Yarraville Boys Spotswood Spotswood Braybrook North Footscray In Kensington Albanvale Spotswood Sunshine YCW A.N.B.Y* Kingsville* Kingsville* Parkside Parkside St Albans Albanvale Albanvale Albanvale St Albans Hoppers Crossing
1992 1993 1994 1995 1996 1997 1998 1999 2000 2001 2002 2003 2004 2005 2006 2007 2010 2011 2012 Under 1 1991 1992 1993 1994 1995 1996	S. Blake R. O'Keefe D. Bonnici D. Bonnici K. McKenzie J. Bingham T. Langlands B. Sutcliffe B. Houli B. Bonacci C. Ward J. Carr L. Mitchell J. Charleston L. Hunter A. Weaven-Cahill T. Madden O. Abou-Zeid P. Manivong C. Daley D. Sulejmani-Blac T. Crennan M. Knezevic B. Kitchen L. Fogarty B. Valastro 2B S. Murdoch S. Attard R. Beazley A. Flavel S. Aquilina J. Krainski L. Raso	Werribee Juniors Hoppers Crossing St Bernards Altona City Juniors Hoppers Crossing Spotswood Port Melbourne Colts Spotswood St Albans Spotswood Williamstown Juniors St Bernards Spotswood Williamstown Juniors* St Bernards Spotswood Williamstown Juniors* Williamstown Juniors* Williamstown Juniors St Bernards Spotswood Williamstown Juniors Williamstown Juniors St Bernards Spotswood Williamstown Juniors Williamstown Juniors St Bernards Spotswood Hopton Werribee Centrals* Werribee Juniors Hoppers Crossing Yarraville Boys St Albans Altona City Juniors* Flemington Juniors Port Melbourne Colts North Sunshine North Sunshine	2010 2011 2012 Under 1 2008 Under 1 1972 1973 1974 1975 1976 1977 1978 1979 1980 1981 1982 1983 1984 1985 1986 1987 1988 1990 1991 1992 1993 1994 1995 1996 1997 1998	X. Cassar L. Bentley K. Bharathi 2D J. Shell 1A G. Jenwick D. Nelson A. Yankos A. Newman S. Moss G. Lawrence A. Metha C. Haber J. Aziz M. Jones T. Ewer S. Bishop J. Bouchard R. Smith S. Gannon S. Mogan M. Christo L. McDonald M. Bettin N. Hill R. Houcher P. O'Keefe P. Carson C. Foreman T. Montebruno S. Meehan B. Montebruno D. Sablic	Hoppers Crossing Spotswood North Footscray Werribee Juniors Parkside Deer Park KYMCA* Port Melbourne Colts* Crossroads West Footscray St Albans Crossroads Albion Sunshine Juniors Deer Park St Albans Sunshine YCW Kingsville St Brendans Werribee Juniors Deer Park Albion Deer Park East Brunswick Hoppers Crossing Werribee Juniors St Albans Hoppers Crossing Hoppers Crossing Hoppers Crossing Williamstown Juniors	2011 2012 Under 1: 1984 1985 1986 1987 1988 1990 2007 2009 Under 1: 1978 1980 1981 1982 1983 1984 1985 1986 Under 9: 1988 1988	S. Kyriazis A. Karauria-Lunt C J. Zukanovic R. Blomeley D. Weston D. Marnell H. Theodorou J. Carroll B. Redfern B. Lester M. Shepperbottor C. Regan A. Markovic J. Bouchard M. Fitzpatrick R. Smith J. Thompson P. Guida P. Bessell S. Murphy B A. Cilmi B. Johnson C. Bubeck A. Mahon S. Gatt N. Geysing	Caroline Springs Newport Power Braybrook North Footscray St Brendans Yarraville Boys Spotswood Spotswood Braybrook North Footscray M Kensington Albanvale Spotswood Sunshine YCW A.N.B.Y* Kingsville* Kingsville* Parkside Parkside St Albans Albanvale Albanvale Albanvale St Albans Hoppers Crossing North Sunshine
1992 1993 1994 1995 1996 1997 1998 1999 2000 2001 2002 2003 2004 2005 2006 2007 2010 2011 2012 Under 1 1991 1992 1993 1994 1995 1996 1997	S. Blake R. O'Keefe D. Bonnici D. Bonnici K. McKenzie J. Bingham T. Langlands B. Sutcliffe B. Houli B. Bonacci C. Ward J. Carr L. Mitchell J. Charleston L. Hunter A. Weaven-Cahill T. Madden O. Abou-Zeid P. Manivong C. Daley D. Sulejmani-Blac T. Crennan M. Knezevic B. Kitchen L. Fogarty B. Valastro 2B S. Murdoch S. Attard R. Beazley A. Flavel S. Aquilina J. Krainski L. Raso M. Agius	Werribee Juniors Hoppers Crossing St Bernards Altona City Juniors Hoppers Crossing Spotswood Port Melbourne Colts Spotswood St Albans Spotswood Williamstown Juniors St Bernards Spotswood Williamstown Juniors* Williamstown Juniors* St Bernards Spotswood Williamstown Juniors* Williamstown Juniors St Bernards Spotswood Williamstown Juniors Williamstown Juniors St Bernards Spotswood Holliamstown Juniors Spotswood Altona Juniors Spotswood Hoppers Crossing* Spotswood Hoppers Crossing Yarraville Boys St Albans Altona City Juniors* Flemington Juniors* Port Melbourne Colts North Sunshine North Sunshine Rockbank	2010 2011 2012 Under 1 2008 Under 1 1972 1973 1974 1975 1976 1977 1978 1979 1980 1981 1982 1983 1984 1985 1986 1987 1988 1989 1990 1991 1992 1993 1994 1995 1998 1999	X. Cassar L. Bentley K. Bharathi 2D J. Shell 1A G. Jenwick D. Nelson A. Yankos A. Newman S. Moss G. Lawrence A. Metha C. Haber J. Aziz M. Jones T. Ewer S. Bishop J. Bouchard R. Smith S. Gannon S. Morgan M. Christo L. McDonald M. Bettin N. Hill R. Houcher P. O'Keefe P. Carson C. Foreman T. Montebruno S. Meehan B. Montebruno D. Sablic L. Hadjigeorgiou	Hoppers Crossing Spotswood North Footscray Werribee Juniors Parkside Deer Park KYMCA* Port Melbourne Colts* Crossroads West Footscray St Albans Crossroads Albion Sunshine Juniors Deer Park St Albans Sunshine YCW Kingsville St Brendans Werribee Juniors Deer Park Albion Deer Park East Brunswick Hoppers Crossing Werribee Juniors St Albans Hoppers Crossing Hoppers Crossing Wolf Brown Juniors Williamstown Juniors Williamstown Juniors	2011 2012 Under 1: 1984 1985 1986 1987 1988 1990 2007 2009 Under 1: 1978 1979 Under 9: 1980 1981 1982 1983 1984 1985 1986 Under 9: 1983 1984 1985 1984 1985 1984 1985 1986	S. Kyriazis A. Karauria-Lunt C J. Zukanovic R. Blomeley D. Weston D. Marnell H. Theodorou J. Carroll B. Redfern B. Lester M. Shepperbottor C. Regan A. Markovic J. Bouchard M. Fitzpatrick R. Smith J. Thompson P. Guida P. Bessell S. Murphy B A. Cilmi B. Johnson C. Bubeck A. Mahon S. Gatt N. Geysing	Caroline Springs Newport Power Braybrook North Footscray St Brendans Yarraville Boys Spotswood Spotswood Braybrook North Footscray In Kensington Albanvale Spotswood Sunshine YCW A.N.B.Y* Kingsville* Kingsville* Kingsville Parkside Parkside St Albans Albanvale Albanvale Albanvale St Albans Hoppers Crossing North Sunshine Yarraville Boys
1992 1993 1994 1995 1996 1997 1998 1999 2000 2001 2002 2003 2004 2005 2006 2007 2010 2011 2012 Under 1 1991 1992 1993 1994 1995 1996 1997 1998	S. Blake R. O'Keefe D. Bonnici D. Bonnici K. McKenzie J. Bingham T. Langlands B. Sutcliffe B. Houli B. Bonacci C. Ward J. Carr L. Mitchell J. Charleston L. Hunter A. Weaven-Cahill T. Madden O. Abou-Zeid P. Manivong C. Daley D. Sulejmani-Blac T. Crennan M. Knezevic B. Kitchen L. Fogarty B. Valastro 2B S. Murdoch S. Attard R. Beazley A. Flavel S. Aquilina J. Krainski L. Raso M. Agius S. Sayers	Werribee Juniors Hoppers Crossing St Bernards Altona City Juniors Hoppers Crossing Spotswood Port Melbourne Colts Spotswood St Albans Spotswood Williamstown Juniors St Bernards Spotswood Williamstown Juniors* Williamstown Juniors* St Bernards* Spotswood* Altona Juniors Spotswood* Willy Jnrs* Werribee Centrals* Werribee Centrals* Werribee Crossing* Spotswood Hoppers Crossing Yarraville Boys St Albans Altona City Juniors* Flemington Juniors* Port Melbourne Colts North Sunshine North Sunshine Rockbank Hoppers Crossing	2010 2011 2012 Under 1 2008 Under 1 1972 1973 1974 1975 1976 1977 1978 1979 1980 1981 1982 1983 1984 1985 1986 1987 1988 1990 1991 1992 1993 1994 1995 1996 1997 1998 1999 2000	X. Cassar L. Bentley K. Bharathi 2D J. Shell 1A G. Jenwick D. Nelson A. Yankos A. Newman S. Moss G. Lawrence A. Metha C. Haber J. Aziz M. Jones T. Ewer S. Bishop J. Bouchard R. Smith S. Gannon S. Mogan M. Christo L. McDonald M. Bettin N. Hill R. Houcher P. O'Keefe P. Carson C. Foreman T. Montebruno S. Meehan B. Montebruno S. Meehan B. Montebruno D. Sablic L. Hadjigeorgiou R. Prismall	Hoppers Crossing Spotswood North Footscray Werribee Juniors Parkside Deer Park KYMCA* Port Melbourne Colts* Crossroads West Footscray St Albans Crossroads Albion Sunshine Juniors Deer Park St Albans Sunshine YCW Kingsville St Brendans Werribee Juniors Deer Park Albion Deer Park East Brunswick Hoppers Crossing Werribee Juniors St Albans Hoppers Crossing Hoppers Crossing Hoppers Crossing Williamstown Juniors Williamstown Juniors Williamstown Juniors Williamstown Juniors Werribee Juniors	2011 2012 Under 1: 1984 1985 1986 1987 1988 1990 2007 2009 Under 1: 1978 1980 1981 1982 1983 1984 1985 1986 Under 9: 1983 1984 1985 1986 Volume 1: 1982 1983 1984 1985 1986 Volume 1: 1988 1989 1989 1989 Volume 1: 1989 1989 1989 1989 1989 1989 1989 19	S. Kyriazis A. Karauria-Lunt 1C J. Zukanovic R. Blomeley D. Weston D. Marnell H. Theodorou J. Carroll B. Redfern B. Lester M. Shepperbottor C. Regan A. Markovic J. Bouchard M. Fitzpatrick R. Smith J. Thompson P. Guida P. Bessell S. Murphy B A. Cilmi B. Johnson C. Bubeck A. Mahon S. Gatt N. Geysing rls S. Murphy-Bourke	Caroline Springs Newport Power Braybrook North Footscray St Brendans Yarraville Boys Spotswood Spotswood Braybrook North Footscray McKensington Albanvale Spotswood Sunshine YCW A.N.B.Y* Kingsville* Kingsville* Parkside Parkside Parkside St Albans Albanvale Albanvale St Albans Hoppers Crossing North Sunshine Yarraville Boys Altona Juniors
1992 1993 1994 1995 1996 1997 1998 1999 2000 2001 2002 2003 2004 2005 2006 2007 2010 2011 2012 Under 1 1991 1992 1993 1994 1995 1996 1997	S. Blake R. O'Keefe D. Bonnici D. Bonnici K. McKenzie J. Bingham T. Langlands B. Sutcliffe B. Houli B. Bonacci C. Ward J. Carr L. Mitchell J. Charleston L. Hunter A. Weaven-Cahill T. Madden O. Abou-Zeid P. Manivong C. Daley D. Sulejmani-Blac T. Crennan M. Knezevic B. Kitchen L. Fogarty B. Valastro 2B S. Murdoch S. Attard R. Beazley A. Flavel S. Aquilina J. Krainski L. Raso M. Agius	Werribee Juniors Hoppers Crossing St Bernards Altona City Juniors Hoppers Crossing Spotswood Port Melbourne Colts Spotswood St Albans Spotswood Williamstown Juniors St Bernards Spotswood Williamstown Juniors* Williamstown Juniors* St Bernards Spotswood Williamstown Juniors* Williamstown Juniors St Bernards Spotswood Williamstown Juniors Williamstown Juniors St Bernards Spotswood Holliamstown Juniors Spotswood Altona Juniors Spotswood Hoppers Crossing* Spotswood Hoppers Crossing Yarraville Boys St Albans Altona City Juniors* Flemington Juniors* Port Melbourne Colts North Sunshine North Sunshine Rockbank	2010 2011 2012 Under 1 2008 Under 1 1972 1973 1974 1975 1976 1977 1978 1979 1980 1981 1982 1983 1984 1985 1986 1987 1988 1989 1990 1991 1992 1993 1994 1995 1998 1999	X. Cassar L. Bentley K. Bharathi 2D J. Shell 1A G. Jenwick D. Nelson A. Yankos A. Newman S. Moss G. Lawrence A. Metha C. Haber J. Aziz M. Jones T. Ewer S. Bishop J. Bouchard R. Smith S. Gannon S. Morgan M. Christo L. McDonald M. Bettin N. Hill R. Houcher P. O'Keefe P. Carson C. Foreman T. Montebruno S. Meehan B. Montebruno D. Sablic L. Hadjigeorgiou	Hoppers Crossing Spotswood North Footscray Werribee Juniors Parkside Deer Park KYMCA* Port Melbourne Colts* Crossroads West Footscray St Albans Crossroads Albion Sunshine Juniors Deer Park St Albans Sunshine YCW Kingsville St Brendans Werribee Juniors Deer Park Albion Deer Park East Brunswick Hoppers Crossing Werribee Juniors St Albans Hoppers Crossing Hoppers Crossing Wolf Brown Juniors Williamstown Juniors Williamstown Juniors	2011 2012 Under 1: 1984 1985 1986 1987 1988 1990 2007 2009 Under 1: 1978 1980 1981 1982 1983 1984 1985 1986 Under 9: 1983 1984 1985 1986 Volume 1: 1982 1983 1984 1985 1986 Volume 1: 1988 1989 1989 1989 Volume 1: 1989 1989 1989 1989 1989 1989 1989 19	S. Kyriazis A. Karauria-Lunt C J. Zukanovic R. Blomeley D. Weston D. Marnell H. Theodorou J. Carroll B. Redfern B. Lester M. Shepperbottor C. Regan A. Markovic J. Bouchard M. Fitzpatrick R. Smith J. Thompson P. Guida P. Bessell S. Murphy B A. Cilmi B. Johnson C. Bubeck A. Mahon S. Gatt N. Geysing	Caroline Springs Newport Power Braybrook North Footscray St Brendans Yarraville Boys Spotswood Spotswood Braybrook North Footscray Mensington Albanvale Spotswood Sunshine YCW A.N.B.Y* Kingsville* Kingsville Parkside Parkside St Albans Albanvale Albanvale St Albans Hoppers Crossing North Sunshine Yarraville Boys Altona Juniors Altona Juniors



LIFE MEMBERS

1940	J. Douglas *	Seddon	1977	R. Jewell	Seddon	1994	H. McFerran	Umpires
1940	B. Jamieson *	Executive	1977	L. Tandy *	Spotswood	1995	D. Lockhart	Tribunal
1942	A.E. Shepard *	Executive	1978	D. Mills	Albion	1995	J. McLeod *	Deer Park
1952	H. Turner *	Executive	1978	N. O'Connor	Parkside	1996	M. Laffin	Sunshine YCW
1953	L. Bolger *	West Footscray	1978	G. Saville	Umpires	1996	V. Roach	Executive
1954	A.I. Dunne *	Executive	1979	R. Falla	West Footscray	1997	B. Stafford	Sunshine Heights
1955	L. Cheeseman *	Parkside	1979	V. Smithwick	Seddon	1998	B. Skinner	FDFL / Parkside
1956	C.K. Hodgeson *	Executive	1980	J. Borlase	North Footscray	1998	L. Murphy	Spotswood
1957	J. Gardiner *	Parkside	1980	A. Clough	Seddon	1999	D. Knight	Executive
1957	J. Morissey *	N/A	1981	P. Hollings	Executive	1999	D. Muir	Seddon / Yarraville
1958	H. Pascarl *	Parkside	1982	R. Hodges	Seddon	2000	T. O'Donnell	Umpires
1959	A. Robinson *	Executive	1983	J. Huntington	Executive	2000	B. Height	Tribunal
1964	L. Rowley *	Spotswood	1984	L. Murphy	Parkside	2001	H. Turner *	Executive
1965	C.V. Cooke	Parkside	1984	B. Priest	Braybrook	2001	V. McTaggart	Executive
1966	A.W. Abbey *	Executive	1985	G. Dyson	Executive	2001	B. Wilson	WRFL / Parkside
1967	J. Chigwedden *	Sunshine	1985	K. Brown	A.N.B.Y.	2005	T. McGarity	Umpires
1967	W. Tillotson *	Seddon	1986	A. Smith *	West Footscray	2005	F. Olds	Central Altona
1968	H. Kelly *	Executive	1986	R. Angwin *	Executive	2005	A. Williams	
1968	W. Williams *	West Footscray	1987	W. Pride	North Footscray	2006	A. Chandler	Albion / Trainers Assn.
1969	C. Cuthbertson *	West Footscray	1987	T. Grant	Executive			Coburg Districts
1969	M. McBean	Kingsville	1988	T. Angwin	Executive	2007	J. Booker	Umpires
1970	L. Maxwell *	Executive	1988	R. Madigan	Umpires	2007	J. Mizzi	Executive
1970	W. Couch *	Spotswood	1989	R. Swann	Executive	2008	I. Hamm	Executive
1971	J. Lloyd *	Executive	1990	E. Spence	North Footscray	2008	M. McDonald	Independent H.C.
1971	P. Cocks *	Parkside	1990	G. Watt	Executive	2009	B. Hardy	Glenorden
1974	J. Doherty *	St Albans	1991	J. McKay	Tribunal	2009	F. Smith	Braybrook
1975	H. Mason *	Umpires	1991	R. Donahue	Appeals Board	2010	A. Wright	Albion
1975	R. Dye	Executive	1992	J. Raynor	Executive	2010	D. Sayner	Tribunal
1976	I. McDonald	Umpires	1992	D. Carter	Executive	2011	D. Barnard	St Albans
1976	D. Moore *	Kingsville	1993	R. Beales	Appeals Board	2011	R. Evans	Tribunal

* deceased



PRESIDENTS & CEOs

YEAR	PRESIDENT	MANAGER / CEO	YEAR	PRESIDENT	MANAGER / CEO	YEAR	PRESIDENT	MANAGER / CEO
1931	H. Turner	A. Magennis	1959	B.J. Jamieson	A.I. Dunne	1987	R.T Angwin	L. Patching
1932	H. Turner	F. Reid / R. Hodgson	1960	G.W. Reynolds	L.J. Bills	1988	R.T Angwin	L. Patching
1933	H. Turner	A.E. Shepard	1961	G.W. Reynolds	G.W. Reynolds	1989	R.T Angwin	L. Patching
1934	H. Turner	A.E. Shepard	1962	G.W. Reynolds	L.J. Bills	1990	R.T Angwin	L. Patching
1935	H. Turner	A.E. Shepard	1963	A.W. Abbey	G. McDonald	1991	R.T Angwin	L. Patching
1936	H. Turner	A.E. Shepard	1964	A.W. Abbey	G. McDonald	1992	R. Swann (OAM)	L. Patching
1937	H. Turner	A.E. Shepard	1965	A.W. Abbey	G. McDonald	1993	R. Swann (OAM)	L. Patching
1938	H. Turner	A.E. Shepard	1966	A.W. Abbey	R.J. Dye	1994	R. Swann (OAM)	L. Patching
1939	H. Turner	A.E. Shepard	1967	L.R. Maxwell	R.J. Dye	1995	R. Swann (OAM)	L. Patching / R. Swann
1940	H. Turner	A.E. Shepard	1968	S. Dacre	R.J. Dye	1996	R. Swann (OAM)	R. Swann / R. Murphy
1941	H. Turner	A.E. Shepard	1969	L.R. Maxwell	R.J. Dye	1997	R. Swann (OAM)	R. Murphy
1942	H. Turner	A.E. Shepard	1970	L.R. Maxwell	D.G. Moore	1998	R. Swann (OAM)	R. Murphy
1943	H. Turner	A.E. Shepard	1971	L.R. Maxwell	R.J. Dye	1999	R. Swann (OAM)	M. Penaluna
1944	B.J. Jamieson	A.E. Shepard	1972	L.R. Maxwell	R.J. Dye	2000	R. Swann (OAM)	M. Penaluna
1945	B.J. Jamieson	A.E. Shepard	1973	L.R. Maxwell	R.J. Dye	2001	R. Swann (OAM)	M. Penaluna
1946	B.J. Jamieson	A.I. Dunne	1974	L.R. Maxwell	J.B. Huntington	2002	I. Hamm	M. Penaluna
1947	B.J. Jamieson	A.I. Dunne	1975	L.R. Maxwell	J.B. Huntington	2003	I. Hamm	M. Penaluna
1948	B.J. Jamieson	A.I. Dunne	1976	L.R. Maxwell	J.B. Huntington	2004	I. Hamm	D. Phillips
1949	B.J. Jamieson	A.I. Dunne	1977	P.I. Hollings	J.B. Huntington	2005	I. Hamm	D. Phillips
1950	B.J. Jamieson	A.I. Dunne	1978	P.I. Hollings	J.B. Huntington	2006	I. Hamm	D. Phillips
1951	B.J. Jamieson	A.I. Dunne	1979	P.I. Hollings	J.B. Huntington	2007	I. Hamm	J. Batty
1952	B.J. Jamieson	A.I. Dunne	1980	P.I. Hollings	J.B. Huntington	2008	D. Taylor	J. Batty
1953	B.J. Jamieson	A.I. Dunne	1981	R.T Angwin	J.B. Huntington	2009	D. Taylor	J. Batty
1954	B.J. Jamieson	A.I. Dunne	1982	R.T Angwin	J.B. Huntington	2010	B. Baarini	R. Tregear
1955	B.J. Jamieson	A.I. Dunne	1983	R.T Angwin	J.B. Huntington	2011	B. Baarini	R. Tregear
1956	B.J. Jamieson	A.I. Dunne	1984	R.T Angwin	J.B. Huntington	2012	B. Baarini	R. Tregear
1957	B.J. Jamieson	A.I. Dunne	1985	R.T Angwin	L. Patching			
1958	B.J. Jamieson	A.I. Dunne	1986	R.T Angwin	L. Patching			



ADMINISTRATION AWARDS

YEAR	NAME	CLUB	YEAR	NAME	CLUB	YEAR	NAME	CLUB
1964	M. McBean	Kingsville	1978	D. Sampson	KYMCA	1995	Mark Penaluna	Port Melbourne Colts
1965	M. Herrick	Seddon	1979	W. Pride	North Footscray	1996	J. Bunting	Spotswood
1966	S. Burgoyne	West Footscray	1980	W. Pride	North Footscray	1997	C. O'Donnell	Braybrook
	J. Doherty	St Albans		K. Schwartz	Spotswood	1998	J. Purches	Albanvale
1967	M. Herrick	Seddon	1981	W. Pride	North Footscray	1999	C. Wisdom	North Sunshine
1968	M. McBean	Kingsville	1982	T. Currie	Deer Park	2000	Michael Payne	Sunshine YCW
1969	N. O'Connor	Parkside	1983	W. Pride	North Footscray	2001	Lisa Caithness	Wyndhamvale Juniors
1970	R. Fella	West Footscray	1984	P. Mulgrew	St Brendans	2002	Arch Nimmo	Yarraville Juniors
	J. Arnell	Braybrook	1985	M. Laffi	n Sunshine YCW	2003	Peter Sandlant	Werribee Juniors
1971	D. Wragg	KYMCA	1986	D. Carter	Yarraville Boys	2004	Mick Overman	St Bernards
1972	D. Baker	Crossroads	1987	B. Curry	Spotswood	2005	Leanne Morgan	Altona
	B. Ward	Yarraville Boys	1988	A. Wright	Albion	2006	Steve Kennedy	Coburg Districts
1973	D. Moore	Kingsville	1989	R. Barr	Sunshine YCW	2007	Pam Snow	Port Melbourne Colts
1974	D. Mills	Albion	1990	M. McDonald	Port Melbourne Colts	2008	Raeleene Eldridg	e North Footscray
	B. Ward	Yarraville Boys	1991	A. Hales	Seddon	2009	Sharon Ager	North Sunshine
1975	B. Ward	Yarraville Boys	1992	M. Schwartz	Sunshine YCW	2010	Tony White	Caroline Springs
1976	D. Mills	Albion	1993	S. Cadman	Nth Melb & Kensington	2011	S. Tessari	Wyndhamvale
1977	C. McDougal	Crossroads	1994	P. Evans	Altona City Juniors	2012	V. Sposato	Sunshine Heights



AFL VICTORIA AWARDS

YEAR	NAME	CLUB	YEAR	NAME	CLUB	YEAR	NAME	CLUB
1982	John Huntington	FDFL	1992	Thelma Angwin	Executive	2001	Arthur Wright	Albion/Executive
1983	Doug Mills	Executive	1993	Vern Smithwick	Executive	2002	Herbert Turner	Executive
1984	Graham Saville	Umpires	1994	Michael Schwartz	FDFL	2003	Mark McDonald	Independent
1985	Les Knight	FDFL	1994	Des Barnard	St Albans			Hearing Committee
1986	Ron Angwin	Executive	1995	Jeff Bunting	Spotswood	2004	James Lee	Parkside
1987	Trevor Grant	FDFL	1996	Peter Bell	Williamstown Juniors	2005	Ray Ohara	Yarraville
1988	Gordon Watt	Executive	1997	lan Buckingham	Hoppers Crossing	2006	Steve Kennedy	Coburg Districts
1989	Rex Swann	(OAM) Executive	1998	Pam Evans	Executive	2009	Dale Sayner	Tribunal
1990	Alan Smith	Executive	1999	John McLeod	Deer Park			
1991	Vic Roach	Executive	2000	Patrick Hinds	Spotswood			





WESTERN REGION FOOTBALL LEAGUE

Season 2012

WRFL Executive Board

President Bill Baarini
Vice President John O`Callaghan
Treasurer Dominic Drenen
Directors Bruce Mildenhall

Janine Mizzi Terry McGarity Gina Smith Barry Lovell Michael Psaila

WRFL Juniors Board

ChairmanKeith BrownDeputy ChairmanPaul RobinsonMembersGraeme Clark

Colin Clohesy
Paul Madden
Janine Mizzi
Mark Van Schoten

WRFL Umpiring Department

Umpires' Manager Shane Carland
Jnr Administrator Rene Van Kuyk
Boundary Coach Richard Watt
Goal Coach Graeme Hodgart
Junior Field Coach Mark Mather
Fitness Coach Dean Portelli
Admin Assistant Marie Wilke

Independent Tribunal

Chairman Dale Sayner
Vice Chairman Jim Simmonds
Vice Chairman Adrian Noble
Secretary Brian Wilson
Tribunal Members Rod Evans

Paul Majda

Michael McNamara Darren Mayne Ben Sutherland

Independent Hearing Committee

Chairman Mark McDonald
Committee Arthur Wright

Nick Papadopoulos

WRFL Rules Review Sub-Committee

Chairman Michael Psaila

Members Terry Cooper

Mark McGoldrick Chris Murphy Terry O'Donnell Matthew Pratt Gina Smith Bas Tensen

Steve Tessari

WRFL Staff

Bob Tregear Chief Executive Officer

David Newton General Manager Football Operations

Tim Shellcot Football Op's & Club Development Officer

Lyn McLeod Customer Service & Events Coordinator

Cam Nation Media & Communications Officer

Kristy Vidovic Administration Officer

Andrew Muscat Football Administration Assistant

WRFL Key Consultants

Kim Peak Rob Peak & Assoc. (Accounting Services)
Peter Harley (Marketing / Sponsorship Consultant)
Kevin Hillier Howdy Partners (Broadcast Consultant)
Grant Plozza GP Business Services (Auditors)

WRFL Umpires' Association

President Henry McFerran Administrator Terry O'Donnell

WRFL Appeals Board

Chairman John Doherty

Graeme Bloom (Appointed Dec 2012)

Committee John Raciti
Carolyn Wood

WRFL Interleague Coaches

Under-12 Cam Atkins
Under-13 Lee Gilmore
Under-14 (Div 1) Tony Wright
Under-14 (Div 2) Colin Clohesy
Under-15 (Div 1) Gary Brennan
Under-15 (Div 2) Vinnie Turcinovich
Youth Girls Noel Cugley

